#### ARTICLE



# Three new Odonata species (*cf.* Cephalozygoptera and *cf.* Dysagrionidae) from the early Eocene Okanagan Highlands of British Columbia, Canada, and Washington, United States of America

S. Bruce Archibald<sup>1,2,3</sup><sup>(1)</sup> and Robert A. Cannings<sup>3</sup><sup>(1)</sup>

<sup>1</sup>Beaty Biodiversity Museum, University of British Columbia, Vancouver, British Columbia, V6T 1Z4, Canada, <sup>2</sup>Museum of Comparative Zoology, Cambridge, Massachusetts, 02138, United States of America, and <sup>3</sup>Royal British Columbia Museum, Victoria, British Columbia, V8W 9W2, Canada

Corresponding author: S. Bruce Archibald; Email: Bruce.Archibald@ubc.ca

(Received 14 May 2024; accepted 11 June 2024)

#### Abstract

Three new species of Ypresian (early Eocene) Odonata are described: *Paradysagrion sosbyae* gen. and sp. nov. from the Klondike Mountain Formation at Republic, Washington, United States of America, and *Dysagrionites allenbyensis* sp. nov. and Allenby gen. and sp. A from the Allenby Formation near Princeton, British Columbia, Canada. All three are assigned to the Dysagrionidae and Cephalozygoptera but only tentatively, as key diagnostic morphology is missing from their incomplete fossils. The definition of the collective genus *Dysagrionites* is broadened to include odonates tentatively assigned to the Dysagrioninae (Dysagrionidae) that are distinct as species but have unclear nominal genus affinity.

# Introduction

Our knowledge of the early Eocene (Ypresian) Odonata of the insect-rich Okanagan Highlands deposits of southern British Columbia, Canada, and north-central Washington State, United States of America, has expanded rapidly since they were first reported in 2019, most recently by the efforts of local collectors in the villages of Princeton, British Columbia (Allenby Formation) and Republic, Washington (Klondike Mountain Formation). These now include 32 species and 15 genera (one collective) in three suborders (Archibald and Cannings 2019, 2021a, 2022; Archibald *et al.* 2021). Here, we describe three more species based on recently discovered fossils, and we name two of them.

# Material and methods

We examined three fossil wings in Okanagan Highlands lacustrine shale, BBM-P000020A and B and BBM-P000021 from the Allenby Formation near Princeton, British Columbia, Canada, and SR 23-005-003A and B from the Klondike Mountain Formation at Republic, Washington, United States of America.

We follow the terminology for wing venation as used by Garrison *et al.* (2010). By "linear," we mean that a vein is not zigzagged.

ZooBank registration number: urn:lsid:zoobank.org:pub:4213AECC-6FD5-47F7-A38A-DFCFCAE11F65



<sup>©</sup> The Author(s), 2024. Published by Cambridge University Press on behalf of Entomological Society of Canada. This is an Open Access article, distributed under the terms of the Creative Commons Attribution licence (https://creativecommons.org/licenses/by/4.0/), which permits unrestricted re-use, distribution and reproduction, provided the original article is properly cited.

### 2 Archibald and Cannings

Figures were made with Adobe Photoshop (Adobe, San Jose, California, United States of America) from photographs taken in the laboratory of Parks Canada (Vancouver, British Columbia) with a digital camera mounted on a Zeiss microscope (Zeiss, Oberkochen, Germany). Drawings were made from these with Adobe Illustrator and are taken from both the part and counterpart, except for Allenby **gen.** and **sp. A**, for which a counterpart was not recovered.

Institutional abbreviations are: BBM – Beaty Biodiversity Museum, University of British Columbia, Vancouver; PDMA – Princeton and District Museum and Archives, Princeton, both in British Columbia, Canada; and SR – Stonerose Interpretive Center, Republic, Washington, United States of America. We use the Republic locality code B4131 of the Burke Museum of Natural History and Culture (Seattle, Washington), and the Stonerose Interpretive Center.

Character states of compared taxa are placed in square brackets.

#### Localities

The fossils examined are from the Vermilion Bluffs Member of the Allenby Formation near the village of Princeton, British Columbia (Read 2000), and exposure B4131 of the Tom Thumb Tuff Member of the Klondike Mountain Formation in the village of Republic, Washington. These are localities of the Okanagan Highlands series of early Eocene (Ypresian) lacustrine shale basins that are scattered across about 1400 km from northwestern British Columbia to north–central Washington. They bear rich fossil records of life in the montane forests surrounding the lakes in which they were preserved. The Okanagan Highland localities mentioned here were temperate uplands with estimated upper microthermal climates during the Early Eocene Climatic Optimum, the warmest sustained interval of the Cenozoic Era (Greenwood *et al.* 2005). Although such microthermal climates are today associated with cold winters, in the climatically equable Eocene, Okanagan Highland forests experienced mild winters with few or no frost days (see Archibald *et al.* 2011 for a summary).

Uranium–lead analyses indicate that both were deposited in the latter half of the Ypresian: the Vermilion Bluffs Member at  $51.85 \pm 0.85$  Ma from samples collected at the "Billy's Family Restaurant" exposure about 4 km northeast of the fossil site where BBM-P000020 and BBM-P000021 were found, and exposure B4131 of the Tom Thumb Tuff Member of the Klondike Mountain Formation in Republic, Washington, where SR 23-005-003 was found at  $51.18 \pm 0.09$  Ma (both Rubino *et al.* 2021).

# **Systematics**

Order Odonata cf. Suborder Cephalozygoptera cf. Family Dysagrionidae cf. Subfamily Dysagrioninae collective genus Dysagrionites Archibald and Cannings Figure 1

**Remarks.** Archibald and Cannings (Archibald *et al.* 2021) created the genus-level collective taxon *Dysagrionites* to function as a holding bin for fossil odonates referrable to the Dysagrioninae (Cephalozygoptera, Dysagrionidae) that can be clearly separated from species of that subfamily but whose nominal generic affinity is unclear by the preservation and completeness of their currently known specimens. Collective taxa are regulated by the International Commission on Zoological Nomenclature (International Trust for Zoological Nomenclature 1999, for example, articles 42.2.1 and 42.3.1).

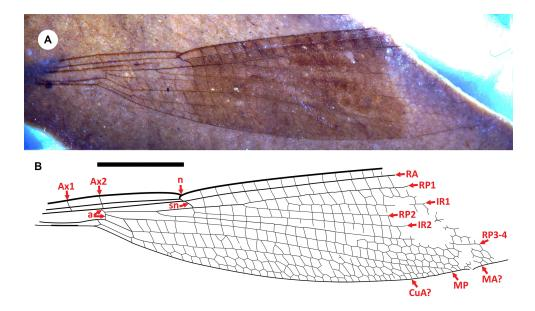


Figure 1. Dysagrionites allenbyensis **n. sp. A**, holotype BBM-P000020: **A**, photograph of the part (A-side); **B**, drawing from the part and counterpart. Both to scale; the scalebar is 5 mm.

Archibald *et al.* (2021) referred three species to the parataxon: *Dysagrionites delinei* Archibald and Cannings and *Dysagrionites* **sp. A** and *Dysagrionites* **sp. B**. They erred, however, in that the parataxon definition required that those species are established as members of the Dysagrioninae, and although this strongly appears to be the case, these fragmentary fossils lack enough of the character states that, in combination, firmly place them in the family and, therefore, in this subfamily. Simonsen *et al.* (2024) subsequently established a diagnosis of Dysagrionidae using wings alone; however, known specimens of Dysagrionites species still lack sufficient morphology for confirmation. We emend the collective taxon definition by adding "or tentatively so": This genus-level collective group name is proposed for any fossil species referable to the Dysagrioninae, or tentatively so, that can be clearly defined at the species level, separating them from other species of the subfamily, but whose orthotaxon generic affinity is unclear by the incomplete preservation of its currently known specimens. *Dysagrionites* then includes these three species and *D. allenbyensis*, described here.

If our assumption that *D. allenbyensis* is a dysagrionid is correct, it belongs to the Dysagrioninae, as the origin of its RP3-4 is about two-thirds the distance between the arculus and nodus and IR2 originates at the subnodus [Petrolestinae: RP3-4 originates more proximally, closer to, or at, the point midway between the arculus and subnodus, and IR2 originates close to, or on, RP3-4; subfamily diagnoses were summarised by Archibald *et al.* 2021].

Allenbya holmesae Archibald and Cannings is the only previously known non-anisopteran odonate from the Allenby Formation. It is also tentatively treated as a dysagrionid and cephalozygopteran but is distinct enough to be assigned to a nominal genus (Archibald and Cannings 2022). It is also a fragmentary wing, but in this case, the distal portion is preserved. It is distinct from *D. allenbyensis*; for example, IR1 is zigzagged, and the postnodal and postsubnodal crossveins are not aligned.

# Dysagrionites allenbyensis sp. nov.

ZooBank Registration number: urn:lsid:zoobank.org:act:E1F8815D-1BB4-4090-99EE-08A9273CEE79

Figure 1

**Type material.** Holotype BBM-P000020A and B (part and counterpart). A well-preserved wing with colouration, missing the apical portion. Found by Beverley Burlingame on 2 April 2024 and donated to the Beaty Biodiversity Museum, where it is housed.

**Diagnosis.** The wing of *Dysagrionites allenbyensis* is most like those of *Okanopteryx* Archibald and Cannings (three species as discussed below) and *Stenodiafanus* Archibald and Cannings (one species as discussed below). It is distinct from those of *Okanopteryx* by: CuA space expanded to three cells wide for much of its length from subquadrangle to terminus [*O. jeppesenorum* Archibald and Cannings maximum four; *O. fraseri* Archibald and Cannings usually two, sometimes a single row of three]; pigmented fascia wide, extending from nodus to at least 15 and probably 17 cells beyond it [*O. macabeensis* Archibald and Cannings nine (holotype) to 11]. It is distinct from *Stenodiafanus westersidei* Archibald and Cannings by dark fascia [*S. westersidei*: hyaline throughout] and CuA space width [*S. westersidei*: maximum two cells in equivalent region preserved].

**Description.** As above and the following: RP3–4 origin at two-thirds the distance from arculus to subnodus. Postnodal and postsubnodal crossveins almost all aligned. Apex of wing and pterostigma unknown by preservation. No oblique crossvein O. CuA progressively zigzagged in distal quarter; MA zigzagged in distal third (final portion not fully preserved); IR1 almost linear from its origin three cells from origin of RP-2; other main veins linear (but distal portions missing). CuA space expanded in the middle, three cells wide for most of its length. Ax1, Ax2 preserved, arculus aligned with Ax2; subnodus distinctly angled, normal obliquity. Membrane hyaline except for dark fascia mid-wing from nodus to the level of at least 15 postnodal crossveins and probably 17 in total. Geologic shear forces may at times somewhat distort fossils at this exposure, and so the apparent narrowness of the wing might be an artefact (Archibald and Cannings 2021b; Archibald *et al.* 2023a).

Etymology. The specific epithet is a toponym referring to the Allenby Formation.

**Range and age.** Vermilion Bluffs Member of the Allenby Formation about 4 km southwest of the village of Princeton, British Columbia. Ypresian (see above).

**Remarks.** *Dysagrionites allenbyensis* is immediately notable for its broad, dark fascia mid-wing. Within the Dysagrionidae, such colouration is found only in species of *Okanopteryx* (Archibald *et al.* 2021). The genus is known by three species from Okanagan Highlands localities: *O. macabeensis* (type species) and *O. fraseri* from the McAbee locality near Cache Creek, British Columbia, and *O. jeppesenorum* from Republic, Washington (Archibald *et al.* 2021). *Okanagrion hobani* Archibald and Cannings (Dysagrionidae) is also known from both Republic and McAbee but has not been found in the Allenby Formation.

The preserved veins of BBM-P000020 agree with those that, in combination, are partly diagnostic of *Okanopteryx*: no accessory antenodal crossveins; the subnodus is distinctly angled, with normal obliquity; the origin of IR2 is rather evenly spaced between RP1–2 and RP3–4; MA is linear to mid-wing, then becomes increasingly zigzagged; MA and MP are close at margin; CuA is increasingly zigzagged from about mid-wing; the postnodal and postsubnodal crossveins are almost all aligned; and there is no intercalary vein in the CuA–A space. However, other character states necessary to assign a wing to the genus in combination with the above cannot be evaluated on this incomplete fossil: the shape and size of the pterostigma; presence of an oblique brace vein; number of cells wide in the costal space distad the pterostigma; and a distinct convergence of RA, RP1, IR1, RP2 at apex. *Dysagrionites allenbyensis* does not greatly differ from *O. macabeensis* in particular and could be a regional variant of that species, close in distance (*ca.* 150 km) and time (age estimates overlap: McAbee:  $52.10 \pm 0.26$  Ma, Vermillion Bluffs:  $51.85 \pm 0.85$  Ma; both Rubino *et al.* 2021).

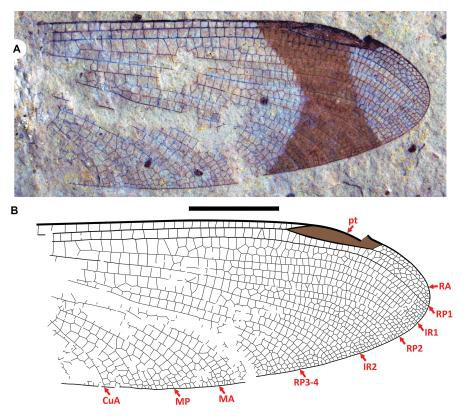


Figure 2. Paradysagrion sosbyae gen. and sp. nov. holotype SR 23-005-003: A, photograph of the part (A-side); B, drawing from the part and counterpart. Both to scale; the scalebar is 5 mm.

These preserved character states are also found in *Stenodiafanus* (see diagnosis in Archibald *et al.* 2021). The broad, dark fascia of BBM-P000020 might easily be present convergently in a species of that genus, and the width of the CuA space could vary among its species as it does among those of *Okanopteryx*. *Stenodiafanus westersidei* is known only from the Klondike Mountain Formation, about 150 km distant and close in time (estimated ages overlap: Klondike Mountain B4131 at  $51.18 \pm 0.09$  Ma and Vermillion Bluffs as above; both Rubino *et al.* 2021). McAbee, the Allenby Formation, and the Klondike Mountain Formation had similar climates and forests (Greenwood *et al.* 2005; Archibald *et al.* 2011).

### Subfamily incertae sedis

#### Genus Paradysagrion gen. nov.

ZooBank Registration number: rn:lsid:zoobank.org:act:9540B488-96D6-4697-BCCE-82C7BAE16E10

#### Figure 2

**Diagnosis.** Preserved wing portion most similar to that of *Dysagrion* Scudder by: pterostigma about 6.3 times longer than wide [*Dysagrion* species: 4.0–7.5]; many intercalated linear (or nearly so) supplementary sectors between main veins from RP1 to probably CuA (see below; *cf.* figures of Archibald *et al.* 2021, cited below); IR1 linear from origin as in *Dysagrion fredericii* Scudder (see Archibald *et al.* 2021, fig. 6), slightly zigzagged in *Dysagrion pruettae* Archibald and Cannings (see Archibald *et al.* 2021, figs. 17–18) and *Dysagrion lakesii* Scudder (see Archibald *et al.* 2021, figs. 5), fully zigzagged in *Dysagrion packardii* Scudder (see Archibald *et al.* 2021, fig. 4).

#### 6 Archibald and Cannings

It differs from wings of *Dysagrion* by: (1) RA, RP1, IR1 subparallel to apex, apex between terminus of RA, RP1 [*Dysagrion*: converging at apex, RA at or near apex]; (2) CuA (presumed, see below) linear to termination [*Dysagrion*: heavily zigzagged]; (3) no brace vein [present in *D. pruettae*; region poorly or not preserved in other species]; (4) RA–RP1 space between pterostigma and apex three cells wide in most of distal half, seven at margin [*Dysagrion*: one]; (5) C–RA space distal to pterostigma two cells wide [*Dysagrion*: one]; (6) RP1, IR1, and RP2 spaces, each with two linear supplementary sectors, terminate with similar widths [*Dysagrion*: without supplementary sectors, and RP1, IR1 terminate very close, IR1, RP2 not]; and (7) subnodus distinctly angled with normal obliquity [*Dysagrion*: reverse obliquity].

Description. As for its only species, below.

**Etymology.** The genus name is formed from the Greek *-para*, "alongside," and *Dysagrion*, referring to similarities of its wings to those of that genus. Gender, neuter.

**Remarks.** *Dysagrion (cf.* Archibald *et al.* 2021, figs. 4–6, 16–18) is also known from exposure B4131 of the Klondike Mountain Formation. Its most similar species, *D. fredericii*, is from the Green River Formation of Wyoming, also in the latter portion of the Ypresian.

#### Paradysagrion sosbyae sp. nov.

ZooBank Registration number: urn:lsid:zoobank.org:act:AC2D2DFA-47B2-46C6-8EE3-B564791E4C72

Figure 2

**Type material.** Holotype SR 23-005-003A and B (part and counterpart) by monotypy. The well-preserved distal half of a wing found by Emmalin Sosby, 28 May 2023, at exposure B4131 of the Tom Thumb Tuff Member of the Klondike Mountain Formation in the village of Republic, Washington. Housed in the Stonerose Interpretive Center collections, Republic, Washington.

Diagnosis. See genus diagnosis.

**Description.** Holotype wing. As in genus diagnosis and: dark, hourglass-shaped fascia in pterostigma region; postnodal, postsubnodal crossveins not aligned. C-RA space apical to pterostigma close to half the width of adjacent RA-RP1 space.

**Etymology.** The specific epithet is derived from the surname of Emmalin Sosby, who found and donated the fossil, in recognition of her contribution. Gender, feminine.

### Allenby Odonata gen. and sp. A

Figure 3

**Material.** BBM-P000021, original PDMA collection number PMF.2023.001.0031. No counterpart. Distal portions of two wings with poorly preserved fragments of apical-most regions. Found by Beverley Burlingame on 4 August 2023 and donated to the Princeton and District Museum and Archives, then to the Beaty Biodiversity Museum, where it is now housed.

**Description.** Distal portion of the wing, as in remarks (below), and the following. Preserved portion hyaline. Pterostigma about four times longer than wide; no brace vein; most cells in much of anterior region about twice (or more) as high as wide; many linear (or nearly so) supplementary sectors between main veins obscuring identities of partially preserved main veins posterior to RP3–4.

**Range and age.** Vermilion Bluffs Member of the Allenby Formation about 4 km southwest of the village of Princeton, British Columbia. Ypresian (see above).

**Remarks.** The wings of BBM-P000021 are more generalised and difficult to assign to a genus and species than are those of other Allenby Formation non-anisopteran odonates. Some of its morphology, however, is informative: its pterostigma is the general size and shape found in many Okanagan Highlands Dysagrionidae; its postnodal and postsubnodal crossveins are not aligned; its C–RA space distad the pterostigma is more than one cell wide and most likely not more than two; it lacks a brace vein; it has a distinctly angled subnodus of normal obliquity; it has numerous linear supplementary sectors; IR2, RP3–4, and likely at least some other incompletely preserved

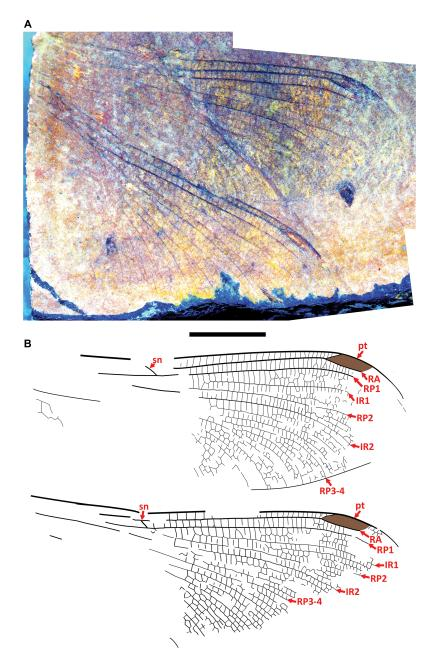


Figure 3. Allenby Odonata gen. and sp. A, BBM-P000021: A, photograph; B, drawing. Both to scale; the scalebar is 5 mm.

main veins are rather strongly curved distally; and there are narrow cells in the posterior region of the wings, many twice as high as wide.

Although all preserved distal portions of the BBM-P000021 wings agree with those of the Dysagrionidae, the character states that might diagnose the species as a member of that family are found in the basal half of their wings, and some Zygoptera also have similar venation, particularly in the distal part of their wings (Archibald *et al.* 2023b; Simonsen *et al.* 2024). Therefore, we tentatively associate BBM-P000021 with similar odonates that are also known from the Ypresian, especially regionally, pending more complete future specimens.

#### 8 Archibald and Cannings

By the above, BBM-P000021 is similar to the wings of *Okanagrion threadgillae* Archibald and Cannings (Dysagrionidae) (see Archibald *et al.* 2021, fig. 20) from Klondike Mountain locality A0307, about 670 m from B4131; *Primorilestes madseni* Rust *et al.* (Dysagrionidae), from the early Ypresian Fur Formation of Denmark (Rust *et al.* 2008, fig. 2); and *Tynskysagrion brookeae* Bechly *et al.* (Green River Formation, Wyoming, United States of America, placed by Bechly *et al.* 2020 in Eodysagrioninae, which they treated as a subfamily of Dysagrionidae but was later excluded from that subfamily by Simonsen *et al.* 2024). We, therefore, treat BBM-P000021 as Allenby **gen.** and **sp. A**, also tentatively in the Dysagrionidae and Cephalozygoptera.

Acknowledgements. We thank Emmalin Sosby, who found SR 23-005-003 and donated it to the Stonerose Interpretive Center, and Travis Wellman (Stonerose managing director) for loaning it to us; Beverley Burlingame, who found and donated BBM-P000020 to the Beaty Biodiversity Museum and BBM-P000021 to the Princeton and District Museum and Archives, Kathy Simpkins (PDMA curator of fossils) and Todd Davidson (PDMA director) for its donation to the Beaty Biodiversity Museum and for their long-term generous help; and Marlow Pellatt (Parks Canada, Vancouver) for use of the digital camera/microscope in his laboratory. S.B.A. thanks Rolf Mathewes (Simon Fraser University, Burnaby, British Columbia) for support.

# References

- Archibald, S.B. and Cannings, R.A. 2019. Fossil dragonflies (Odonata: Anisoptera) from the early Eocene Okanagan Highlands, western North America. The Canadian Entomologist, 151: 783–816. https://doi.org/10.4039/tce.2019.61.
- Archibald, S.B. and Cannings, R.A. 2021a. A new genus and species of Euphaeidae (Odonata, Zygoptera) from the early Eocene Okanagan Highlands locality at Republic, Washington, U.S.A. Zootaxa, **4966**: 392–400. https://doi.org/10.11646/zootaxa.4966.3.11.
- Archibald, S.B. and Cannings, R.A. 2021b. The head of Cephalozygoptera (Odonata). Zootaxa, **5047**: 97–100. https://doi.org/10.11646/zootaxa.5047.1.10.
- Archibald, S.B. and Cannings, R.A. 2022. The first Odonata from the early Eocene Allenby Formation of the Okanagan Highlands, British Columbia, Canada (Anisoptera, Aeshnidae and *cf.* Cephalozygoptera, Dysagrionidae). The Canadian Entomologist, **154**: e29. https://doi.org/10. 4039/tce.2022.16.
- Archibald, S.B., Cannings, R.A., Erickson, R.J., Bybee, S.M., and Mathewes, R.W. 2021. The Cephalozygoptera, a new, extinct suborder of Odonata with new taxa from the early Eocene Okanagan Highlands, western North America. Zootaxa, **4934**: 1–133.
- Archibald, S.B., Greenwood, D.R., Smith, R.Y., Mathewes, R.W., and Basinger, J.F. 2011. Great Canadian Lagerstätten 1. Early Eocene Lagerstätten of the Okanagan Highlands (British Columbia and Washington State). Geoscience Canada, **38**: 155–164.
- Archibald, S.B., Mathewes, R.W., and Aase, A. 2023a. Eocene giant ants, Arctic intercontinental dispersal, and hyperthermals revisited: discovery of fossil *Titanomyrma* (Hymenoptera: Formicidae: Formiciinae) in the cool uplands of British Columbia, Canada. The Canadian Entomologist, **155**: e6. https://doi.org/10.4039/tce.2022.49.
- Archibald, S.B., Ware, J.L., Rasmussen, J.A., Sylvestersen, R.L., Olsen, K., and Simonsen, T.J. 2023b. The damselfly genus *Furagrion* Petrulevičius *et al.* (Odonata, Zygoptera) from the early Eocene Fur Formation of Denmark and the dysagrionid grade. Zootaxa, **5278**: 289–317. https://doi.org/10.11646/zootaxa.5278.2.4.
- Bechly, G., Garrouste, R., Aase, A., Karr, J.A., Grande, L., and Nel, A. 2020. The damselfly palaeofauna from the Eocene of Wyoming and Colorado, USA (Insecta, Odonata, Zygoptera). Papers in Palaeontology, 7: 1–30. https://doi.org/10.1002/spp2.1346.

- Garrison, R.W., von Ellenrieder, N., and Louton, J.A. 2010. Damselfly Genera of the New World: An Illustrated and Annotated Key to the Zygoptera. Johns Hopkins University Press, Baltimore, Maryland, United States of America.
- Greenwood, D.R., Archibald, S.B., Mathewes, R.W., and Moss, P.T. 2005. Fossil biotas from the Okanagan Highlands, southern British Columbia and northern Washington State: climates and ecosystems across an Eocene landscape. Canadian Journal of Earth Sciences, **42**: 167–185. https://doi.org/10.1139/e04-100.
- International Commission on Zoological Nomenclature. 1999. The International Code of Zoological Nomenclature. Fourth edition. International Trust for Zoological Nomenclature, Natural History Museum, London, United Kingdom.
- Read, P. 2000. Geology and Industrial Minerals of the Tertiary Basins, South–Central British Columbia. GeoFile 2000-3. British Columbia Ministry of Energy and Mines, Victoria, British Columbia, Canada. 102 pp.
- Rubino, E., Leier, A., Cassel, E.J., Archibald S.B., Foster-Baril, Z., and Barbeau Jr., D.L. 2021. Detrital zircon U–Pb ages and Hf-isotopes from Eocene intermontane basin deposits of the southern Canadian Cordillera. Sedimentary Geology, **422**: 105969. https://doi.org/10.1016/j. sedgeo.2021.105969.
- Rust, J., Petrulevičius, J.F., and Nel, A. 2008. The first damselflies from the lowermost Eocene of Denmark, with a description of a new subfamily (Odonata, Zygoptera, Dysagrionidae). Palaeontology, 51: 709–713. https://doi.org/10.1111/j.1475-4983.2008.00780.x.
- Simonsen, T.J., Archibald, S.B., Rasmussen, J.A., Sylvestersen, R.L., Olsen, K.O., and Ware, J.L. 2024. Stolleagrion foghnielseni (Odonata, Cephalozygoptera, Dysagrionidae) gen. et sp. nov.: a new odonatan from the PETM recovery phase of the earliest Ypresian Fur Formation, Denmark. Zootaxa, 5415: 493–498. https://doi.org/10.11646/zootaxa.5415.3.9.

**Cite this article:** Archibald, S.B. and Cannings, R.A. 2024. Three new Odonata species (*cf.* Cephalozygoptera and *cf.* Dysagrionidae) from the early Eocene Okanagan Highlands of British Columbia, Canada, and Washington, United States of America. The Canadian Entomologist. https://doi.org/10.4039/tce.2024.25.