cambridge.org/psm

Original Article

*Contributed equally to this work.

The manuscript was not previously published and is not under concurrent consideration for publication elsewhere.

Cite this article: Alzueta E *et al* (2023). Risk for depression tripled during the COVID-19 pandemic in emerging adults followed for the last 8 years. *Psychological Medicine* **53**, 2156–2163. https://doi.org/10.1017/S0033291721004062

Received: 17 June 2021 Revised: 24 August 2021 Accepted: 16 September 2021 First published online: 2 November 2021

Key words:

Alcohol; COVID-19 pandemic; depression; emerging adults; longitudinal; sleep

Author for correspondence:

Fiona C. Baker, E-mail: fiona.baker@sri.com

Risk for depression tripled during the COVID-19 pandemic in emerging adults followed for the last 8 years

Elisabet Alzueta^{1,*} , Simon Podhajsky^{1,*}, Qingyu Zhao^{2,*}, Susan F. Tapert³, Wesley K. Thompson⁴, Massimiliano de Zambotti¹, Dilara Yuksel¹, Orsolya Kiss¹, Rena Wang¹, Laila Volpe¹, Devin Prouty¹, Ian M. Colrain¹, Duncan B. Clark⁵, David B. Goldston⁶, Kate B. Nooner⁷, Michael D. De Bellis⁶, Sandra A. Brown⁸, Bonnie J. Nagel⁹, Adolf Pfefferbaum^{1,2}, Edith V. Sullivan², Fiona C. Baker^{1,10} and Kilian M. Pohl^{1,2}

¹Center for Health Sciences, SRI International, Menlo Park, CA, USA; ²Department of Psychiatry and Behavioral Sciences, Stanford University, Stanford, CA, USA; ³Department of Psychiatry, University of California, San Diego, CA, USA; ⁴Division of Biostatistics and Department of Radiology, Population Neuroscience and Genetics Lab, University of California, San Diego, CA, USA; ⁵Department of Psychiatry, University of Pittsburgh, Pittsburgh, PA, USA; ⁶Department of Psychiatry & Behavioral Sciences, Duke University School of Medicine, Durham, NC, USA; ⁷Psychology Department, University of North Carolina Wilmington, Wilmington, NC, USA; ⁸Departments of Psychology and Psychiatry, University of California, San Diego, CA, USA; ⁹School of Medicine, Oregon Health & Sciences University, Portland, OR, USA and ¹⁰Brain Function Research Group, School of Physiology, University of the Witwatersrand, Johannesburg, South Africa

Abstract

Background. The coronavirus disease 2019 (COVID-19) pandemic has significantly increased depression rates, particularly in emerging adults. The aim of this study was to examine longitudinal changes in depression risk before and during COVID-19 in a cohort of emerging adults in the U.S. and to determine whether prior drinking or sleep habits could predict the severity of depressive symptoms during the pandemic.

Methods. Participants were 525 emerging adults from the National Consortium on Alcohol and NeuroDevelopment in Adolescence (NCANDA), a five-site community sample including moderate-to-heavy drinkers. Poisson mixed-effect models evaluated changes in the Center for Epidemiological Studies Depression Scale (CES-D-10) from before to during COVID-19, also testing for sex and age interactions. Additional analyses examined whether alcohol use frequency or sleep duration measured in the last pre-COVID assessment predicted pandemic-related increase in depressive symptoms.

Results. The prevalence of risk for clinical depression tripled due to a substantial and sustained increase in depressive symptoms during COVID-19 relative to pre-COVID years. Effects were strongest for younger women. Frequent alcohol use and short sleep duration during the closest pre-COVID visit predicted a greater increase in COVID-19 depressive symptoms.

Conclusions. The sharp increase in depression risk among emerging adults heralds a public health crisis with alarming implications for their social and emotional functioning as this generation matures. In addition to the heightened risk for younger women, the role of alcohol use and sleep behavior should be tracked through preventive care aiming to mitigate this looming mental health crisis.

Introduction

The coronavirus disease 2019 (COVID-19) pandemic has led to unprecedented restrictions throughout the U.S. to mitigate disease spread, that has resulted in a profound economic and social crisis affecting the public's mental health. In this context, those who are transitioning to adulthood may be particularly affected as pandemic-specific barriers to seeking career-related aspirations and sampling adult-related life experiences could trigger frustration and feelings of helplessness as they face an uncertain future, which ultimately may have a corrosive effect on their emotional wellbeing. Early in the pandemic, mostly cross-sectional studies point to a dramatic increase in mental health problems during COVID-19 in the general population (Alzueta et al., 2021), with the risk for depression being higher for younger ages (Varma, Junge, Meaklim, & Jackson, 2020) and young women (Mazza et al., 2020). There is, however, a dearth of longitudinal studies that track changes in depressive symptoms of emerging adults before and during COVID to identify pre-existing modifiable risk factors.

© The Author(s), 2021. Published by Cambridge University Press





A known modifiable risk factor for depression is sleep disturbance, with reduced quantity of sleep increasing the risk for major depression three-fold in youth (Roberts & Duong, 2014). Sleep disturbances more often precede depression than the reverse, supporting sleep as a modifiable target to reduce risk (Blake, Trinder, & Allen, 2018). Further, shorter sleep duration is associated with a 55% increased risk of mood dysregulation (Short, Booth, Omar, Ostlundh, & Arora, 2020). Cross-sectional data have shown sleep health has worsened during the COVID-19 pandemic in the general population, especially in young women, and was associated with higher levels of depression (Yuksel et al., 2021). Heavy alcohol use is also closely linked with depression, with shared risk factors and the potential for alcohol to be used to relieve negative feelings but also for alcohol problems to predispose people to depression (Marmorstein, 2009) and disturbed sleep (Koob & Colrain, 2020). Emerging evidence points to associations between alcohol use and depressive symptoms in adults during the pandemic (Neill et al., 2020); however, longitudinal studies have yet to examine whether pre-existing sleep problems or alcohol use increase the risk for depression during the pandemic, particularly in emerging adults, who are at increased vulnerability to both mood and alcohol use disorders (Galaif, Sussman, Newcomb, & Locke, 2007).

The present study leveraged the National Consortium on Alcohol and NeuroDevelopment in Adolescence (NCANDA) study of 525 adolescents and young adults who now are in the age range of emerging adults (age range: 17–29 years when the pandemic started), and who have been followed for up to 7 years across adolescence, before the pandemic, and at two-time points during the pandemic. The NCANDA sample is large, demographically diverse, and well-characterized (Brown et al., 2015). The sample includes no/low to moderate-to-heavy drinkers and provides assessments of sleep and alcohol use behavior. The current study examined whether the presence of self-reported depressive symptomatology changes from before to during the COVID-19 pandemic, and whether modifiable behaviors, such as sleep and alcohol use, could predict the extent of change in depressive symptoms.

Method

Participants and procedures

Measures were the annually administered questionnaires for self-reported depressive symptoms, sleep habits, and alcohol use of the NCANDA cohort, which comprises 831 participants (ages 12-21 years at baseline) recruited between 2013 and 2014 across five U.S. collection sites: University of California San Diego (UCSD), Duke University, Oregon Health & Science University (OHSU), University of Pittsburgh, and SRI International. Efforts were made in each location to collect a community sample reflective of the local racial/ethnic distribution of their area with equal sex proportions across the age range. Participants were recruited through public notices, targeted catchment-area calling, and announcements distributed to student populations at local schools and colleges. Detailed information about recruitment, demographics and procedures for the NCANDA study can be found in (Brown et al., 2015). The majority of the sample (83%) had a history of limited or no alcohol use at baseline and a smaller portion (17%) exceeded drinking thresholds [Table 1 in (Brown et al., 2015)]. Adolescents endorsing risk factors for alcohol use (e.g. early alcohol

Table 1. Demographics of 525 participants from the NCANDA cohort included in the analysis

the anatysis						
Age (years) at COVID Survey 1 (June 2020), M, s.o.; Min, Max	22.6	2.55 28.6				
Sex, N						
Female	287					
Male	238					
Family socioeconomical status (SES) ^a at baseline, <i>M</i> , s.o.	16.9	2.49				
Race, <i>N</i> , %						
Asian	41	7.8				
African-American/Black	48	9.1				
Caucasian/White	388	73.9				
Other	48	9.1				
Hispanic, N, %	59	11.2				
Site, %						
UC San Diego	25.9					
SRI International	23.2					
Duke University Medical Center	15.8					
University of Pittsburgh	16.4					
Oregon Health & Sciences University (OHSU)	18.7					
Number of pre-COVID annual visits, <i>M</i> , s.p.	5.40	1.31				
Age (years) at last pre-COVID visit, <i>M</i> , s.b.	21.2	2.4				
Days of drinking within past year at last pre-COVID visit, Med, IQR	25	55				
Date of last Pre-COVID visit, Med	June 11 th , 2019					
Sleep duration (hours) at last pre-COVID visit, M, s.o.						
School/work days (weekday)	8.2	1.21				
Free days (weekend)	8.96	1.24				
	-					

 $\emph{IQR},$ Interquartile range; M, mean; s.p., standard deviation; Med, median (for non-Gaussian distributions).

experience, family history of alcohol/other drug problems) were strategically oversampled. All sites administered the same protocol in which participants had baseline and annual follow-up visits. Follow-up visits for the NCANDA sample, therefore, were distributed across each calendar year. Informed consent was provided by adult participants and by parent/legal guardians for minor participants, who also gave written assent. The Institutional Review Boards of each site approved the study. For the current analysis, any data collected before March 1, 2020 were considered for pre-COVID assessments. This cutoff date was chosen because shelter-in-place orders began to be issued across the U.S. in March 2020.

Two online surveys were distributed to participants in 2020 to determine the effects of the COVID-19 pandemic (23 June–10 July: COVID Survey 1; 7–24 December: COVID Survey 2). Data here are taken from 525 emerging adults (ages 17.8–28.6 years at COVID Survey 1; 287 women and 238 men), who completed

^aHighest number of years of education of either parent.

2158 Elisabet Alzueta *et al.*

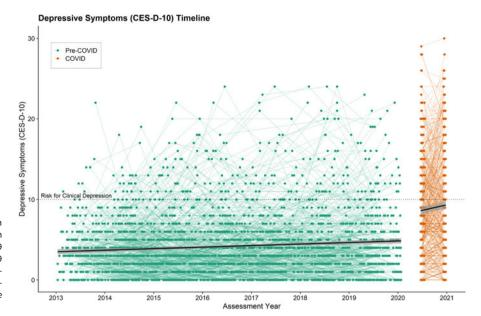


Fig. 1. Trajectories of depressive symptoms (scores on the Center for Epidemiological Studies Depression Scale, CES-D-10) over years leading up to the COVID-19 pandemic (2020) and at two points during COVID-19 (June and December 2020) for 525 emerging adults participating in NCANDA since 2013. CES-D-10 was, on average, 3.95 points higher during, compared to before, the COVID-19 pandemic.

at least one pre-COVID annual visit (median date of the last visit was 11 June 2019) and both COVID surveys. Participants included in this analysis were more likely to be female (Chi-square test, p = 0.01), less likely to be African American (Chi-squared test, p = 0.015), and tended to have lower, albeit not significantly, family socioeconomical status (t-test, p = 0.06) than those not included (n = 306). We used parental years of education as an indicator of family socioeconomical status, given that higher levels of education are often associated with better economic outcomes and more social resources (American Psychological Association, 2007; Daly, Duncan, McDonough, & Williams, 2002). Table 1 summarizes the demographic characteristics of the sample and the analysis is based on the public data release NCANDA_PUBLIC_7Y_COVID_REDCAP_V01 (Pohl et al., 2021).

Measures

Depressive symptoms: The CES-D-10 is a shortened, validated version of the 20-item CES-D (Radloff, 1991). It assesses depressive symptoms in the past week using 10 items, with responses ranging from 'rarely or none of the time' (score of 0) to 'all of the time' (score of 3). Total scores range from 0 to 30, with higher scores indicating the presence of more depressive symptomatology, and a score above 10 identifies individuals at risk for clinical depression (Andresen, Malmgren, Carter, & Patrick, 1994). The CES-D-10 has good psychometrical properties (Björgvinsson, Kertz, Bigda-Peyton, McCoy, & Aderka, 2013; Mohebbi et al., 2018). While it measures both state and trait depression (Spielberger, Ritterband, Reheiser, & Brunner, 2003), the CES-D assesses 'current' level of symptoms, having sensitivity to change; for example, test—retest changes have been found before and after a stressful life event (Smarr & Keefer, 2011).

Pre-COVID measures of alcohol use and sleep duration: At the last pre-COVID visit, NCANDA recorded self-reported alcohol use frequency in the past year, from the Customary Drinking and Drug-use Record (Brown et al., 1998). Specifically, the following question was asked: 'During the past year, how many days did you have a drink containing alcohol?' Alcohol use

frequency has high sensitivity and specificity in identifying problem drinking in adolescents as assessed with the Diagnostic and Statistical Manual, Fourth Edition for alcohol use disorder symptoms and alcohol dependence (Chung et al., 2012), and performs better than questions about quantity of alcohol consumed per occasion and heavy episodic drinking (Chung et al., 2012). Participants also completed a self-reported measure about sleep habits (Hasler et al., 2017), including sleep duration, calculated as the difference between bedtime and rise-time separately for school or work days (usually weekdays) and school/work free-days (e.g. weekends).

Data analysis

Identifying COVID-19 effect

The significance of the difference in the number of participants at risk of depression between the last pre-COVID visit and the first COVID survey was tested via McNemar's χ^2 Test (two-tailed p < 0.05). To explore whether pre-existing depression risk influenced COVID-19 depression levels, the change in CES-D-10 scores from the closest pre-COVID visit to COVID survey 1 was tested separately for the at-risk depression group (pre-COVID, CES-D-10 scores >10) and the low-risk group (pre-COVID, CES-D-10 scores \leq 10) using one-sample t tests. Lastly, the change of CES-D-10 between the multiple Pre-COVID visits and two COVID surveys and its interaction with age, and sex were quantified by a 'Trajectory Analysis' and an analysis focusing on the 'Change in Average CES-D-10', which are described next.

Trajectory Analysis: As the CES-D-10 scores approximately followed a Poisson distribution (Fig. 1), a Poisson mixed-effect model with a log link function (Dobson, 1990) tested the impact of the COVID-19 pandemic on the trajectory of CES-D-10 scores over the last 8 years. Participants were weighted by the inverse of the sampling probability from the whole cohort with respect to sex and race (Robins, Rotnitzky, & Zhao, 1994). Fixed-effect covariates of CES-D-10 were age (at each visit), sex, age-by-sex, site, family socioeconomical status, and race. The UCSD site was used as the reference for the site variable, and the Caucasian/white race

Table 2. Results of the Poisson mixed-effect model testing for the effect of the COVID pandemic and its interaction with age and sex (three-way interaction) in 525 NCANDA participants

	Coefficients $oldsymbol{eta}$	S.E.	Ζ	Pr(> <i>Z</i>)	
(Intercept)	1.258187	0.070663	17.806	<2 × 10 ⁻¹⁶	***
Age	0.025255	0.006097	4.142	3.44 × 10 ⁻⁵	***
Sex (male)	-0.107766	0.062736	-1.718	0.08584	
Age×Sex	0.041509	0.009053	4.585	4.54 × 10 ⁻⁶	***
COVID	0.682034	0.036652	18.608	<2 × 10 ⁻¹⁶	***
Survey 2	0.061258	0.020927	2.927	0.00342	**
Age×COVID	-0.016538	0.007344	-2.252	0.02433	*
Sex×COVID	-0.148774	0.053567	-2.777	0.00548	**
Age×Sex×COVID	-0.020368	0.011165	-1.824	0.06812	
Socioeconomic status	-0.021054	0.01286	-1.637	0.10159	
Race					
Asian	0.087562	0.116418	0.752	0.45197	
African-American	0.22593	0.114695	1.97	0.04886	*
Others	0.074585	0.106623	0.7	0.48423	
Site					
Duke	-0.1501	0.100117	-1.499	0.13381	
OHSU	0.219424	0.091696	2.393	0.01671	*
SRI International	0.129692	0.087695	1.479	0.13917	
UPMC	-0.064876	0.097444	-0.666	0.50555	

Note: $.=p \le 0.1; *=p \le 0.05; **=p \le 0.01; ***=p \le 0.001$. The model used a log link function to regress from age, sex, COVID Surveys and their interactions with covariates as site, socioeconomical status, and race. COVID Survey 2 was also included in the model to examine any change in CES-D-10 at COVID Survey 2 relative to COVID Survey 1. The fixed effect R^2 was 0.203.

was the reference for a race (Table 2). Each participant had a random effect of intercept. The effect of COVID-19 was tested in a stepwise manner (Efroymson, 1960). The base model (no COVID interaction) incorporated two binary fixed-effect variables related to COVID-19, the first (variable name: COVID) testing whether CES-D-10 scores of the two COVID surveys were significantly different from the trajectory of pre-COVID visits; the second (variable name: Survey 2) testing whether there was a significant additive effect from COVID survey 2 compared to survey 1. As such, pre-COVID visits were encoded as (0, 0), COVID survey 1 as (1, 0), and COVID survey 2 as (1, 1). Next, interaction terms of age-by-COVID and sex-by-COVID were added to the model (two-way interactions). A final model, with the three-way interaction between age, sex, and COVID was also included. Each fixed effect related to COVID was considered significant if two-tailed p < 0.05 for the corresponding coefficient. The relationship between covariates and COVID variables are illustrated in Supplement Fig. S1 (Westreich & Greenland, 2013).

Change in Average CES-D-10: The difference between the average CES-D-10 over the Pre-COVID visits and the average CES-D-10 over the two COVID surveys for each subject was computed. A general linear model (GLM) regressed from this change, age, sex, site, socioeconomical status, race, the time interval between the average age at the Pre-COVID visits and the average age at the COVID surveys. Effects of the covariates other than age and sex were regressed out from the CES-D-10 change measure. The 525 participants were then divided into four groups (younger females, younger males, older females, and older males) based on

sex and the median age at COVID Survey 1 (22.5 years). Each pairwise group comparison in the CES-D-10 change was examined by two-sample t tests with a significance level of two-tailed p < 0.05.

Alcohol and sleep in relation with depressive symptoms

To investigate how pre-COVID risk factors impact depressive symptoms during COVID-19, a GLM predicted change in CES-D-10 from the closest pre-COVID visit to COVID Survey 1 from alcohol use frequency (n = 421) and sleep duration (n = 471) measured in the closest pre-COVID visit. Covariates included age, sex, socioeconomical status, site, race, and the time interval between the last pre-COVID visit and COVID Survey 1. Correlations were considered significant if two-tailed p < 0.05. Lastly, this GLM was repeated by using alcohol and sleep variables measured in the visit in 2018 to predict the change of CES-D-10 from 2018 to 2019.

Results

Figure 1 shows the longitudinal trajectories of depressive symptom scores before March 2020 (i.e. pre-COVID) and during COVID-19 (June, December 2020). Supplementary Fig. S2 summarizes the distribution of the scores within half-year intervals. Significantly increasing ($\chi^2 = 88.41$, p < 0.0001) was the number of participants scoring above the clinical cut-off for depression risk (Andresen et al., 1994) from the last pre-COVID visit (11%) to the first COVID survey (33%) (Supplementary

2160 Elisabet Alzueta *et al.*

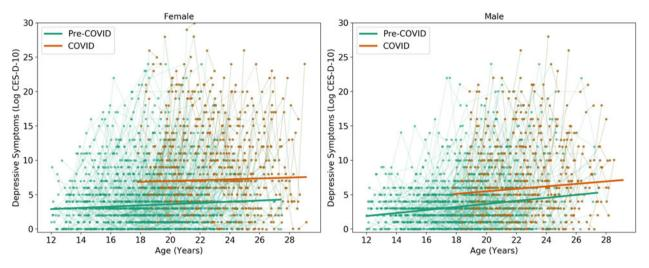


Fig. 2. Trajectories of depressive symptoms shown separately for female (left) and male (right) participants for pre-COVID and COVID assessments with respect to age. There was a trend-level sex-by-age-COVID interaction, with younger women having more depressive symptoms during the COVID-19 pandemic.

Fig. S3). Participants with pre-pandemic low risk for depression (CES-D-10 \leq 10, n = 465) reported a significant increase (t_{464} = 19.19, p < 0.0001) in depression scores during the pandemic (Supplementary Fig. S4). The pre-pandemic high-risk group (CES-D-10 >10, n = 60) continued to show high risk during the pandemic as the corresponding change was insignificant (t_{59} = 0.17, p = 0.87).

According to the base Poisson mixed-effect model, the CES-D-10 score of the two COVID surveys significantly increased $(Z_{COVID} = 22.547, p < 0.0001, Supplementary Table S1)$ compared with the trajectory of pre-COVID visits after adjusting for the covariates. The increase in CES-D-10 from Survey 1 to Survey 2 was also significant ($Z_{\text{survey-2}} = 2.391$, p = 0.017, Supplementary Table S1) but with a smaller effect size ($\beta_{\text{survey-2}} = 0.05$, Supplementary Table S1). Incorporating the two-way interactions in the model (Supplementary Table S2) showed that the COVID-related increase was dependent on age and sex, with a larger increase in younger ($Z_{\text{age}\times\text{COVID}} = -4.546$, p < 0.0001), female $(Z_{\text{sex} \times \text{COVID}} = -4.374, p < 0.0001)$ participants. Finally, adding the three-way interaction term (Table 2) indicated a trend-level larger increase in younger women ($Z_{age \times sex \times COVID} = -1.824$, p = 0.0681, Fig. 2). In addition to the trajectory analysis, an analysis on the average pre-COVID CES-D-10 scores and average COVID CES-D-10 scores confirmed that the increase in CES-D-10 scores during the pandemic was greater for younger women than older women or younger and older men (Supplementary Fig. S5).

As shown in Fig. 3, greater alcohol use frequency ($r_{419} = 0.17$, p = 0.003) and shorter sleep duration on free days ($r_{469} = -0.11$, p = 0.02) pre-COVID predicted a larger increase in CES-D-10 during COVID-19. Finally, these two factors measured in the visit in 2018 did not predict the change of CES-D-10 from 2018 to 2019.

Discussion

This longitudinal study leveraged a well-characterized cohort of emerging adults in the U.S. to identify changes in depressive symptoms during the COVID-19 pandemic relative to several years before the pandemic. Present findings provide novel longitudinal evidence for a dramatic increase in depressive symptoms and a tripling in the number of individuals at risk for clinical

depression during the pandemic, with younger women being particularly at risk. Critically, the level of depression reported in June 2020 was sustained in December 2020. Further discovery revealed with prospective assessment was the significant role of prepandemic drinking and sleep behavior in predicting elevated depressive symptomatology. Results point toward an urgent need for interventions to help emerging adults, particularly young women, cope with COVID-19-related stressors to prevent the development of a depressive disorder in this vulnerable age group.

The present results are consistent with early cross-sectional studies reporting that younger individuals are more vulnerable to the psychological impact of the COVID-19 pandemic (Alzueta et al., 2021; Moghanibashi-Mansourieh, 2020; Qiu et al., 2020; Stanton et al., 2020) (see Xiong et al., 2020 for a review). The heightened vulnerability to depression in emerging adults has been attributed to several factors, including use of less effective coping strategies comparing with older age groups (Yeung & Fung, 2007), and the complex conjuncture of financial or education uncertainty, workload responsibilities, and greater exposure to the media for emerging adults during the pandemic (Ahmed et al., 2020; Liu, Zhang, Wong, Hyun, & Hahm, 2020).

Similar to the present findings, albeit in mostly younger age groups, studies of adolescents in Australia (Magson et al., 2021) and the U.S. (Gotlib et al., 2020) presented longitudinal evidence for an increase in depressive symptoms during compared with before COVID-19, with girls being more vulnerable (Gotlib et al., 2020; Magson et al., 2021). Also, a longitudinal study of adolescents and young adults living in Long Island, New York, found that only female participants had increased depressive symptoms compared to pre-pandemic levels (Hawes, Szenczy, Klein, Hajcak, & Nelson, 2021).

It was well known before the pandemic, that depression is more prevalent in women than in men (Andrade et al., 2003; Baxter et al., 2014), with this sex difference emerging during midpuberty and persisting into adulthood (Hankin et al., 1998; Schraedley, Gotlib, & Hayward, 1999). Women are also more likely than men to develop depressive symptoms after stress or trauma exposure (Tolin & Foa, 2006). Reasons behind the vulnerability of women to depression are complex and involve an

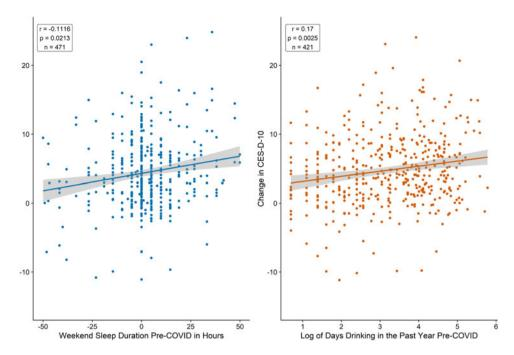


Fig. 3. Sleep duration (hours on free days, like weekends) (left) and alcohol use frequency (natural logarithm of days over the year, right) reported on the last visit before COVID-19 predicted a greater increase in depressive symptoms from the last pre-COVID visit to the first COVID visit. Covariates were regressed out from change in CES-D-10.

interplay of (neuro)biological factors and gender-specific personal and environmental (e.g. stress exposure) factors (Kuehner, 2017). The sex difference in increased depressive symptoms shown here suggests that the vulnerability of women to depression is further exacerbated in the pandemic. Using this unique longitudinal dataset, the current study was also able to show that individuals at high risk for depression before the pandemic, continued to show elevated levels during the pandemic, possibly reflecting a ceiling effect.

Beyond sex, this study found alcohol drinking before the pandemic to be a risk factor, with higher use frequency pre-COVID predicting a greater increase in depressive symptoms during the pandemic. This finding comports with pre-COVID studies (Boden & Fergusson, 2011; Marmorstein, 2009), including a meta-analysis of 17 adolescent studies (Cairns, Yap, Pilkington, & Jorm, 2014) reporting greater exposure to alcohol being linked to increased risk of depression. Critically, some evidence suggests the association between alcohol and depression is stronger in females than males, indicating a greater susceptibility of women to the negative effects of alcohol use on mental health (Jeong, Joo, Hahn, Kim, & Kim, 2019). Another risk factor identified by the current study was short sleep duration before the pandemic, which predicted a greater increase in depressive symptoms during the pandemic. These results support a growing body of work showing sleep is a modifiable target that protects against the development of depression (Blake et al., 2018; Cairns et al., 2014) and suggest that obtaining sufficient sleep might militate the deleterious effect of the pandemic on mental health. In contrast to our findings about pre-pandemic alcohol use frequency and shorter sleep predicting depression during the pandemic, alcohol use frequency and sleep duration in one pre-pandemic year (2018) did not predict depressive symptoms in the next prepandemic year (2019). Possibly, shorter sleep duration and heavier alcohol use are vulnerability factors for the effect of stressors,

such as the pandemic, on mood. Alternatively, their predictive effects may only be evident when there is a substantial change in depressive symptoms, such as occurred during the pandemic.

The relatively modest magnitude of pre-COVID-19 alcohol use and short sleep duration predicting increased depressive symptoms during COVID-19 suggests that principal contributors to excess depressive symptoms were likely COVID-19 pandemic-related stresses themselves. The elevated depressive symptom level during the pandemic was sustained and even showed an upward trend in December 2020. Other studies, mostly in Europe, showed that depressive symptoms were maintained or even decreased (Bendau et al., 2021; Fancourt, Steptoe, & Bu, 2021), yet suicidal ideation, especially among young adults, increased over time (O'Connor et al., 2020). These concerning data might be attributed to the presence of some risk factors (e.g. alcohol consumption) in combination with social isolation and loneliness in a time in which community services were severely restrained (Gunnell et al., 2020).

The strength of this study is its longitudinal nature, with a well-characterized cohort of young individuals followed across 8 years including 2020 - a period when the U.S. was profoundly disrupted by the COVID-19 pandemic. Another strength is that the NCANDA sample is geographically distributed across five different sites in the U.S. Considering that counties where participants lived, were under different restriction orders during the COVID-19 pandemic, the geographic diversity of the NCANDA sample contributes to the generalizability of the study findings. However, there are also some potential limitations to consider. NCANDA participants are predominantly Caucasian and of high socioeconomic status, which limits the generalizability of our findings. Also, the sample was originally designed to disentangle the relationship between alcohol use and neurodevelopmental changes, and therefore individuals at higher risk for alcohol use problems are overrepresented, which could affect

2162 Elisabet Alzueta *et al.*

generalizability. On the other hand, due to its design, alcohol use was well characterized in the sample throughout the study, enabling an examination of the relationship between pre-COVID alcohol use and depressive symptoms during the pandemic. This study investigated depressive symptoms during the pandemic; continued longitudinal assessment for formal psychiatric diagnosis is required to test whether the identified depressive symptoms result in a major depressive disorder.

Overall, findings from this study using longitudinal data over multiple pre-pandemic years show the pandemic has tripled the risk for depression in emerging adults. Critically, subthreshold depression at a younger age is a risk factor for mental health problems in later life (Fergusson, Horwood, Ridder, & Beautrais, 2005), such that the sustained corrosive effects of the pandemic might lead to the development of future psychiatric disorders in some individuals and have alarming implications for the social and emotional functioning of an entire generation. However, the prolonged effect of the COVID-19 pandemic on mental health in the U.S. remains to be determined, with possible variation related to regional differences in the pandemic's chronicity. Designing effective mental health promotion strategies is crucial to promote opportunities for help and early detection, especially for young women, and could consider sleep and alcohol use as modifiable targets for early psychosocial interventions that may prevent the exacerbation of depressive symptoms during and beyond this time of crisis.

Supplementary material. The supplementary material for this article can be found at https://doi.org/10.1017/S0033291721004062.

Acknowledgements. We thank everyone involved in this longitudinal project, especially all the participants for their contribution to science during these years.

Financial support. This study was supported by the National Consortium on Alcohol and Neurodevelopment in Adolescence (NCANDA) project by means of research grants from the National Institute on Alcohol Abuse and Alcoholism AA021697, AA021695, AA021692, AA021696, AA021681, AA021690, and AA021691, and a supplement to study COVID-19 effects (AA021696-07S1, FCB). The research was also supported by the Stanford HAI AWS Cloud Credit (PI: KMP). The content is solely the responsibility of the authors and does not necessarily represent the official views the National Institutes of Health.

Conflict of interest. The authors declared no conflict of interest related to the current work.

Ethical standards. The authors assert that all procedures contributing to this work comply with the ethical standards of the relevant national and institutional committees on human experimentation and with the Helsinki Declaration of 1975, as revised in 2008.

References

- Ahmed, M. Z., Ahmed, O., Aibao, Z., Hanbin, S., Siyu, L., & Ahmad, A. (2020). Epidemic of COVID-19 in China and associated psychological problems. Asian Journal of Psychiatry, 51, 102092. doi: 10.1016/j.ajp.2020.102092
- Alzueta, E., Perrin, P., Baker, F. C., Caffarra, S., Ramos-Usuga, D., Yuksel, D., & Arango-Lasprilla, J. C. (2021). How the COVID-19 pandemic has changed our lives: A study of psychological correlates across 59 countries. *Journal of Clinical Psychology*, 77(3), 556–570. doi: 10.1002/jclp.23082
- American Psychological Association, A. P. A. (2007). Task Force on Socioeconomic Status. Report of the APA Task Force on Socioeconomic Status. Retrieved from Washington, DC. https://www.apa.org/pi/ses/

Andrade, L., Caraveo-Anduaga, J. J., Berglund, P., Bijl, R. V., De Graaf, R.,
 Vollebergh, W., ... Wittchen, H. U. (2003). The epidemiology of major depressive episodes: Results from the International Consortium of Psychiatric Epidemiology (ICPE) Surveys. *International Journal of Methods in Psychiatric Research*, 12(1), 3–21. doi: 10.1002/mpr.138

- Andresen, E. M., Malmgren, J. A., Carter, W. B., & Patrick, D. L. (1994).
 Screening for depression in well older adults: Evaluation of a short form of the CES-D (Center for Epidemiologic Studies Depression Scale).
 American Journal of Preventative Medicine, 10(2), 77–84.
- Baxter, A. J., Scott, K. M., Ferrari, A. J., Norman, R. E., Vos, T., & Whiteford, H. A. (2014). Challenging the myth of an "epidemic" of common mental disorders: Trends in the global prevalence of anxiety and depression between 1990 and 2010. Depression and Anxiety, 31(6), 506–516. doi: 10.1002/da.22230
- Bendau, A., Kunas, S. L., Wyka, S., Petzold, M. B., Plag, J., Asselmann, E., & Ströhle, A. (2021). Longitudinal changes of anxiety and depressive symptoms during the COVID-19 pandemic in Germany: The role of pre-existing anxiety, depressive, and other mental disorders. *Journal of Anxiety Disorders*, 79, 102377. doi: 10.1016/j.janxdis.2021.102377
- Björgvinsson, T., Kertz, S. J., Bigda-Peyton, J. S., McCoy, K. L., & Aderka, I. M. (2013). Psychometric properties of the CES-D-10 in a psychiatric sample. Assessment, 20(4), 429–436. doi: 10.1177/1073191113481998
- Blake, M. J., Trinder, J. A., & Allen, N. B. (2018). Mechanisms underlying the association between insomnia, anxiety, and depression in adolescence: Implications for behavioral sleep interventions. Clinical Psychology Review, 63, 25–40. doi: 10.1016/j.cpr.2018.05.006
- Boden, J. M., & Fergusson, D. M. (2011). Alcohol and depression. *Addiction*, 106(5), 906–914. doi: 10.1111/j.1360-0443.2010.03351.x
- Brown, S. A., Brumback, T., Tomlinson, K., Cummins, K., Thompson, W. K., Nagel, B. J., ... Tapert, S. F. (2015). The national consortium on alcohol and NeuroDevelopment in adolescence (NCANDA): A multisite study of adolescent development and substance use. *Journal of Studies on Alcohol and Drugs*, 76(6), 895–908.
- Brown, S. A., Myers, M. G., Lippke, L., Tapert, S. F., Stewart, D. G., & Vik, P. W. (1998). Psychometric evaluation of the customary drinking and drug use record (CDDR): A measure of adolescent alcohol and drug involvement. *Journal of Studies on Alcohol*, 59(4), 427–438.
- Cairns, K. E., Yap, M. B., Pilkington, P. D., & Jorm, A. F. (2014). Risk and protective factors for depression that adolescents can modify: A systematic review and meta-analysis of longitudinal studies. *Journal of Affective Disorders*, 169, 61–75. doi: 10.1016/j.jad.2014.08.006
- Chung, T., Smith, G. T., Donovan, J. E., Windle, M., Faden, V. B., Chen, C. M., & Martin, C. S. (2012). Drinking frequency as a brief screen for adolescent alcohol problems. *Pediatrics*, 129(2), 205–212. doi: 10.1542/peds.2011-1828
- Daly, M. C., Duncan, G. J., McDonough, P., & Williams, D. R. (2002). Optimal indicators of socioeconomic status for health research. *American Journal of Public Health*, 92, 1151–1157.
- Dobson, A. J. (1990). An Introduction to generalized linear models. New York: Chapman & Hall.
- Efroymson, M. A. (1960). Multiple regression analysis. New York: Wiley.
- Fancourt, D., Steptoe, A., & Bu, F. (2021). Trajectories of anxiety and depressive symptoms during enforced isolation due to COVID-19 in England: A longitudinal observational study. *The Lancet. Psychiatry*, 8(2), 141–149. doi: 10.1016/s2215-0366(20)30482-x
- Fergusson, D. M., Horwood, L. J., Ridder, E. M., & Beautrais, A. L. (2005). Subthreshold depression in adolescence and mental health outcomes in adulthood. Archives of General Psychiatry, 62(1), 66–72. doi: 10.1001/ archpsyc.62.1.66
- Galaif, E. R., Sussman, S., Newcomb, M. D., & Locke, T. F. (2007). Suicidality, depression, and alcohol use among adolescents: A review of empirical findings. *International Journal of Adolescent Medicine and Health*, 19(1), 27–35. doi: 10.1515/ijamh.2007.19.1.27
- Gotlib, I. H., Borchers, L. R., Chahal, R., Gifuni, A. J., Teresi, G. I., & Ho, T. C. (2020). Early life stress predicts depressive symptoms in adolescents during the COVID-19 pandemic: The mediating role of perceived stress. *Frontiers in Psychology*, 11, 603748. doi: 10.3389/fpsyg.2020.603748

Gunnell, D., Appleby, L., Arensman, E., Hawton, K., John, A., Kapur, N., ... Pirkis, J. (2020). Suicide risk and prevention during the COVID-19 pandemic. The Lancet. Psychiatry, 7(6), 468–471. doi: 10.1016/s2215-0366(20)30171-1

- Hankin, B. L., Abramson, L. Y., Moffitt, T. E., Silva, P. A., McGee, R., & Angell, K. E. (1998). Development of depression from preadolescence to young adult-hood: Emerging gender differences in a 10-year longitudinal study. *Journal of Abnormal Psychology*, 107(1), 128–140. doi: 10.1037//0021-843x.107.1.128
- Hasler, B. P., Franzen, P. L., de Zambotti, M., Prouty, D., Brown, S. A., Tapert, S. F., ... Clark, D. B. (2017). Eveningness and later sleep timing are associated with greater risk for alcohol and marijuana use in adolescence: Initial findings from the national consortium on alcohol and neurodevelopment in adolescence study. Alcoholism, Clinical and Experimental Research, 41(6), 1154–1165. doi: 10.1111/acer.13401
- Hawes, M. T., Szenczy, A. K., Klein, D. N., Hajcak, G., & Nelson, B. D. (2021). Increases in depression and anxiety symptoms in adolescents and young adults during the COVID-19 pandemic. *Psychological Medicine*, 1–9. doi: 10.1017/s0033291720005358
- Jeong, J. E., Joo, S. H., Hahn, C., Kim, D. J., & Kim, T. S. (2019). Gender-specific association between alcohol consumption and stress perception, depressed mood, and suicidal ideation: The 2010–2015 KNHANES. Psychiatry Investigation, 16(5), 386–396. doi: 10.30773/pi.2019.02.28
- Koob, G. F., & Colrain, I. M. (2020). Alcohol use disorder and sleep disturbances: A feed-forward allostatic framework. *Neuropsychopharmacology*, 45(1), 141–165. doi: 10.1038/s41386-019-0446-0
- Kuehner, C. (2017). Why is depression more common among women than among men? The Lancet. Psychiatry, 4(2), 146–158. doi: 10.1016/ s2215-0366(16)30263-2
- Liu, C. H., Zhang, E., Wong, G. T. F., Hyun, S., & Hahm, H. C. (2020). Factors associated with depression, anxiety, and PTSD symptomatology during the COVID-19 pandemic: Clinical implications for U.S. Young adult mental health. *Psychiatry Research*, 290, 113172. doi: 10.1016/j.psychres.2020.113172
- Magson, N. R., Freeman, J. Y. A., Rapee, R. M., Richardson, C. E., Oar, E. L., & Fardouly, J. (2021). Risk and protective factors for prospective changes in adolescent mental health during the COVID-19 pandemic. *Journal of Youth and Adolescence*, 50(1), 44–57. doi: 10.1007/s10964-020-01332-9
- Marmorstein, N. R. (2009). Longitudinal associations between alcohol problems and depressive symptoms: Early adolescence through early adulthood. *Alcoholism, Clinical and Experimental Research*, 33(1), 49–59. doi: 10.1111/j.1530-0277.2008.00810.x
- Mazza, C., Ricci, E., Biondi, S., Colasanti, M., Ferracuti, S., Napoli, C., ... Roma, P. (2020). A nationwide survey of psychological distress among Italian people during the COVID-19 pandemic: Immediate psychological responses and associated factors. *International Journal of Environmental Research and Public Health*, 17(9), 3165. doi:10.3390/ijerph17093165
- Moghanibashi-Mansourieh, A. (2020). Assessing the anxiety level of Iranian general population during COVID-19 outbreak. *Asian Journal of Psychiatry*, 51, 102076. doi: 10.1016/j.ajp.2020.102076
- Mohebbi, M., Nguyen, V., McNeil, J. J., Woods, R. L., Nelson, M. R., Shah, R. C., ... Berk, M. (2018). Psychometric properties of a short form of the Center for Epidemiologic Studies Depression (CES-D-10) scale for screening depressive symptoms in healthy community-dwelling older adults. *General Hospital Psychiatry*, 51, 118–125. doi: 10.1016/j.genhosppsych.2017.08.002
- Neill, E., Meyer, D., Toh, W. L., van Rheenen, T. E., Phillipou, A., Tan, E. J., & Rossell, S. L. (2020). Alcohol use in Australia during the early days of the COVID-19 pandemic: Initial results from the COLLATE project. *Psychiatry* and Clinical Neurosciences, 74(10), 542–549. doi: 10.1111/pcn.13099
- O'Connor, R. C., Wetherall, K., Cleare, S., McClelland, H., Melson, A. J., Niedzwiedz, C. L., ... Robb, K. A. (2020). Mental health and well-being during the COVID-19 pandemic: Longitudinal analyses of adults in the UK COVID-19 Mental Health & Wellbeing study. *British Journal of Psychiatry*, 1–8. doi: 10.1192/bjp.2020.212

- Pohl, K. M., Sullivan, E. V., Podhajsky, S., Baker, F. C., Brown, S. A., Clark, D. B.,
 ... Pfefferbaum, A. (2021). The 'NCANDA_PUBLIC_7Y_COVID_
 REDCAP_V01' Data Release of the National Consortium on Alcohol and
 NeuroDevelopment in Adolescence (NCANDA), Sage Bionetworks
 Synapse. https://dx.doi.org/10.7303/syn25380857
- Qiu, J., Shen, B., Zhao, M., Wang, Z., Xie, B., & Xu, Y. (2020). A nationwide survey of psychological distress among Chinese people in the COVID-19 epidemic: Implications and policy recommendations. *General Psychiatry*, 33(2), e100213. doi: 10.1136/gpsych-2020-100213
- Radloff, L. S. (1991). The use of the center for epidemiologic studies depression scale in adolescents and young adults. *Journal of Youth and Adolescence*, 20(2), 149–166. doi: 10.1007/BF01537606
- Roberts, R. E., & Duong, H. T. (2014). The prospective association between sleep deprivation and depression among adolescents. Sleep, 37(2), 239–244. doi: 10.5665/sleep.3388
- Robins, J. M., Rotnitzky, A., & Zhao, L. P. (1994). Estimation of regression coefficients when some regressors are not always observed. *Journal of the American Statistical Association*, 89(427), 846–866.
- Schraedley, P. K., Gotlib, I. H., & Hayward, C. (1999). Gender differences in correlates of depressive symptoms in adolescents. *Journal of Adolescent Health*, 25(2), 98–108. doi: 10.1016/s1054-139x(99)00038-5
- Short, M. A., Booth, S. A., Omar, O., Ostlundh, L., & Arora, T. (2020). The relationship between sleep duration and mood in adolescents: A systematic review and meta-analysis. Sleep Medicine Reviews, 52, 101311. doi: 10.1016/ j.smrv.2020.101311
- Smarr, K. L., & Keefer, A. L. (2011). Measures of depression and depressive symptoms: Beck Depression Inventory-II (BDI-II), Center for Epidemiologic Studies Depression Scale (CES-D), Geriatric Depression Scale (GDS), Hospital Anxiety and Depression Scale (HADS), and Patient Health Questionnaire-9 (PHQ-9). Arthritis Care & Research, 63(Suppl. 11), S454–S466. doi: 10.1002/acr.20556
- Spielberger, C. D., Ritterband, L. M., Reheiser, E. C., & Brunner, T. M. (2003). The nature and measurement of depression. *International Journal of Clinical and Health Psychology*, 3(2), 209–234.
- Stanton, R., To, Q. G., Khalesi, S., Williams, S. L., Alley, S. J., Thwaite, T. L., ... Vandelanotte, C. (2020). Depression, anxiety and stress during COVID-19: Associations with changes in physical activity, sleep, tobacco and alcohol use in Australian adults. *International Journal of Environmental Research* and Public Health, 17(11), 4065. doi:10.3390/ijerph17114065
- Tolin, D. F., & Foa, E. B. (2006). Sex differences in trauma and posttraumatic stress disorder: A quantitative review of 25 years of research. *Psychological Bulletin*, 132(6), 959–992. doi: 10.1037/0033-2909.132.6.959
- Varma, P., Junge, M., Meaklim, H., & Jackson, M. L. (2020). Younger people are more vulnerable to stress, anxiety and depression during COVID-19 pandemic: A global cross-sectional survey. *Progress in Neuro-Psychopharmacology and Biological Psychiatry*, 109, 110236. doi: 10.1016/ j.pnpbp.2020.110236
- Westreich, D., & Greenland, S. (2013). Table 2 fallacy: Presenting and interpreting confounder and modifier coefficients. *American Journal of Epidemiology*, 177(4), 292–298. doi: 10.1093/aje/kws412
- Xiong, J., Lipsitz, O., Nasri, F., Lui, L. M. W., Gill, H., Phan, L., ... McIntyre, R. S. (2020). Impact of COVID-19 pandemic on mental health in the general population: A systematic review. *Journal of Affective Disorders*, 277, 55–64. doi: 10.1016/j.jad.2020.08.001
- Yeung, D. Y., & Fung, H. H. (2007). Age differences in coping and emotional responses toward SARS: A longitudinal study of Hong Kong Chinese. *Aging & Mental Health*, 11(5), 579–587. doi: 10.1080/13607860601086355
- Yuksel, D., McKee, G. B., Perrin, P. B., Alzueta, E., Caffarra, S., Ramos-Usuga, D., ... Baker, F. C. (2021). Sleeping when the world locks down: Correlates of sleep health during the COVID-19 pandemic across 59 countries. Sleep Health, 7(2), 134–142. doi:10.1016/j.sleh.2020.12.008