[©] 2020 Universities Federation for Animal Welfare The Old School, Brewhouse Hill, Wheathampstead, Hertfordshire AL4 8AN, UK www.ufaw.org.uk 151

Trough half empty: Pregnant sows are fed under half of their ad libitum intake

E Read[†], EM Baxter[‡], M Farish[‡] and RB D'Eath[‡]

[†] School of Biological and Marine Sciences, University of Plymouth, Drake Circus, Plymouth, Devon PL4 8AA, UK

* Animal and Veterinary Science Research Group, SRUC, The Roslin Institute Building, Easter Bush, Midlothian EH25 9RG, UK

* Contact for correspondence: rick.death@sruc.ac.uk

Abstract

Pregnant (dry) sows (Sus scrofa) are fed a rationed amount of feed to maintain healthy weight and production but this does not satisfy their hunger. This study measured the extent of feed restriction compared to sows' desired intake. Forty-seven Large White × Landrace sows were housed in small groups with straw bedding and individual feeding stalls. Following three days on a standard ration of 2.5 kg, they were offered 10 kg a day of commercial dry sow feed for three days, split into four 2.5-kg meals a day which enabled individual intakes to be measured. This quantity was effectively ad libitum (maximum daily intake 9.4 kg). Mean (\pm SEM) intake per day over the three ad libitum days was 5.67 (\pm 0.24) kg, compared to the 2.5-kg standard ration. The ration thus provides less than half (44.1%) of sows' desired intake. Behaviour on their third rationed day was compared with behaviour on the third day of ad libitum. Eating rate and the display of hunger-related behaviours, particularly following the morning feed, was greater under ration feeding; sows spent more time in the food stall and less in the straw bed, and more time active rather than resting. During ration-feeding sows also chewed and nosed more at straw bedding and pen equipment and used the drinker more after their morning meal than when they were fed ad libitum. Eating rate on the last rationed day was positively correlated with feed intake on each of the ad libitum days. Despite an EU requirement for fibre to be added to diets to ameliorate this problem, and the provision of straw bedding, hunger resulting from food restriction remains a welfare concern for dry sows.

Keywords: animal welfare, behaviour, eating, hunger, quantitative restriction, sows

Introduction

Breeding sows (*Sus scrofa*) are feed restricted during pregnancy (Lawrence *et al* 1988; Meunier-Salaün *et al* 2001; D'Eath *et al* 2009, 2018). Becoming overly fat during gestation can negatively affect the sows' physical health and cause locomotory problems. Gestation diets are formulated and rationed to meet the nutritional needs of the sow and her growing piglets, with adjustments to ration allocation based on factors including parity, body condition and stage of pregnancy (Ball *et al* 2008). Rationing thus maintains good sow health and piglet production (de Leeuw *et al* 2008). However, since diet formulations are typically relatively nutrient and energy dense, the food quantity provided is not enough to satiate the sow, resulting in behavioural and physiological signs of hunger (Meunier-Salaün *et al* 2001; D'Eath *et al* 2009, 2018).

Pregnant sow rations are generally provided daily as 2–3 kg of concentrate food in one meal (or sometimes two meals) that is rapidly consumed in around 20 min (Petherick & Blackshaw 1989; Terlouw *et al* 1991; Meunier-Salaün *et al* 2001). This does not allow for the expression of normal appetitive or consummatory eating behaviours and does not

satiate the sow, leading to behavioural stereotypies that reflect hunger and unfulfilled motivation to eat (Meunier-Salaün & Bolhuis 2015). Sows under quantitative feed restriction display more activity, more foraging and more redirected oral behaviours, including manipulation of pen equipment and substrate, sham chewing, teeth grinding and an increase in drinking (Appleby & Lawrence 1987; Terlouw *et al* 1991; De Leeuw & Ekkel 2004; D'Eath *et al* 2009, 2018). Group relationships seem also to be affected; Marchant *et al* (1995) identified inter-sow aggression as a major welfare concern in group gestation housing that can also reduce productivity and attributed its prevalence to feed restriction in addition to mixing of sow groups.

One starting point for quantifying the extent of hunger in dry sows is to identify the mismatch between the quantity of feed provided in a standard ration and the sows' desired *ad libitum* intake of the same type of feed. Whittemore *et al* (1977) mentioned that sows would eat three times their ration, and this was supported a decade later by Petherick and Blackshaw (1989), who found that sows fed *ad libitum* during early pregnancy in their study ate 6.1 kg compared to a rationed amount of 2 kg (suggesting their ration restricted



them to 33% of *ad libitum*). The work of Lawrence *et al* (1988), using boars as a model for sows to avoid the issue of pregnancy, is frequently cited (eg De Leeuw *et al* 2008; D'Eath *et al* 2009; Meunier-Salaun & Bolhuis 2015). A diet that was formulated and then rationed to provide $1.3 \times$ the calculated maintenance requirements (as recommended for pregnant sows) was found to be 60% of *ad libitum*. As sows have a slightly lower maintenance requirement than boars, Lawrence *et al* estimated that their ration was at around 70% of *ad libitum*. These estimates, that a commercial ration provides between 33 and 70% of the desired *ad libitum* intake, are both variable and 30 years old.

Through intensive breeding programmes the modern domestic sow has changed considerably over the last 30 years, being 50% heavier (Moustsen et al 2011) and producing litter sizes that have increased by as much as 45% in some countries (eg Denmark: 11.2 born alive in 1996 compared to 16.3 in 2016; Danish Pig Research Centre [1999] and SEGES Annual Reports [2017]). At the same time the genetic growth potential of piglets/growing/finishing pigs has increased (Ball et al 2008), with a knock-on effect for the growth potential of the adult sows. This mismatch between potential and actual growth contributes to the need to feed restrict adult sows, a problem which has also been recognised in broiler chickens and their parents (Cooper & Wrathall 2010; Dawkins & Layton 2012). This genetic selection for increased production and reproduction has impacted on the sows' metabolic energy demands. Resting metabolic rate has been shown, in humans, to correlate with hunger levels (Caudwell et al 2013).

This study aimed, firstly, to provide an estimate of the extent of feed restriction of modern commercial sows during gestation by measuring their *ad libitum* food intake over a three-day period. To facilitate the recording of individual intakes in a group-housing situation, we offered sows four times their usual ration over four separate meals, as a proxy for true *ad libitum* feeding and, secondly, to characterise behavioural differences between sows when they were ration fed or *ad libitum* fed.

Materials and methods

Ethical considerations

The experiment underwent ethical review and was approved by SRUC's Animal Experiments Committee.

Experimental animals

Sows were sourced from and tested at Scotland's Rural College (SRUC) Research Pig Unit near Edinburgh, UK. The herd has high health status, and the pigs were housed in enriched indoor environments. Fourteen groups (n = 47) of Large White × Landrace dry sows in five batches participated in the study over a five-week period. Sows were tested in the same groups they are housed in for gestation to avoid social disruption and had contact with sows in other groups through gate bars. Mean (\pm SD) gestation group size was 3.4 (\pm 1.4) and ranged from one to six sows. Sows in the earliest (< 30 days post-insemination) and latest (< 18 days pre-

farrowing) stages of pregnancy were excluded from the study to avoid potential stress at these particularly sensitive times. Twenty-one sows tested were in the 'early' stage of pregnancy (days 31-52), 16 in the 'mid' stage (days 60-81), and ten in the 'late' stage (days 88-95). Batches were identified to represent a range of parities (parity 1: n = 10; parity 2: n = 9; parity 3: n = 4; parity 4: n = 0; parity 5: n = 6; parity 6: n = 7; parity 7: n = 5; parity 8: n = 3; parity 9: n = 3). Mean (\pm SD) weight at the start of the study was 259.7 (\pm 58.7) kg, ranging from 167 to 372 kg.

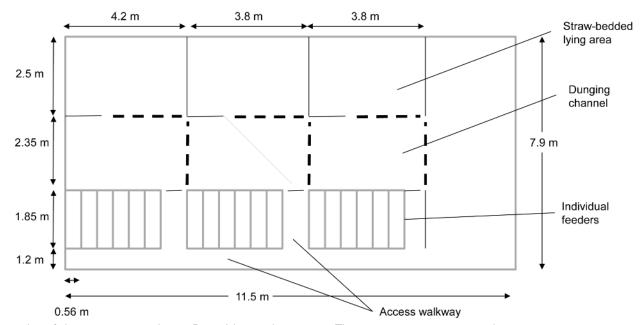
Housing

The experiment took place in a roofed but unheated room $(11.5 \times 7.9 \text{ m}; \text{ length } \times \text{ width})$ containing three pens $(6.7 \times 3.8 \text{ or } 4.0 \text{ m})$, each designed for six dry sows (Figure 1). The room was naturally ventilated with airflow passage enabled by a series of vertical openings in two walls. Data collection took place between 24 July and 25 August 2017, when the mean (\pm SD) maximum 24-h temperature in the room was 19.3 (\pm 1.3)°C and the mean minimum was 13.6 $(\pm 1.2)^{\circ}$ C. Each pen had a straw-bedded area (2.5 m in length), surrounded by blockwork walls at a height of 1.35 m and 0.21 m thick, the rear portion (1.23 m) of which was covered by a wooden roof made from plywood sheeting 15 mm thick, positioned 1.45 m above the floor. Each pen also had a dunging passage which was down a step making it 0.15-m lower than the rest of the pen (2.35 m long, equipped with two nipple drinkers), and six individual feeding stalls (1.85×0.5 m; length \times width).

Timeline

Following farm standard practices, sows were fed a single allocation of their respective daily ration at 0715h on a daily basis. For this experiment, selected sows were allowed their normal feed allowance on the Friday, then at approximately 1100h they were weighed individually in a weigh crate, condition scored and herded from their original pens in the dry sow house to the experimental room. Condition scoring was conducted according to a 1-5 scale from Emaciated to Over fat, where 3 is considered normal (Muirhead & Alexander 1997; Carr 1998). Once sows were in their experimental pens, feed stalls were opened and sows were left to acclimatise to the experimental room over the weekend, where they were fed their normal ration from preweighed plastic bags at 0800h each day by farm staff, and health-checked. On Monday, sows received their normal ration at 0800h as per the weekend (2.5 kg for all but three older, larger sows who were on 3 kg). On Tuesday to Thursday sows were offered their ration of 2.5 kg at 0800, 1000, 1230 and 1500h (total offered = 10 kg over four meals). These three additional meals were provided as a proxy for ad libitum feeding (food constantly available to consume as and when desired). The period of ad libitum feeding was limited to three days to avoid health problems associated with adiposity and weight gain that may arise from long-term ad libitum feeding throughout pregnancy. Prolonged ad libitum feeding may also have increased their appetites beyond that of standard commercial rationed sows. On Friday the sows were given their normal feed

^{© 2020} Universities Federation for Animal Welfare



Floor plan of the sow accommodation. Dotted lines indicate gates. There is one gate per pen, and its two extreme positions are shown — the usual position (vertical on the diagram) where the gate is used to separate the pens, but also the cleaning position (horizontal on the diagram) to shut the sows into the bedded area for cleaning out. The feeders were constructed from metal bars, and the bedded areas were constructed from concrete blocks, the rear portion of which was covered with a wooden roof. The room had two solid walls (left and bottom of the diagram), and two walls had openings allowing for airflow (top and right of the diagram).

ration at 0800h, and were weighed, condition scored and moved back to the dry sow house at approximately 1030h. The next batch of sows was then weighed and moved to the experimental room to start the trial.

Feeding

The composition of food, for example, its energy density and fibre content affect the quantity that sows will consume (Brouns *et al* 1995; D'Eath *et al* 2018). In this study, sows were fed on their usual diet which was a standard pelleted dry sow diet sourced from a major animal feed manufacturer (Premier sow nuts + toxoguard, Harbro Ltd, Aberdeenshire, UK). It constituted the following (g per kg): barley (ground) 400, wheat (ground) 300, wheatfeed (bulk) 164, soya (bean) meal 40, extracted rape seed meal 35, sugar cane molasses 30, calcium carbonate 14, vegetable fat 5, monocalcium phosphate 3, sodium chloride 3, toxoguard 1, 1-lysine 0.4.

A sample of feed was analysed at SRUC's laboratories (https://www.sruc.ac.uk/info/120148/analytical_services/64 9/animal_feed_testing). Analytical constituents are as follows: dry matter 859 g per kg, all others are expressed as g per kg of dry matter: ash 63.2, crude protein 172, crude fat (acid hydrolysed ether extract) 37.9, starch 371, sugar 33, calcium 11.6, phosphate 6.2. Three estimates of fibre content were obtained: crude fibre 50.6, neutral detergent fibre 206 and acid detergent fibre 82.6. Additional analysis reported by the feed manufacturer: lysine 0.58%, methionine 0.25%; minerals: sodium 0.1%, calcium 0.95%, phosphorus 0.65%, copper 22.7 mg per kg and selenium 0.4 mg per kg.

Eating was monitored and bullying and stealing attempts blocked by shutting the offending sow out of the feeder they were attempting to access. Where possible, sows were not shut in for the duration of their meal, so as not to influence their intake, but feeders were closed after sows had finished and left. When a sow left the feeder prematurely due to a distraction or a bully, she could return if she was nosing repetitively at the feeder gate. On ad libitum days, at each of the four scheduled meals, food was added to the food troughs with feeder gates open, and sows were allowed to enter the feeders. Often, not all sows entered the feeders. Considerable latency to begin eating was common, so sows were allowed considerable time to begin feeding. The feeder gates were closed as each sow left her feeder, until all of the sows which had visited a feeder for that meal had finished eating. Sows which had not yet fed could enter their feeder up until the moment where all the sows which had already eaten during that meal had finished and their feeders had been closed. After that moment those sows which had not yet fed were considered to have missed that meal. In practice, those sows did not attempt to gain access after this moment (while refusals were being collected and weighed). Refusals were removed from troughs using a vacuum cleaner and weighed after each meal.

Behaviour observations

Digital 'Gamet Professional' Sony Effio bullet cameras (Gamut, Open 24 Seven Ltd, Bristol, UK) were installed in front of the feeding stalls and above each pen from the ceiling using Manfrotto adjustable bracket arms and clamps

(Manfrotto UK Ltd, Leicestershire, UK). Video footage from these cameras was recorded and analysed using GeoVision software (GeoVisionUK, Herts, UK) on a PC.

Eating time was determined from video recordings of the feed stalls. Eating was deemed to start as the sow moved her nose into the trough and started to eat. The end of eating was signalled by the researcher on the feed stall when the sow had eaten the last of the pellets. When refusals were left, eating time was deemed to be over when the sow had exited the feeder and turned her head. Eating rate was calculated as kg consumed per min, and measured Monday through to Thursday to observe the change over the course of the week.

Video recordings for the third rationed day (Monday) and the third ad libitum day (Thursday) were utilised to collect animal location, posture, and behaviour for each sow (using the ethogram in Table 1), allowing for a standard acclimation period for the statistical comparison of rationed and ad libitum treatments. Behavioural observations were made by scan interval sampling at 5-min intervals over 30 min, at four times of day (pre-feed, post-feed, 0930-1000h and 1430–1500h; 28 scans on each observation day). Experimental personnel were not present during video recordings to avoid disturbing the animals. Pre-feed was defined as the 30 min before the researcher disturbed the sows for their morning feed. Post-feed was defined as the 30 min after the researcher had left the room following the morning feed. The ceiling positioned camera was used for these observations, which meant that sows could be 'out of sight' in the covered portion at the rear of the straw-bedded lying area. Scan sampling was used due to time constraints (the first author's stipend covered a fixed period) but is useful to identify the main patterns of behaviour. A more detailed behavioural study of sow oral behaviour around feeding using the videos collected has since been carried out and is in preparation for publication.

Statistical analysis

Genstat 16th Edition (VSN International 2015) was used. Estimated means (\pm SEM) from modelling rather than raw data means are reported throughout. A one-sample t-test was used to test for a change in weight and one sample Wilcoxon test was used to test for a change in condition score of sows (change was calculated first, then the column of differences was used for the one-sample test, so in effect these were paired tests). Effects of parity and pregnancy stage on sow weight, body condition score and changes in these following ad libitum feeding were tested using Linear Mixed Models (Genstat REML). The three sows in the study which had a standard ration of 3 kg were excluded from these analyses but included in analysis of behavioural observations. Using the three days of ad libitum data only, the effect of day and meal on feed intake and eating rate at each meal was modelled using Linear Mixed Models with Day, Meal and Day × Meal as fixed effects, and Batch/([Pen/Sow ID] × [Day/Meal]) as the random effect. In Genstat, the / symbol indicates nesting, so Meal was nested within Day, and Sow ID nested within Pen, while the interaction of these was nested within batch. Parity and Stage of Pregnancy (early, mid or late) were also

added to Day and Meal as fixed effects in separate models but were left out of the main results reported as they had no significant effect. The eating rate on the last rationed day (Monday) and the last ad libitum day (Thursday) were compared using Linear Mixed Models, and correlations (Pearson's) between eating rate on the last rationed day and subsequent total feed intake for each ad libitum feeding day were estimated. Behavioural data (also from those two days) were analysed by treating the presence or absence of each behaviour at each of the 5-min scans within the four 30-min observation times as 1/0 data, and analysing this with Generalised mixed models (GLMM), fitting a binomial function with logit transformation, and with feeding treatment × time and parity as main effects and Batch/Pen/Sow ID as the random effects (ie Sow ID was nested within pen, and Pen was nested within Batch). Time in this model refers to the four observations times: prefeed, post-feed, 0930-1000h and 1430-1500h and is referred to as the effect of 'time' or 'observation time' throughout the Results and later Discussion. Related behaviours were grouped where necessary to run the models. Post hoc Least Significant Differences (LSD) are reported to explain the direction of effect. LSD tests are based on logit-transformed data, but data shown in Table 2 were back-transformed to the original scale (proportions of scan observations at which this behaviour occurred ranging from 0-1), and then multiplied by 100 and presented as percentages for ease of interpretation.

Results

Sow weight and body condition score

Later parity sows were heavier than younger sows $(F_{735} = 42.02;$ Р < 0.001; Parity eg 1: mean $[\pm \text{ SEM}] = 227.1 \ [\pm 10.6] \ \text{kg};$ Parity 9+: 311.8 ± 13.0 kg), and later pregnancy sows were heavier than sows in early pregnancy ($F_{2,37} = 12.59$; P < 0.001; Early: 236.6 [± 9.2], Mid: 291.3 [± 5.9] and Late: 304.4 ± 7.8). There were significant effects of stage of pregnancy and parity on condition score on entry to the experiment. Late pregnant sows had higher body condition scores ($F_{237} = 6.20$; P < 0.005; Early: 2.9 [± 0.2], Mid: 3.6 [\pm 0.1], Late: 4.0 [\pm 0.2]). The effect of parity was significant ($F_{7,37} = 2.42$; P = 0.038), but not systematic, with the highest and lowest BCS occurring in parity 8 and 7, respectively. Three days of ad libitum feeding significantly increased sow the mean (\pm SD) weight by 7.9 (\pm 4.9) kg; one-sample $t_{48} = 11.18$; P < 0.001. Body condition scores (BCS) were also more likely to have slightly increased for some sows (median 3.5 before, median 3.5 after; 29 sows remained the same, 14 had increased BCS while 4 reduced; $W_{18} = 43.0; P < 0.030).$

Ad libitum feed intake and eating rate

On the *ad libitum* diet sows consumed a mean (\pm SD) of 1.42 (\pm 0.99) kg of feed at each of the 12 meals they were offered over the three *ad libitum* days, or 5.67 (\pm 0.24) kg per day. Their standard ration (2.5 kg) is 44.1% of this amount. Focusing on the third day only, sows consumed 1.31 (\pm 0.94) kg in each of four meals, totalling 5.22 (\pm 1.48) kg. The standard ration is 47.9% of this,

^{© 2020} Universities Federation for Animal Welfare

Category	Name	Description
Location	Bedding area	Location categories defined by where the sow's head was
	Dunging area	
	Food stall	
	Out of sight	Sow's location is not visible
Posture	Walking	Locomotion with limbs in both extension and flexion
	Standing	All four hooves are on the ground with limbs extended
	Sitting*	Sow is in an upright position, with forelegs straight and back legs bent such that her weight is supported on the hindquarters
	Lying ventral*	Sow lying resting on sternum with head raised or rested
	Lying lateral	Sow lying on either side with her shoulder on the floor
	Out of sight	Posture cannot be determined because the sow is partly or completely out of sight
Behaviour	Drinking	Sow holding the water-dispensing nipple in her mouth
	Nosing straw [†]	Snout in contact with or moving straw
	Nosing floor ^{\dagger}	Snout in contact with floor or moving faeces covering the floor
	Nosing equipment ^{\dagger}	Snout in contact with or manipulating pen bars or feeding trough
	Chewing straw**	Chewing movements made whilst straw is in the sow's mouth
	Chewing equipment**	Chewing movements made with pen bars or feeding trough in the sow's mouth
	Chewing**	Sow chewing on nothing distinguishable
	Still	Sow not chewing, nosing or drinking

Table I Ethogram of sow behaviours.

Location, posture and behaviour were scan sampled and recorded for each sow at $\overline{5}$ -min intervals for 2 h over the course of the last ration-fed day (Monday) and third *ad libitum*-fed day (Thursday).

* Sitting was rare so was combined with lying ventral for analysis.

** Chewing straw, equipment and 'Chewing' were combined as 'All Chewing' for some analyses.

[†] Nosing straw, floor and equipment were combined as 'All nosing' for some analyses.

resulting in a similar estimate of the extent of restriction. Only seven sows ate all of the food they were offered (10 kg) on the first day, one did on the second day and none on the third day, suggesting that our approach achieved a fair estimate of unrestricted intake for almost all of the sows. As indicated by the standard deviations, there was considerable variation between sows in food consumption. A total of 30 kg was offered over the three days, but total feed intake ranged from 10.6 to 28.2 kg.

Feed intake over the three *ad libitum* days showed significant effects of day ($F_{2,6,9} = 233.02$; P < 0.001), meal ($F_{3,35,9} = 30.13$; P < 0.001) and a day × meal interaction ($F_{6,35,9} = 4.61$; P = 0.001; Figure 2). LSD tests showed that all three days were different, and that sows ate the most on the first day (binge), followed by a lower intake on the second day (recover), with an intermediate level of intake on the third day (stabilise). Within days, there was generally a decline in intake over meals. LSD tests showed that on the first day on *ad libitum*, feed intake was lower in the last meal than in the other three, while on the second day the third meal was smaller than the first two, and on the third day the last two meals were smaller than the first two.

Eating rate was greater on the first *ad libitum* day than the second and third days ($F_{2,7.9} = 14.56$; P = 0.002; Figure 3; LSD; P < 0.05), and also declined over meals ($F_{3,34.1} = 18.63$; P < 0.001), except on the second day (day × meal interaction: $F_{6,36.4} = 3.49$; P = 0.008; Figure 2). LSD tests showed that feeding rate declined by the last meal compared to the previous three on the first day and compared to the first two meals on the third day. Adding parity or stage of pregnancy to these models of intake or eating rate revealed no significant effects.

Eating rate was greater on the observed rationed day (Monday: 0.137 [\pm 0.07] kg per min) than on the last *ad libitum* day (Meal 1: Thursday: 0.117 [\pm 0.07] kg per min; $F_{1,45} = 45.4$; P < 0.001). Finally, eating rate on the observed rationed day (Monday) showed a moderately positive correlation with the total feed intake on all of the *ad libitum* days (First *ad libitum* day: r = 0.48; P < 0.001; Second: r = 0.37; P = 0.010; Third: r = 0.37; P = 0.011). Feed intake and eating rate are both potential indicators of hunger/eating motivation, so we would expect them to be broadly in agreement.

Code	Rationed			-	Ad libitum			Treatment			ime	Interaction		
	Pre- feed	Post- feed		l 430– l 500h		Post- feed		l 430– l 500h	-	P- value	F- value	P- value	F- value	P- value
Location														
Bedding area	47.2 **	62.9* ⁸	76.2 *c	92.9 *D	84.0 ª	84.0 ª	84.0 ª	84.5ª	87.5	< 0.001	25.I	< 0.001	26.2	< 0.001
Dunging area	30.0* ^A	21.6 ^{*B}	12.7 ^c	5.9* ^D	10.5 ^{ab}	8.3ª	9.9 ª	I5.0 ^₅	33.5	< 0.001	8.5	< 0.001	19.6	< 0.001
Food stall	15. 9 *^	10.4 ^{*®}	7.7 [∗] [₿]	0.9 [℃]	3.7ª	5.5ª	4. ^a	0.5⁵	41.3	< 0.001	22.I	< 0.001	2.6	0.048
Posture														
Walking	6.4**	5.5**	2.2 [₿]	0.3 ^c	1.4 ª	1.4 ª	 . ª	1.4 ª	24. I	< 0.001	2.7	0.035	2.7	0.038
Standing	51.2**	70.7 * ^B	42.9 **	5.6 ^c	8.1 ª	12.2 ^{ab}	 4.4 ⁵	8.3ª	257.6	< 0.001	39.0	< 0.001	30.2	< 0.001
Lying ventrally or sitting	34.1 **	20.3* ⁸	35.4^	22.8 ^{*B}	44.0 ª	43.7 ª	34. I⁵	31.8⁵	27.8	< 0.001	7.0	0.001	7.8	< 0.001
Lying laterally	3.I* ^A	0.8 [∗] [₿]	13.3*c	62.7 *D	40.1 ª	26.9 ⁵	38.5 ª	49.7 °	8. I	0.004	67.5	< 0.001	57.9	< 0.001
Behaviour														
Drinking	0.0 ^{AB}	4.2 * ^B	4.8 *C	0.2**	1.2 ^{ab}	0.3⁵	1.8 ^{ab}	2.4 ª	12.4	< 0.001	0.46	0.711	4.7	0.003
All nosing	11.3**	35.4 ^{*®}	25.2*c	3.3□	3.6⁵	6.5 ^{ab}	8.2ª	4.1b	123.7	< 0.001	30.9	< 0.001	8.4	< 0.001
Nosing straw	6.0**	26.2* ^B	19.7 *°	2.5▷	0.5ª	5.4 ⁵	5.7⁵	1.8ª	85.3	< 0.001	34.9	< 0.001	3.I	0.027
Nosing floor	2.3^	2.5**	2.2	0.6 ^в	1.6ª	0.6 ^a	1.2ª	0.8 ª	7.0	0.008	2.2	0.088	1.5	0.205
Nosing equipment	: I.7 ^в	3.7**	I.5 ^в	0.0 ^{AB}	0.9	0.2 ^{ab}	0.6 ^a	. ^{ab}	I 2.6 [⊾]	0.001	1.4	0.218	1.2	0.315
All chewing	2.8^	I 2.9 [∗]	10.2* ^B	I.7 [^]	1.4 ^{ab}	3.4 ª	2.2 ^{ab}	0.6⁵	41.6	< 0.001	15.2	< 0.001	0.63	0.594
Chewing	0.6 ^{AB}	0.8 ^A	0.1 ^c	0.2 ^{BC}	0.2ª	0.5ª	0.2 ^a	0.lª	5.I	0.024	4.7	0.003	1.0	0.386
Chewing straw	I.3 [^]	I0.I* [₿]	9.2 [∗] [₿]	I.0 [^]	0.8 ^{ab}	2.1 ª	1.3 ^{ab}	0.3⁵	49.I	< 0.001	15.3	< 0.001	1.2	0.312
Still	77.1^	46.9 * [₿]	45.5* ^c	81.9 [^]	81.6ª	70.0 [⊾]	65.6⁵	80.4ª	57.9	< 0.001	60.7	< 0.001	12.8	< 0.001

 Table 2
 Percentage of time spent by sows in each location, posture and behaviour by feeding treatment (rationed or ad libitum) and time of observation (pre-feed, post feed, 0930-1000h, 1430-1500h).

Data are back-transformed estimated means from GLMM analysis with binary data (modelled as each behaviour occurring or not at each scan sample observation point, then logit-transformed). *F*-statistics and *P*-values are given for time and treatment main effects, and the interaction of treatment and time. Of the behaviours listed in Table I, Chewing equipment was too rare to analyse. *Post hoc* LSD tests were used to determine where differences lie between groups. Differences between time-periods in behaviour for sows during rationed feed are indicated by superscripted capital letters, for sows during *ad libitum* feeding with superscripted lower case letters. Time-periods which share a letter do not differ in that behaviour at P < 0.05, and an asterisk indicates that there was a difference between rationed and *ad libitum* at that time-point.

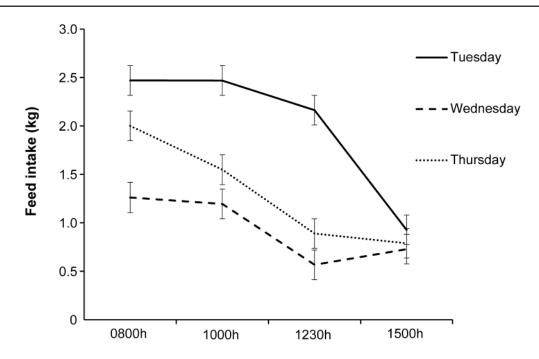
Behaviour: location

Sows were observed to occupy the space within the pen differently when they were ration-fed vs having ad libitum access. Feeding treatment was a significant main effect for the number of observations at all locations (Table 2, Figure 4). There were also significant effects of time and of time × treatment interactions. During *ad libitum* feeding sows spent the majority of their time in the straw-covered bedding area, being observed there a mean of 84-84.5% of the time, which was significantly more than during rationing at all four observation times. During ration feeding, sows still spent the majority of their time in the bedding area, but were observed in the food stall significantly more (pre-feed, post-feed and 0930-1000h) and adjacent dunging area significantly more (pre-feed, post-feed and 1430-1500h) than when they were ad libitum-fed. Observations of rationed sows in the food stall and dunging area significantly declined over the day, as they significantly increased their time in the straw-covered bedding area (Table 2).

Behaviour: posture

Treatment, time and the interaction of treatment and time were significant for all body postures (Table 2, Figure 5). During ration feeding, the sows spent most of their time in the morning being active (standing and walking for 43-75% of the time). They stood significantly more than during ad libitum feeding at all three morning observations and walked significantly more during the pre- and post-feed observation. During ration feeding, sows lay laterally more during the afternoon (1430-1500h) observation than ad libitum sows did at that time. Generally, though, ad libitum feeding resulted in a considerable reduction in activity, with sows spending under 15% of their time standing and walking, and predominantly lying down (lying lateral was significantly greater during morning observation periods when sows were ad libitum compared to when they were ration-fed). The proportion of time spent in different postures by sows during ad libitum feeding also showed less

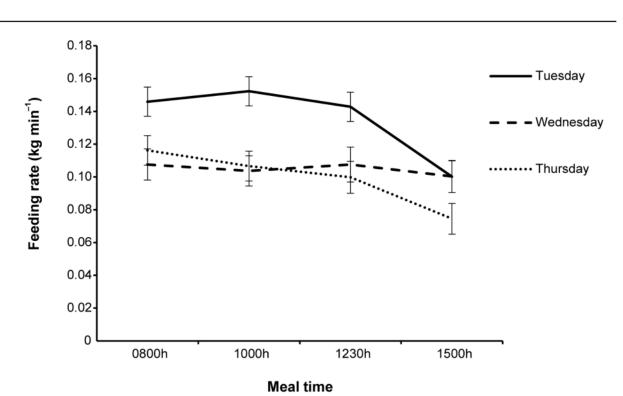
^{© 2020} Universities Federation for Animal Welfare



Meal time

Mean (\pm SEM) feed intake at each meal in sows offered four 2.5-kg meals (referred to as *ad libitum* feeding in this paper) for three days. At each time-point, differences between days were all significant at P < 0.05 except between Tuesday and Thursday at 0800h, between Wednesday and Thursday at 1000 and 1230h, and there were no differences between days at 1500h.

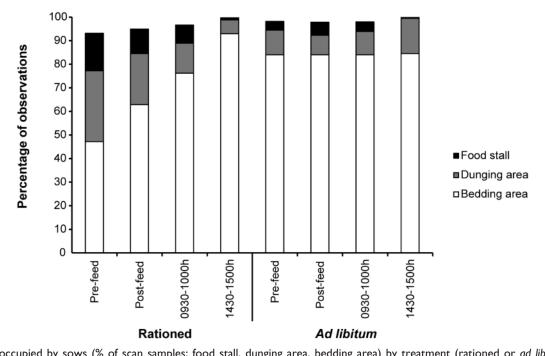




Mean (\pm SEM) feeding rate at each meal in sows offered four 2.5-kg meals (referred to as *ad libitum* feeding in this paper) for three days. Feeding rate on Tuesday and Thursday differed significantly at P < 0.05 at each time-point. Feeding rate on Tuesday and Wednesday were significantly different at each time except 1500h. Wednesday and Thursday were only different at 1500h.

Figure 2





Pen locations occupied by sows (% of scan samples; food stall, dunging area, bedding area) by treatment (rationed or *ad libitum*) and observation period (pre-feed, post feed, 0930–1000h, 1430–1500h). Totals do not sum to 100% since out of sight observations are not shown. Statistical significance of the effects of treatment, time and treatment × time, and where pair-wise differences lie are shown in Table 2.

variation across the four observation times (as shown by the superscripted letters in Table 2 which show fewer posture differences with time of day).

Behaviour: drinking, oral and nasal behaviours

Treatment and time were significant for many of the behaviours although there were fewer significant time by treatment interactions (Table 2, Figure 6). Ration-fed sows showed a significant increase in chewing and nosing behaviours after feeding which continued into the next observation time at 0930–1000h but had declined by the afternoon (1430–1500h). They were not observed to drink prefeeding, but used the drinkers post-feeding, and drank significantly more post-feed and at 0930–1000h than during those times on *ad libitum* feeding. *Ad libitum* sows drank more evenly over the four observation times. *Ad libitum* feeding resulted in much lower levels of chewing and nosing behaviours and use of the drinkers was more evenly spread over the day.

Parity and stage of pregnancy generally had no effect on posture, location or behaviour, so were removed from the models in the results reported above. There were some exceptions to this: when parity was added into the model it had a significant effect on the proportion of observations of walking ($F_{7,27} = 2.48$; P = 0.042; estimated back-transformed means parity 1 = 26.9%; 2 = 35.0%; 3 = 1.2%; 5 = 1.0%; 6 = 0.6%; 7 = 1.2%; 8 = 1.6%; 9 = 0.8%). From these estimated means it is evident that sows of parity 1 and 2 walked considerably more than older sows. When pregnancy

stage was added to models, it also had a significant effect on the proportion of observations of walking, with early pregnant sows walking more ($F_{2,74} = 5.47$; P = 0.006; estimated back-transformed means early = 27.6%, mid = 11.3%, late = 10.9%) and on lateral lying ($F_{2,8} = 5.67$; P = 0.030; early = 1.2%, mid = 2.1%, late = 0.2%).

Discussion

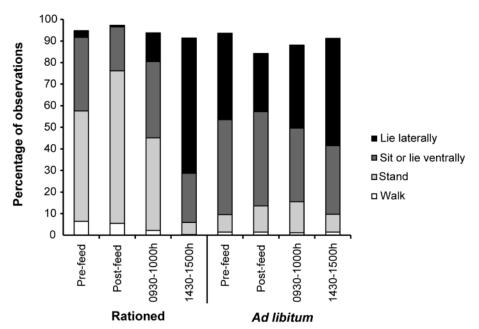
Feed intake

On average, the sows consumed 5.67 kg per day of food over the three days of the study, or 5.22 kg per day on the last study day when presented with excess. As the standard commercial ration of dry sows is 2.5 kg, sows were found to be, on average, restricted to less than half (44–48%) of their desired food intake. This figure demonstrates that the current level of restriction (ration as a % of *ad libitum*) lies between the 70% figure of Lawrence *et al* (1988) and the 33% figure of Petherick and Blackshaw (1989).

There was considerable variation in intake during the *ad libitum* period, which highlights the welfare implications of providing a blanket diet for every sow, since some seem to have greater appetites than others. We do not know the cause of this inter-individual variation, and this presents a complication for the formulation of diets and ration quantities sufficient to satiate sows.

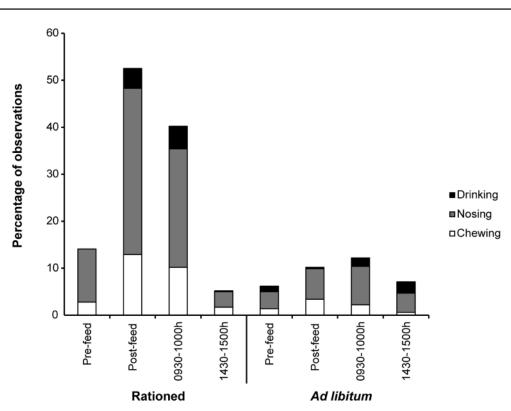
Behavioural changes

On their restricted diet, sows ate 2.5 kg at a rate of 0.137 kg per min, totalling their average meal time at 18 min. With



Body postures of sows (% of scan samples; walking, standing, sitting or lying ventrally, or lying laterally) by treatment (rationed or *ad libitum*) and observation period (pre-feed, post feed, 0930–1000h, 1430–1500h). Totals do not sum to 100% since out of sight observations are not shown. Statistical significance of the effects of treatment, time and treatment × time, and where pair-wise differences lie are shown in Table 2.





Oral behaviours performed by sows (% of scan samples; drinking, nosing [combines nosing straw, floor or equipment] or chewing [combines chewing straw, equipment and nothing]) by treatment (rationed or *ad libitum*) and observation period (pre-feed, post feed, 0930–1000h, 1430–1500h) on the percentage of time spent. Data shown are the percentage of scan sample observations. Time spent performing other behaviours (or remaining still) or being out of sight not shown. Statistical significance of the effects of treatment, time and treatment × time, and where pair-wise differences lie are shown in Table 2.

Figure 5

ad libitum feeding, consumption rate dropped to 0.117 kg per min, sows spending an average of 52 min eating over the day. It is possible that this had a positive impact on the way to fulfilling motivation to eat (D'Eath *et al* 2009).

Our behavioural results show that when sows were released from restriction and given *ad libitum* food they spent more time in the bedding area, less time in the food stalls, more time lying laterally and ventrally, less time standing and walking, and drank more evenly over the day rather than mainly after the morning meal. These behavioural changes are in agreement with research detailing the behavioural indicators of hunger in sows (Terlouw *et al* 1991; de Leeuw & Ekkel 2004; D'Eath *et al* 2009). In particular, greater levels of activity are a well-known behavioural response to feed restriction across a range of species, so the reduction in standing and walking seen with *ad libitum* feeding here is consistent with that.

Another well-known behavioural response to food restriction is increased foraging (and re-directed foraging). The observed significant reduction in sows chewing straw, chewing nothing distinguishable, and nosing straw, floor and equipment following the release of restriction is in agreement with reports that quantitative restriction results in an increase in foraging or re-directed foraging oral or nasal behaviours in sows (Appleby & Lawrence 1987; De Leeuw & Ekkel 2004; Bergström 2011). Chewing straw was not eradicated under the ad libitum diet, as there seems to be an inherent exploratory component to the expression of this behaviour. Due to time constraints, scan sampling was used to quantify behaviour. The fine detail of oral behaviours at the feeder immediately pre and post the morning meal is currently being investigated in greater detail. Although this was not quantified as part of the behavioural observations, ration-fed sows were sometimes seen bellowing or screaming, salivating and pawing at the trough pre-mealtime, and anecdotally these behaviours appeared to be less prevalent under ad libitum feeding.

Methodological limitations

Ad libitum feed intake is a simple quantitative measure of the extent of hunger in food-restricted sows. It is only one possible measure though, having a number of shortcomings, and results should be interpreted alongside additional behavioural and physiological measures which are complementary (Miller et al 1955; D'Eath et al 2009). For example, operant tests of motivation to eat (eg Souza da Silva et al 2013, reviewed in D'Eath et al 2018), compensatory feeding, willingness to consume food of differing energy density (Bergström 2011), changes in endocrine and neuroendocrine indicators of food consumption/energy state (eg ghrelin, insulin; Jensen et al 2015). One disadvantage of our approach is the risk of a rebound effect, where sows initially over-eat in response to ad libitum food. By providing ad libitum food for three days, we saw a fall in intake from day 1 to 2, and a rise to intermediate levels (Figure 2), suggesting a pattern of binge, recover, stabilise. For that reason, we present two estimates of restriction: based on overall *ad libitum* intake over three days, or on day 3 only.

Another alternative measure of hunger is eating rate, and it was interesting that we found an association between eating rate on the last rationed day, and food consumption on each of the *ad libitum* days, suggesting these measures of hunger/eating motivation are broadly in agreement here. Eating rate can vary between individuals, with the level of competition, feeding schedule that the animals are used to, or with the type of food (D'Eath *et al* 2009). However, individual differences between sows in their natural eating rate cannot explain the association we found, since fast- and slow-eating sows could logically have eaten similar amounts under *ad libitum* conditions.

Animal welfare implications

Sows were provided with a standard commercial dry sow ration from a major UK feed supplier. Our results show that when dry sows are restricted to the recommended amount of this food, they receive just under half their desired (*ad libitum*) intake. *Ad libitum* feeding also resulted in a reduction in activity and foraging behaviours particularly following the morning feed, which may be an indicator that sows have greater satiety and a reduction in signs or behavioural indicators of hunger.

However, ad libitum feeding over a prolonged period would not lead to a good welfare outcome for these sows either. Dawkins (2008) argued that good welfare means that animals should be healthy and have what they want. Results of the present study suggest that dry sows cannot have both. Elsewhere (D'Eath et al 2018), we have argued that there is evidence that using dietary fibre and, in particular, soluble and fermentable fibres, may lead to satiety benefits for dry sows. EU regulations (Council Directive 2008/120/EC 2008) require that "Member States shall ensure that all dry pregnant sows and gilts, in order to satisfy their hunger and given the need to chew, are given a sufficient quantity of bulky or high fibre food as well as high-energy food". However, EU regulations do not specify the type and quantity of fibre to be provided, meaning that in the UK, at least, the provision of (insoluble fibre) straw bedding in some farms is often perceived as sufficient to satisfy this requirement. Many sows are kept in slatted-floor systems where straw bedding is not provided, which means that low levels of (mainly insoluble) fibre in their diet is their only source of fibre, and the regulation applies equally to them.

We also found considerable variability in the *ad libitum* intake of the sows in our study, suggesting that a 'one size fits all' ration is likely to affect the welfare of different sows in different ways. More attention to the known differences in energy and nutritional requirements due to sows' age, weight, parity, stage of pregnancy and/or expected litter size could improve the allocation of appropriate diets and rations (particularly in electronic sow feeder systems which facilitate individual sow feeding). However, there may still be individual differences in the experience of hunger and welfare which result from variation in metabolism and personality.

^{© 2020} Universities Federation for Animal Welfare

It is hoped that this study highlights the welfare challenge that still faces breeding sows after decades of research, and the need for feed companies and the pig industry as a whole to take seriously their obligation under UK and EU law (Council Directive 2008/120/EC 2008) to provide diets that can satisfy the hunger experienced by pregnant sows, while also avoiding the negative welfare consequences of over-feeding.

Acknowledgements

ER was funded to carry out this work by the UFAW Ruth Harrison Student Scholarship. EMB, MF and RD were supported by Rural and Environment Science and Analytical Services Division of the Scottish Government. Ian Nevison of Biomathematics and Statistics Scotland (BioSS) provided statistical advice. The staff at SRUC's analytical laboratories carried out food analysis, Harbro provided information on feed ingredients. SRUC farm and technical staff Peter Finnie, Phil O'Neill and Jo Donbavand assisted with animal care and with the study.

References

Appleby MC and Lawrence AB 1987 Food restriction as a cause of stereotypic behaviour in tethered gilts. *Animal Science* 45: 103-110. https://doi.org/10.1017/S0003356100036680

Ball RO, Samuel RS and Moehn S 2008 Nutrient requirements of prolific sows. Advances in Pork Production 19: 223-236

Bergström T 2011 Motivation for eating roughage in sows: as an indication of hunger. Master's thesis, Swedish University of Agricultural Sciences, SLU, Sweden. https://stud.epsilon.slu.se /2315/1/bergstrom_t_110228.pdf

Brouns F, Edwards SA and English PR 1995 Influence of fibrous feed ingredients on voluntary intake of dry sows. *Animal Feed Science and Technology* 54: 301-313. https://doi.org/10.1016 /0377-8401(95)00767-H

Carr J 1998 *Garth Pig Stockmanship Standards*. 5M: Sheffield, UK. http://www.thepigsite.com/stockstds/23/body-condition-scoring/

Caudwell P, Finlayson G, Gibbons C, Hopkins M, King N, Näslund E and Blundell JE 2013 Resting metabolic rate is associated with hunger, self-determined meal size, and daily energy intake and may represent a marker for appetite. *The American Journal of Clinical Nutrition* 97: 7-14. https://doi.org/ 10.3945/ajcn.111.029975

Cooper MD and Wrathall JHM 2010 Assurance schemes as a tool to tackle genetic welfare problems in broilers. *Animal Welfare* 19(S): 51-56

Council Directive 2008/120/EC 2008 Council Directive 2008/120/EC of 18th December 2008 laying down minimum standards for the protection of pigs. http://data.europa.eu /eli/dir/2008/120/oj

Danish Pig Research Centre (PRC) 1999 Annual report. PRC: Copenhagen, Denmark. http://www.pigresearchcentre.dk /About%20us/Annual%20reports.aspx

Dawkins MS 2008 The science of animal suffering. *Ethology* 114: 937-945. https://doi.org/10.1111/j.1439-0310.2008.01557.x

Dawkins MS and Layton R 2012 Breeding for better welfare: genetic goals for broiler chickens and their parents. *Animal Welfare* 21(2): 147-155. https://doi.org/10.7120/09627286.21.2.147

D'Eath RB, Jarvis S, Baxter EM and Houdijk J 2018 Mitigating hunger in pregnant sows. In: Spinka M (ed) Advances in Pig Welfare pp 199-234. Elsevier: London, UK. http://dx.doi.org/ 10.1016/B978-0-08-101012-9.00007-1

D'Eath RB, Tolkamp BJ, Kyriazakis I and Lawrence AB 2009 'Freedom from hunger' and preventing obesity: the animal welfare implications of reducing food quantity or quality. *Animal Behaviour* 77: 275-288. https://doi.org/10.1016/j.anbehav.2008.10.028

De Leeuw JA, Bolhuis JE, Bosch G and Gerrits WJJ 2008 Effects of dietary fibre on behaviour and satiety in pigs. *Proceedings* of the Nutrition Society 67: 334-342. https://doi.org /10.1017/S002966510800863X

De Leeuw JA and Ekkel ED 2004 Effects of feeding level and the presence of a foraging substrate on the behaviour and stress physiological response of individually housed gilts. *Applied Animal Behaviour Science* 86: 15-25. https://doi.org/10.1016 /j.applanim.2003.12.004

Jensen MB, Pedersen LJ, Theil PK and Bach Knudsen KE 2015 Hunger in pregnant sows: Effects of a fibrous diet and free access to straw. *Applied Animal Behaviour Science* 171: 81-87. https://doi.org/10.1016/j.applanim.2015.08.011

Lawrence AB, Appleby MC and Macleod HA 1988 Measuring hunger in the pig using operant-conditioning: the effect of food restriction. *Animal Production* 47: 131-137 https://doi.org/10.1017/S0003356100037132

Marchant JN, Mendl MT, Rudd AR and Broom DM 1995 The effect of agonistic interactions on the heart rate of grouphoused sows. Applied Animal Behaviour Science 46: 49-56. http://dx.doi.org/10.1016/0168-1591(95)00636-2

Meunier-Salaün MC and Bolhuis JE 2015 High-fibre feeding in gestation. In: Farmer C (ed) *The Gestating and Lactating Sow* pp 95-116. Wageningen Academic Publishers: Wageningen, The Netherlands. https://doi.org/10.3920/978-90-8686-803-2 5

Meunier-Salaün MC, Edwards SA and Robert S 2001 Effect of dietary fibre on the behaviour and health of the restricted fed sow. *Animal Feed Science and Technology* 90: 53-69. https://doi.org/10.1016/S0377-8401(01)00196-1

Miller NE 1955 Shortcomings of food consumption as a measure of hunger: results from other behavioral techniques. Annals of the New York Academy of Sciences 63: 141-143. https://doi.org/ 10.1111/j.1749-6632.1955.tb36553.x

Moustsen VA, Lahrmann HP, and D'Eath RB 2011 Relationship between size and age of modern hyper-prolific crossbred sows. *Livestock Science* 141: 272-275. https://doi.org/ 10.1016/j.livsci.2011.06.008

Muirhead MR and Alexander TJL 1997 Managing Pig Health: A Reference for the Farm. 5M: Sheffield, UK. http://www.5mbooks.com/managing-pig-health-a-reference-forthe-farm-2nd-edition.html

162 Read et al

Petherick JC and Blackshaw A 1989 A note on the effect of feeding regime on the performance of sows housed in a novel group-housing system. *Animal Production* 49: 523-526. https://doi.org/10.1017/S0003356100032748

SEGES Danish Pig Research Centre 2017 Annual report. SEGES: Copenhagen, Denmark. http://www.pigresearchcentre.dk /About%20us/Annual%20reports.aspx

Souza da Silva C, Bolhuis JE, Gerrits WJJ, Kemp B and van den Borne JJGC 2013 Effects of dietary fibers with different fermentation characteristics on feeding motivation in adult female pigs. *Physiology & Behavior 110-111*: 148-157. https://doi.org/10.1016/j.physbeh.2013.01.006 **Terlouw EMC, Lawrence AB and Ilius AW** 1991 Influences of feeding level and physical restriction on development of stereo-typies in sows. *Animal Behaviour* 42: 981-991. https://doi.org/10.1016/S0003-3472(05)80151-4.

VSN International 2015 GenStat for Windows 16th Edition. VSN International: Hemel Hempstead, UK

Whittemore CT, Fraser D and Darroch RL 1977 Aspects of ingestive behaviour which may influence the productivity of piglets and sows. *British Veterinary Journal 133*: 100. https://doi.org/10.1016/S0007-1935(17)34193-3

^{© 2020} Universities Federation for Animal Welfare