

Natural convection in a vertical channel. Part 2. Oblique solutions and global bifurcations in a spanwise-extended domain

Zheng Zheng¹, Laurette S. Tuckerman²,[†] and Tobias M. Schneider¹

¹Emergent Complexity in Physical Systems Laboratory (ECPS), École Polytechnique Fédérale de Lausanne, CH 1015 Lausanne, Switzerland

²Physique et Mécanique des Milieux Hétérogènes (PMMH), CNRS, ESPCI Paris, PSL University, Sorbonne Université, Université de Paris, 75005 Paris, France

(Received 27 March 2024; revised 8 August 2024; accepted 1 September 2024)

Vertical thermal convection is a non-equilibrium system in which both buoyancy and shear forces play a role in driving the convective flow. Beyond the onset of convection, the driven dissipative system exhibits chaotic dynamics and turbulence. In a three-dimensional domain extended in both the vertical and the transverse dimensions, Gao et al. (Phys. Rev. E, vol. 97, 2018, 053107) have observed a variety of convection patterns which are not described by linear stability analysis. We investigate the fully nonlinear dynamics of vertical convection using a dynamical-systems approach based on the Oberbeck-Boussinesq equations. We compute the invariant solutions of these equations and the bifurcations that are responsible for the creation and termination of various branches. We map out a sequence of local bifurcations from the laminar base state, including simultaneous bifurcations involving patterned steady states with different symmetries. This atypical phenomenon of multiple branches simultaneously bifurcating from a single parent branch is explained by the role of D_4 symmetry. In addition, two global bifurcations are identified: first, a homoclinic cycle from modulated transverse rolls and second, a heteroclinic cycle linking two symmetry-related diamond-roll patterns. These are confirmed by phase space projections as well as the functional form of the divergence of the period close to the bifurcation points. The heteroclinic orbit is shown to be robust and to result from a 1:2 mode interaction. The intricacy of this bifurcation diagram highlights the essential role played by dynamical systems theory and computation in hydrodynamic configurations.

Key words: convection in cavities, bifurcation, pattern formation

† Email address for correspondence: laurette@pmmh.espci.fr

© The Author(s), 2024. Published by Cambridge University Press. This is an Open Access article, distributed under the terms of the Creative Commons Attribution licence (http://creativecommons.org/ licenses/by/4.0), which permits unrestricted re-use, distribution and reproduction, provided the original article is properly cited.

1. Introduction

Vertical convection, in which a layer of fluid is confined between two vertical plates maintained at different temperatures, is relevant for industrial applications, including the control of insulation properties of double-glazed windows. Vertical convection also serves as a model system in the geophysical context to describe convectively driven flows in the Earth, the ocean and the atmosphere. Moreover, vertical convection is a fundamental hydrodynamics problem in its own right, as a prototype for studying pattern formation mechanisms within spatially extended driven dissipative nonlinear out-of-equilibrium systems. In our companion paper Zheng, Tuckerman & Schneider (2024), we studied a domain in which the transverse (or spanwise) direction was taken to be of the same length as the distance between the plates (the wall-normal direction), with the vertical dimension (parallel to gravity) chosen large compared with both. Consequently, flow patterns are primarily two-dimensional (2-D), with variations predominantly in the vertical and wall-normal direction. Here, we will consider an extended three-dimensional (3-D) geometry, in which the transverse and vertical dimensions are both large compared with the inter-plate spacing and, thus, flow patterns vary in two extended directions.

We begin by briefly surveying 3-D numerical investigations of vertical convection. Chait & Korpela (1989), Henry & Buffat (1998) and Xin & Le Quéré (2002) analysed the instability of 2-D nonlinear flow (transverse rolls) to 3-D perturbations in order to determine when and whether the flow could be assumed to be 2-D. In Rayleigh–Bénard convection, the stability thresholds in Rayleigh number (*Ra*), Prandtl number (*Pr*) and 2-D roll wavelength delimit a volume that is called the Busse balloon (Busse 1978), named after the researcher who has been at the forefront of pattern formation research in Rayleigh–Bénard convection. Busse later also transferred his analysis to vertical convection. Using the approximation (corresponding to infinite thermal diffusivity) that the temperature retains its linear conductive profile, Nagata & Busse (1983) computed a fully nonlinear 3-D solution which is probably the diamond roll state (FP2) to be described in § 3. Such 3-D solutions have sometimes been termed tertiary solutions, whereas the laminar and 2-D transverse roll solutions are called primary and secondary, respectively. Clever & Busse (1995) extended the computation of 3-D solutions to Pr = 0.71, corresponding to convection in air, the case we study in this paper.

Gao *et al.* (2013, 2015, 2018) combined linear and weakly nonlinear theory as well as direct numerical simulations (DNS) to study the 3-D flow. Gao *et al.* (2013, 2015) studied the equilibria and periodic orbits in a computational domain of size $[L_x, L_y, L_z] = [1, 1, 10]$, the same domain we consider in our companion paper Zheng *et al.* (2024). In order to study secondary instabilities in the transverse direction of the 2-D steady rolls, Gao *et al.* (2018) computed their linear stability. Their analysis showed two types of instabilities, with spanwise wavelengths of about four and eight. They consequently extended the spanwise length of the domain from unity to $L_y = 8$ to capture both instabilities are close, motivating them to decrease L_z from 10 to 9 in order to study the competition between both instabilities destabilising 2-D rolls. Like a spanwise domain size of $L_z = 10$, a domain with $L_z = 9$ also accommodates four co-rotating rolls in the primary instability of the base state and is large enough to allow interactions between rolls. Cimarelli & Angeli (2017) and Cingi, Cimarelli & Angeli (2021) unsuccessfully attempted to explain the results of Gao *et al.* (2013, 2018) from a bifurcation-theoretic point of view.

In this paper, we study vertical convection in air (Pr = 0.71) in the configuration $[L_x, L_y, L_z] = [1, 8, 9]$. Similarly to the approach described in Zheng *et al.* (2024), we

extend previous studies by Gao *et al.* (2018) that were based primarily on time-stepping by using numerical continuation and stability analysis. This unravels the bifurcation-theoretic origins of complex flows and the connections between them. This approach of explaining patterns and their dynamics in terms of equilibria and periodic orbits has been applied successfully to inclined layer convection where fascinating convection patterns were previously observed in DNS and experimentally by Daniels, Plapp & Bodenschatz (2000). Through a numerical bifurcation analysis, Reetz & Schneider (2020) and Reetz, Subramanian & Schneider (2020) identified the invariant solutions underlying most of the patterns and constructed bifurcation diagrams connecting them. These invariant solutions capture key features and dynamics of the observed patterns and the bifurcation diagrams reveal their origin. Here, we follow the same strategy to explain flow patterns in vertical convection in a somewhat larger domain.

Using parametric continuation techniques that can follow states irrespective of their stability, we describe the discovery of three new branches of steady states, which, together with those observed by Gao *et al.* (2018) via time integration, brings the number of branches observed thus far to six. Several of these new states bifurcate simultaneously, at the same value of the control parameter, despite not being related by symmetry. We have shown that this otherwise non-generic phenomenon is explained by the fact that the parent branches have D_4 symmetry; see Swift (1985), Knobloch (1986), Chossat & Iooss (1994), Bergeon, Henry & Knobloch (2001) and Reetz *et al.* (2020). In our geometry, D_4 symmetry leads to simultaneous bifurcations to states that are aligned with respect to the transverse and vertical directions, and others which are diagonal with respect to them. Competition between aligned and diagonal states is also seen in two periodic orbits (observed by Gao *et al.* 2018), that consist of diagonal excursions from states which are more aligned. We have also discovered two new periodic orbits.

Most of the steady states and periodic orbits that we have identified are unstable. While these are not directly observed in time-dependent simulations, following unstable branches is essential for understanding the origin of stable states and for constructing a bifurcation diagram unifying the solutions to a problem. Moreover, unstable states play the role of way-stations, near which chaotic or turbulent trajectories spend much of their time. These are believed to form the core structures supporting weakly turbulent dynamics. Among the unstable periodic orbits that may influence trajectories of a fluid-dynamical system, we have discovered some whose branches terminate in global bifurcations, leading to their disappearance. Although there have been a number of computations of global bifurcations in hydrodynamic systems (Tuckerman & Barkley 1988; Prat, Mercader & Knobloch 2002; Millour, Labrosse & Tric 2003; Nore *et al.* 2003; Abshagen *et al.* 2005; Bordja *et al.* 2010; Bengana & Tuckerman 2019; Reetz *et al.* 2020), we are not aware of previous calculations of heteroclinic or homoclinic cycles in vertical convection.

The remainder of this article is organised as follows. In § 2 we summarise the key numerical methods used in our research which are already presented in detail in Zheng *et al.* (2024). The results from the bifurcation analysis are presented in § 3 for fixed points and in § 4 for periodic orbits. Concluding remarks and future research directions are outlined in § 5.

2. System and methods

We refer the reader to Reetz (2019), Reetz & Schneider (2020), Reetz *et al.* (2020), and Zheng *et al.* (2024) for detailed descriptions of the numerical methods used in the research. Here, we only summarise the key points.

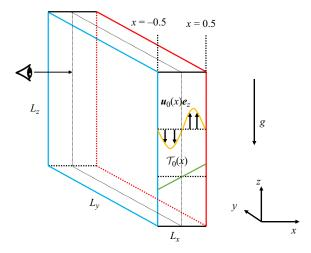


Figure 1. Schematic of the vertical convection configuration approximating $[L_x, L_y, L_z] = [1, 8, 9]$. The flow is bounded between two walls in *x* direction at x = 0.5 where the flow is heated and at x = -0.5 where the flow is cooled. The domain is periodic in *y* and *z* directions. Most of the visualisations that we present are taken on the *y*–*z* midplane at x = 0 outlined by the dotted lines, and they are visualised in the direction of negative to positive *x*, as indicated by the eye and arrow. The laminar velocity and temperature are shown as the orange and green curves, respectively.

2.1. The DNS of vertical convection

The vertical convection system is studied numerically by performing DNS with the ILC extension module of the Channelflow 2.0 code (Gibson *et al.* 2021), to solve the non-dimensionalised Oberbeck–Boussinesq equations

$$\frac{\partial \boldsymbol{u}}{\partial t} + (\boldsymbol{u} \cdot \boldsymbol{\nabla})\boldsymbol{u} = -\boldsymbol{\nabla}\boldsymbol{p} + \left(\frac{Pr}{Ra}\right)^{1/2} \boldsymbol{\nabla}^2 \boldsymbol{u} + \mathcal{T}\boldsymbol{e}_z, \qquad (2.1a)$$

$$\frac{\partial \mathcal{T}}{\partial t} + (\boldsymbol{u} \cdot \boldsymbol{\nabla}) \mathcal{T} = \left(\frac{1}{Pr Ra}\right)^{1/2} \boldsymbol{\nabla}^2 \mathcal{T}, \qquad (2.1b)$$

$$\nabla \cdot \boldsymbol{u} = \boldsymbol{0}, \tag{2.1c}$$

in a vertical channel, with periodic boundary conditions in y and z, shown in figure 1. The boundary conditions in x at the two walls are of Dirichlet type:

$$u(x = \pm 0.5) = 0, \quad \mathcal{T}(x = \pm 0.5) = \pm 0.5.$$
 (2.2*a*,*b*)

Supplementary integral constraints are necessary in the periodic directions; we set the mean pressure gradient to zero in both y and z. The laminar solution, illustrated in figure 1, is

$$\boldsymbol{u}_0(x) = \frac{1}{6} \sqrt{\frac{Ra}{Pr}} \left(\frac{1}{4}x - x^3\right) \boldsymbol{e}_z, \qquad (2.3a)$$

$$T_0(x) = x, \tag{2.3b}$$

$$p_0(x) = \Pi, \tag{2.3c}$$

with arbitrary pressure constant Π .

1000 A29-4

The governing equations and boundary conditions are discussed in our companion paper Zheng *et al.* (2024). The only aspect which differs here is the domain size: instead of the narrow domain $[L_x, L_y, L_z] = [1, 1, 10]$ with one extended direction studied in Gao *et al.* (2013), here we study the 3-D computational domain $[L_x, L_y, L_z] = [1, 8, 9]$ of Gao *et al.* (2018). This domain has two extended directions and is illustrated in figure 1. This domain is spatially discretised by $[N_x, N_y, N_z] = [31, 96, 96]$ Chebychev–Fourier–Fourier modes.

2.2. Symmetries and computation of invariant solutions

We often refer to the symmetries of our system, the group S_{VC} , which is generated by reflection in y, combined reflection of x, z and temperature T, and translation in y and z:

$$\pi_{v}[u, v, w, \mathcal{T}](x, y, z) \equiv [u, -v, w, \mathcal{T}](x, -y, z), \qquad (2.4a)$$

$$\pi_{xz}[u, v, w, \mathcal{T}](x, y, z) \equiv [-u, v, -w, -\mathcal{T}](-x, y, -z),$$
(2.4b)

$$\tau(\Delta y, \Delta z)[u, v, w, \mathcal{T}](x, y, z) \equiv [u, v, w, \mathcal{T}](x, y + \Delta y, z + \Delta z),$$
(2.4c)

stated more compactly as $S_{VC} \equiv \langle \pi_y, \pi_{xz}, \tau(\Delta y, \Delta z) \rangle \sim [O(2)]_y \times [O(2)]_{x,z}$. The groups we use are Z_n , the cyclic group of *n* elements, D_n , the cyclic group of *n* elements together with a non-commuting reflection, and O(2), the group of all rotations together with a non-commuting reflection. Here $[O(2)]_y$ refers to reflections and translations in *y*, as in (2.4a) and (2.4c), respectively, whereas $[O(2)]_{xz}$ refers to reflections in (\mathcal{T}, x, z) as in (2.4b) and translations in *z* as in (2.4c), a convention that we use in the rest of the paper where possible. Note that the generators of a group are non-unique, as is the decomposition into direct products (indicated by \times).

We adopt the shooting-based matrix-free Newton method implemented in Channelflow 2.0 to compute invariant solutions. The only difference with respect to our description in Zheng *et al.* (2024) arises from the presence here of homoclinic and heteroclinic orbits. Although the Newton method can converge with one shot in most of the cases (provided that the initial guess is sufficiently close to the solution), the multi-shooting method (Sánchez & Net 2010; van Veen, Kawahara & Atsushi 2011) is required in order to converge orbits with long periods (typically T > 300 in our case) that are close to a global bifurcation point and very unstable orbits. For these periodic orbits, we employ the multi-shooting method with at most six shots.

To characterise the stability of a solution, its leading eigenvalues and eigenvectors for fixed points, or Floquet exponents and Floquet modes for periodic orbits, are determined by Arnoldi iterations. When solutions have symmetries, the resulting linear stability problem has the same symmetries, leading to multiple eigenvectors sharing the same eigenvalues. In such cases, we choose the eigenvectors appropriate to our analysis either by subtracting two nonlinear flow fields along a trajectory or branch, or by imposing symmetries.

2.3. Order parameter and flow visualisation

Once an equilibrium or time-periodic solution is converged, parametric continuation in Rayleigh number is performed to construct bifurcation diagrams. Solutions are represented via the L_2 -norm of their temperature deviation $\theta \equiv T - T_0$. Branches of fixed points are represented by curves showing $||\theta||_2$ as a function of Ra; for periodic orbits, the maximum and minimum of $||\theta||_2$ along an orbit are plotted. The flows are visualized via their temperature deviation fields θ on the y-z plane at x = 0 and on the x-z plane at y = 4. The thermal energy input I due to buoyancy and the dissipation D due to viscosity are used to plot phase portraits.

3. Fixed points

We begin by noting that the numbering used for fixed points and for periodic orbits applies only to this paper; except for FP1, the fixed points and periodic orbits here are not the same as those in Zheng *et al.* (2024).

3.1. Three known fixed points: FP1–FP3

Gao *et al.* (2018) observed three fixed points in the domain $[L_x, L_y, L_z] = [1, 8, 9]$ and presented visualisations and Fourier decompositions of them. These states have been recomputed here and their flow structures are shown in figures 2(b)-2(d). In this work, we identify the bifurcations that create and destroy these states and construct a bifurcation diagram that includes stable and unstable branches. As presented in the bifurcation diagram in figure 2(a), the laminar base flow is stable until Ra = 5707, where the first fixed point, FP1, bifurcates. As in Zheng et al. (2024), FP1 is called 2-D or transverse rolls. This state contains four spanwise (y)-independent co-rotating convection rolls, and is shown in figures 2(b) and 3(a). Cingi *et al.* (2021) have reported bistability between the base flow and 2-D rolls in several Rayleigh-number ranges, but their interpretation contradicts the results obtained here and also those reported by Gao et al. (2018). In particular, Cingi et al. (2021) find the laminar flow to be bistable with 2-D rolls (FP1) over the Rayleigh number range of [5708, 7000]. We believe this reported bistability to be spurious, and to almost certainly result from the use by Cingi et al. (2021) of a time-stepping code to simulate a weakly unstable state without monitoring the growth or decay of perturbations nor a complementary linear stability analysis.

Fixed point FP1 loses stability at Ra = 6056 via a circle pitchfork bifurcation that breaks the y translation symmetry $\tau(\Delta y, 0)$ and creates FP2, shown in figures 2(c) and 3(b). We refer to these as diamond rolls, whereas Gao *et al.* (2018) called them wavy rolls. Fixed point FP2 results from the subharmonic varicose instability of FP1, which was discussed in Subramanian *et al.* (2016) and Reetz *et al.* (2020). FP2 undergoes subcritical pitchfork bifurcations at Ra = 6058.5, so that its stability range is only [6056, 6058.5]. The time-dependent simulations of Cingi *et al.* (2021) did not detect FP2. In contrast, Gao *et al.* (2018) observed FP2 as a transient at Ra = 6100 and computed its threshold via a linear stability analysis. Clever & Busse (1995) computed a state resembling FP2 by means of a steady-state calculation. (Their threshold of about $Ra \approx 6295$ can perhaps be attributed to a lack of spatial resolution available in 1995.)

The bifurcation from FP2 creates FP3, which Gao *et al.* (2018) call thinning rolls. Initially unstable, FP3 is stabilised by a saddle-node bifurcation at Ra = 6008.5. At higher Rayleigh number, FP3 undergoes two additional saddle-node bifurcations at Ra = 6265.8 and Ra = 6209.56. As pointed out by Gao *et al.* (2018), FP3 can have either of two possible diagonal orientations. Figure 2(*d*) shows one of the two cases: the slightly wider red portions are located along a diagonal joining the top left with the bottom right.

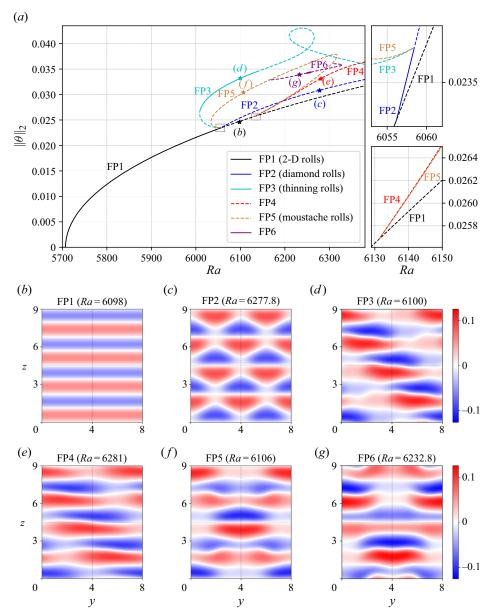
The symmetry (isotropy) groups of FP1-FP3 are

FP1:
$$\langle \pi_y, \tau(\Delta y, 0), \pi_{xz}, \tau(0, L_z/4) \rangle \sim [O(2)]_y \times [D_4]_{xz};$$

FP2: $\langle \pi_y, \tau(L_y/2, 0), \pi_{xz}, \tau(0, L_z/2), \tau(L_y/4, -L_z/4) \rangle \sim D_2 \times D_4;$
FP3: $\langle \pi_y \pi_{xz}, \tau(L_y/4, -L_z/4) \rangle \sim D_4.$

$$(3.1)$$

Note that $\tau(L_y/4, -L_z/4) = \tau(L_y/4, 3L_z/4)$, and that the symmetry groups for FP2 and FP3 cannot be divided into those related to y and those related to x, z. The bifurcation from FP2 \rightarrow FP3 breaks the D_4 symmetry of FP2.



Natural convection in a vertical channel. Part 2

Figure 2. Bifurcation diagram (*a*) and flow structures visualised via the temperature field on the *y*–*z* plane at x = 0 (*b*–*g*) of six equilibria in domain [L_x , L_y , L_z] = [1, 8, 9]. The diagram shows two supercritical pitchfork bifurcations, one from the base state to FP1 (*b*) and another one from FP1 to FP2 (*c*). Fixed point FP3 (*d*) bifurcates from FP2 in a subcritical pitchfork bifurcation. The unstable FP4 (*e*) bifurcates supercritically from FP1. The unstable FP5 branch (*f*) bifurcates at one end subcritically from FP2, and at the another end supercritically from FP1. FP3 and FP5 bifurcate together from FP2, whereas FP4 and FP5 bifurcate together from FP1. Two small grey rectangles surround these two simultaneous bifurcations, which are also shown in the enlarged diagrams on the right. On the lower enlarged diagram, the dashed red and brown lines are distinct, but too close to one another to be distinguished. FP6 bifurcates from FP5 in two supercritical pitchfork bifurcations and it connects FP5 at two Rayleigh numbers. In (*a*), solid and dashed curves signify stable and unstable states, respectively. The ranges over which FP1, FP2, FP3 and FP6 are stable are [5707, 6056], [6056, 6058.5], [6008.5, 6140] and [6251.4, 6257.6], respectively. The stars in (*a*) indicate the locations of the visualisations of (*b*–*g*). Fixed points FP1–FP3 are discussed in Gao *et al.* (2018) whereas FP4–FP6 are newly identified in this work. Other branches of equilibria exist, which we have not followed nor shown on this diagram. Flow visualisations on the *x*–*z* plane are shown in figure 3.

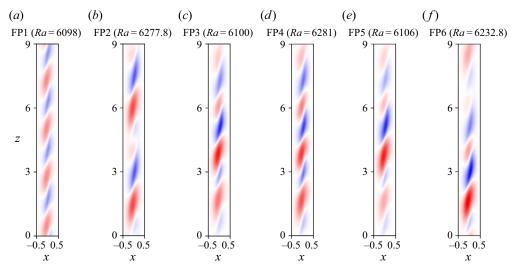


Figure 3. Flow visualisation complementary to figures 2(b-g): FP1–FP6 visualised via the temperature field on the *x*–*z* plane at *y* = 4. The same colour bar is used as in figures 2(b)-2(g).

3.2. Three new fixed points: FP4–FP6

We have also found three new branches of fixed points, FP4–FP6. Figure 2(*a*) shows that there is a supercritical pitchfork bifurcation at Ra = 6131, at which FP4 and FP5 bifurcate simultaneously from FP1. Both FP4 and FP5 are unstable along their entire branches. (The enlarged diagram on the bottom right of figure 2(*a*) contains two distinct dashed red and brown lines which are too close to be distinguished.) Since FP1 is *y*-independent and FP4 and FP5 are not, these are circle pitchfork bifurcations, yielding FP4 and FP5 states of any phase in *y*. Fixed point FP4, shown in figures 2(*e*) and 3(*d*), shares with FP3 a diagonal orientation. Fixed point FP4 also consists of rolls with a slight wavy modulation along the *y* direction, but this modulation is weaker than that of FP3. FP4 plays an essential role in one of the global bifurcations that we discuss in § 4.1.2.

The FP5 branch (which we refer to occasionally as the moustache branch) is shown in figures 2(f) and 3(e). After bifurcating from FP1, the FP5 branch undergoes saddle-node bifurcations at Ra = 6317.5 and Ra = 6034, towards decreasing and increasing Rayleigh number, respectively, and finally terminates at Ra = 6058.5 by meeting FP2 in a subcritical pitchfork bifurcation. This is not a circle pitchfork bifurcation, since the diamond branch FP2 is also y-dependent; four possible FP5 branches emanate from FP2, related to one another by translations in y and in z. (Fixed point FP3 is also created at Ra = 6058.5, in another simultaneous bifurcation that is discussed in § 3.3.) Thus, two routes connect FP1 to FP5: one route is a single circle pitchfork bifurcation and a second route is a circle pitchfork bifurcation from FP1 to FP2 followed by an ordinary pitchfork bifurcation from FP2 to FP5. The bifurcation from FP1 to FP2 breaks y invariance whereas that from FP2 to FP5 breaks the fourfold translation symmetry $\tau (L_y/4, -L_z/4)$.

The last new equilibrium, FP6, shown in figures 2(g) and 3(f), is created from FP5 at Ra = 6164.3 in a supercritical pitchfork bifurcation, inheriting the instability of FP5 at the bifurcation point. Fixed point FP6 becomes stable, but only over a very short range $Ra \in [6251.4, 6257.6]$, indicated by the slight thickening of the branch in figure 2(a). (We do not discuss or show in figure 2(a) the new branches that necessarily emanate from the stabilising bifurcation at Ra = 6251.4, nor the numerous other branches created

at points at which the real part of an eigenvalue crosses zero. The bifurcation at Ra = 6257.6 is discussed in §4.4.) FP6 then undergoes a saddle-node bifurcation at Ra = 6329 before terminating at the FP5 branch at Ra = 6305.8 in another supercritical pitchfork bifurcation.

The symmetry groups of these states are

FP4:
$$\langle \pi_{y}\pi_{xz}, \tau(L_{y}/4, -L_{z}/4) \rangle \sim D_{4};$$

FP5: $\langle \pi_{y}, \pi_{xz}, \tau(L_{y}/2, L_{z}/2) \rangle \sim [Z_{2}]_{y} \times [Z_{2}]_{xz} \times Z_{2};$
FP6: $\langle \pi_{y}, \pi_{xz}\tau(L_{y}/2, 0) \rangle \sim [Z_{2}]_{y} \times Z_{2}.$

$$(3.2)$$

Fixed point FP1 is homogeneous in y and the states which branch from it, directly or indirectly, are FP2 with a y periodicity of $L_y/2 = 4$, and FP3, FP4, FP5 and FP6 with y-periodicity $L_y = 8$. This sets the stage for 1:2 mode interaction, as analysed in detail by Armbruster, Guckenheimer & Holmes (1988), one of whose consequences is a robust heteroclinic cycle to be discussed in § 4.2.3.

3.3. Two simultaneous bifurcations

The two enlarged bifurcation diagrams on the right of figure 2(a) depict bifurcations at which two qualitatively different branches with different symmetries are created simultaneously. Fixed points FP3 and FP5 bifurcate simultaneously from FP2 at Ra = 6058.5, and FP4 and FP5 bifurcate simultaneously from FP1 at Ra = 6131. These simultaneous bifurcations can be explained by the same D_4 scenario that is discussed in detail in Zheng *et al.* (2024). We repeat here the normal form corresponding to bifurcation in the presence of D_4 symmetry:

$$\dot{p} = (\mu - ap^2 - bq^2)p,$$
 (3.3a)

$$\dot{q} = (\mu - bp^2 - aq^2)q.$$
 (3.3b)

The dynamical system (3.3) has the non-trivial solutions

$$p = \pm \sqrt{\mu/a} \quad q = 0, \tag{3.4a}$$

$$p = 0 \quad q = \pm \sqrt{\mu/a},\tag{3.4b}$$

$$p = \pm \sqrt{\mu/(a+b)}$$
 $q = \pm \sqrt{\mu/(a+b)},$ (3.4c)

$$p = \pm \sqrt{\mu/(a+b)} \quad q = \mp \sqrt{\mu/(a+b)}, \tag{3.4d}$$

i.e. two classes of solutions, (3.4a)–(3.4b), which we call here the diagonal solutions, and (3.4c)–(3.4d), which we call here the rectangular solutions, for reasons which figure 4 makes clear. The diagonal solutions are related to one another by symmetry, as are the rectangular ones, but the diagonal solutions are not related by symmetry to the rectangular solutions.

We begin by explaining the simultaneous bifurcation from FP2. The symmetry group D_4 of FP2 is generated by the translation operator $\tau (L_y/4, -L_z/4)$ together with either of the reflection operators, π_y or π_{xz} . Fixed point FP2 is invariant under any product of these operations. In the model (3.3), FP2 corresponds to the trivial solution p = q = 0 from which the other solutions bifurcate.

When FP2 loses stability at Ra = 6058.5, a real eigenvalue $\lambda_{1,2}$ crosses the imaginary axis. This double eigenvalue has a 2-D eigenspace, spanned by any two of its linearly



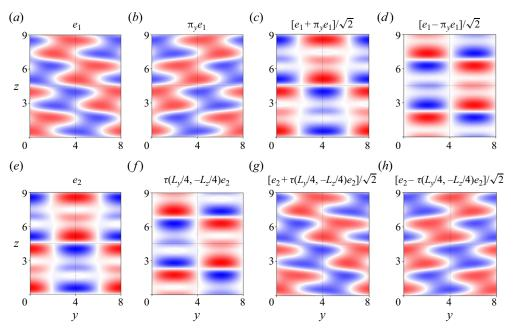


Figure 4. (a) Eigenvector e_1 responsible for FP2 \rightarrow FP3 bifurcation (obtained by subtracting FP2 at Ra = 6058.5 from FP3 at Ra = 6056) and (b) its y-reflected version $\pi_y e_1$. (c,d) Superpositions ($e_1 \pm \pi_y e_1$)/ $\sqrt{2}$. (e) Eigenvector e_2 responsible for FP2 \rightarrow FP5 bifurcation (obtained by subtracting FP2 at Ra = 6058.5 from FP5 at Ra = 6056) and (f) its quarter-diagonal translation $\tau (L_y/4, -L_z/4)e_2$. (g,h) Superpositions ($e_2 \pm \tau (L_y/4, -L_z/4)e_2$)/ $\sqrt{2}$. All eigenvectors are visualised via the temperature field on the y-z plane at x = 0. The same colour bar is used in all plots.

independent eigenvectors. Figure 4(*a*) shows the eigenvector e_1 of FP2 giving rise to state FP3 shown in figure 2(*d*), whereas figure 4(*b*) shows its *y*-reflection, $\pi_y e_1$. Since π_y belongs to the symmetry group of FP2, $\pi_y e_1$ is also an eigenvector of FP2, as is any superposition of e_1 and $\pi_y e_1$. The diagonal solution (3.4*a*) represents FP3 which arises from eigenvector e_1 . Solution (3.4*b*) represents FP3' $\equiv \pi_y$ FP3, whose diagonal is reversed and which arises from eigenvector $\pi_y e_1$. The amplitudes of e_1 and $\pi_y e_1$ are represented in the model (3.3) by variables *p* and *q*:

$$FP3 = FP2 + p(t)e_1 + q(t)\pi_v e_1.$$
(3.5)

The eigenvector e_2 of FP2 leading to state FP5 is shown in figure 4(e). Eigenvector e_2 turns out to be identical to the equal superposition of e_1 and $\pi_y e_1$, as shown in figure 4(c). This is a manifestation of the fact that, in the model (3.3), the rectangular solutions (3.4c) and (3.4d) contain equal amplitudes of p and q. The shifted eigenvector $\tau(L_y/4, -L_z/4)e_2$ leads to FP5' $\equiv \tau(L_y/4, -L_z/4)FP5$; its superposition with e_2 produces e_1 . Indeed, in the model (3.3), equal superpositions of rectangular solutions of types (3.4c) and (3.4d) produce the diagonal solutions of types (3.4a) and (3.4b). (Figures 4(d) and 4(h) are also eigenvectors of FP2, identical to figures 4(f) and 4(b), respectively.) In figure 4, the eigenvectors have been approximated by subtracting FP2 from FP3 and from FP5 just beyond the bifurcation point (Ra = 6058.5 for FP2 and Ra = 6056 for FP3 and FP5). This selects the appropriate choices out of the multitude of eigenvectors of the highly symmetric FP2.

Just as solutions (3.4c) and (3.4d) are not related to solutions (3.4a) or (3.4b) by any symmetry operation, FP5 cannot be produced by a symmetry transformation from FP3.

In addition, figure 2(a) makes it clear that branches FP3 and FP5 behave differently, with a different global temperature norm and different saddle-node bifurcations.

We turn now to the simultaneous bifurcations of FP4 and FP5 from FP1 at Ra = 6131. The symmetries of FP1 are generated by reflection and translation in y together with reflection in (x, z) and fourfold translation in z, i.e. $[O(2)]_{y} \times [D_{4}]_{xz}$. We again compute the eigenvectors of FP1 responsible for these two bifurcations. Taking symmetry transformations and superpositions, we obtain the eigenvector responsible for FP5 (FP4) as the equal superposition of the eigenvector responsible for FP4 (FP5) with a symmetry-transformed version of it. Interestingly, the eigenvectors responsible for the simultaneous bifurcation from FP1 \rightarrow (FP4, FP5) at Ra = 6131 are very similar to those responsible for the simultaneous bifurcation from FP2 \rightarrow (FP3, FP5) at Ra = 6058.5. This can be explained as follows. The two simultaneous bifurcations occur at Rayleigh numbers which are close to each other and to Ra = 6056, at which FP2 is formed via a supercritical circle pitchfork bifurcation from FP1. Fixed point FP2 inherits the spectrum of FP1, with the exception of the double eigenvalue responsible for the circle pitchfork. (Just above Ra = 6056, this double eigenvalue becomes positive for FP1, whereas it splits into a zero and negative eigenvalue for FP2.) The other eigenvectors and eigenvalues of FP2 at Ra = 6058.5 are close to those of FP1 at Ra = 6131, including those shown in figure 4 which cause the simultaneous bifurcations. We do not show the eigenvectors of FP1 to avoid repetition.

It has been known since the mid-1980s (Swift 1985) that D_4 symmetry leads to the simultaneous creation of non-symmetry-related branches. This has been applied to a number of situations, such as the simultaneous creation of standing and traveling waves (Knobloch 1986; Borońska & Tuckerman 2006; Reetz *et al.* 2020). The application most relevant here is that of counter-rotating Taylor–Couette flow, in which spirals were first described in the classic paper by Taylor (1923). The superposition of spirals of opposite helicity leads to a state called ribbons, much as the superposition of diagonal states produces the rectangular states in the current study. Exceptionally, ribbons were first predicted mathematically (Demay & Iooss 1984; Chossat & Iooss 1994), setting off a quest to observe them experimentally, which was finally achieved by Tagg *et al.* (1989).

4. Periodic orbits

In this section, we explore four periodic orbits, PO1–PO4. Periodic orbits PO1–PO3 are created by a sequence of local bifurcations (i.e. bifurcations associated with a change in the real part of one or more eigenvalues/Floquet exponents): FP3 \rightarrow PO1 \rightarrow PO2 \rightarrow PO3. PO1 and PO2 disappear in a global homoclinic and heteroclinic bifurcation, respectively, whereas the termination of PO3 is not discussed in this work. Periodic orbit PO4 bifurcates from and terminates on FP6 via Hopf bifurcations. The bifurcation diagram of figure 5(*a*) shows the six equilibria discussed in § 3 and the four periodic orbits to be discussed, whereas the periods of the limit cycles are shown in figure 5(*b*).

4.1. First periodic orbit (PO1)

4.1.1. Creation of PO1: Hopf bifurcation

Produced by a subcritical pitchfork bifurcation from FP2, FP3 is unstable at onset, but is stabilised by a saddle-node bifurcation at Ra = 6008.5 and then loses stability again at Ra = 6140 via a supercritical Hopf bifurcation that produces a periodic orbit PO1. PO1 inherits all of the spatial symmetries of FP3: $\langle \pi_y \pi_{xz}, \tau (L_y/4, -L_z/4) \rangle \sim D_4$ and, hence, no additional spatiotemporal symmetries are present. The S-shaped green curve in

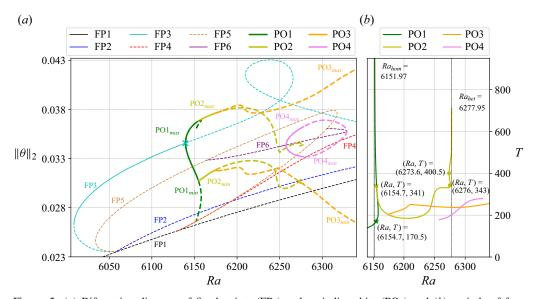
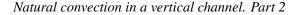


Figure 5. (a) Bifurcation diagram of fixed points (FPs) and periodic orbits (POs) and (b) periods of four periodic orbits in domain $[L_x, L_y, L_z] = [1, 8, 9]$. In (a), for each periodic orbit, we show two curves, the maximum and minimum of $||\theta||_2$ along an orbit. Periodic orbit PO1 appears via a Hopf bifurcation from FP3 at Ra = 6140 (marked by a cyan cross) and undergoes a period-doubling bifurcation at Ra = 6154.7 giving rise to PO2. Periodic orbit PO1 then undergoes a saddle-node bifurcation at Ra = 6157.97 and disappears by meeting FP4 in a homoclinic bifurcation at $Ra_{hom} = 6151.97$ at which its period diverges; see (b). Periodic orbit PO2 loses stability at Ra = 6173.8 where PO3 is created via a supercritical pitchfork bifurcation. The stability of PO2 changes multiple times along the branch for 6235 < Ra < 6255, see details in figure 12. Periodic orbit PO2 then undergoes two closely spaced saddle-node bifurcations (at Ra = 6276 and 6273.6; see panel b) before terminating by meeting two symmetrically related versions of FP2 in a heteroclinic bifurcation at $Ra_{het} = 6277.95$, at which its period diverges. Periodic orbit PO3 is continued until Ra = 6407.3(the range 6340 < Ra < 6407.3 is not shown) and its period remains approximately constant. The apparent lack of smoothness in the curves representing PO2 and PO3 (in panel a around Ra = 6250) corresponds to the overtaking of one temporal maximum or minimum of $||\theta||_2$ by another as Ra is varied. Periodic orbit PO4 bifurcates from and terminates on FP6 at Ra = 6257.6 and Ra = 6328.8, and it is stable within 6257.6 < Ra < 6278. In (a), solid and dashed curves signify stable and unstable states respectively, and the curves representing periodic orbits are slightly thicker than those of fixed points. The same colour code is used in (a,b). A schematic bifurcation diagram is shown in figure 15. Many other branches of equilibria and periodic orbits exist, which we have not followed nor shown on this diagram.

figure 5(*a*) contains the maximum (PO1_{max}, above the cyan curve of FP3) and minimum (PO1_{min}, below the cyan curve) values of $||\theta||_2$ over the period of each PO1 state. The period (*T*) of PO1 increases smoothly before the saddle-node bifurcation at Ra = 6157.97. Prior to this, PO1 loses stability by undergoing a period-doubling bifurcation at Ra = 6154.7 to PO2, which is discussed in § 4.2.1. The saddle-node bifurcation can be seen in both the maximum and minimum dashed green curves of figure 5(*a*) and leads to what we call the lower branch (because of its lower value of $||\theta||_2$).

By using the multi-shooting method with two to five shots, we have been able to continue the lower PO1 branch down in Rayleigh number to Ra = 6152.2041, where the period of PO1 is very long: T = 955.4 time units. We will show in § 4.1.2 that PO1 disappears via a homoclinic bifurcation, at which its period is infinite. Figures 6(a)-6(d) show snapshots of PO1 at Ra = 6152.249, on the lower branch. Among these snapshots, figures 6(a) and 6(b)capture the thinning and thickening of the rolls along the diagonal, with local waviness along the edge of the rolls. The waviness becomes weaker in figure 6(c) and finally, in



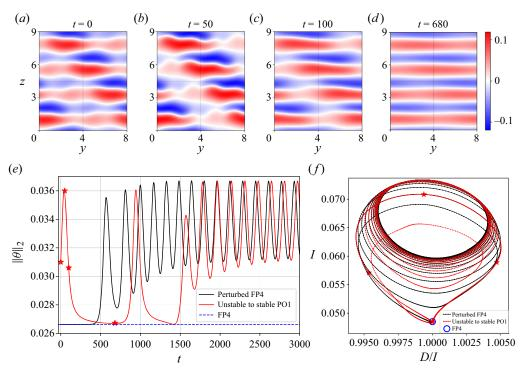


Figure 6. (a-d) The dynamics of PO1 (visualised via the temperature field on the *y*-*z* plane at x = 0) on the unstable lower branch at Ra = 6152.249 ($Ra_{hom} = 6151.97$). Snapshot (*d*) converges to FP4 when used as an initial estimate for Newton solving. (*e*) Time series from DNS at Ra = 6152.249 (T = 900), initialised by the unstable PO1 shown in (*a*) (red curve) and by FP4 with a small perturbation (black). The trajectory initialised by the unstable PO1 spends a long time near FP4 (250 < t < 800). Both simulations converge to the stable PO1 branch (t > 2500) at this Rayleigh number. (*f*) Phase portrait illustrating the same data set as in (*e*). The plot shows the thermal energy input (I) vs the viscous dissipation over energy input (D/I). Fixed point FP4 (hollow blue circle) is located on the vertical line D/I = 1, where energy dissipation and input are equal. The four red stars in (*e*, *f*) indicate the moments at which the snapshots (a-d) are taken. The same colour code is used in (*e*, *f*).

figure 6(d) the edges are smoother and the roll widths almost uniform. All of the states in the cycle have a definite diagonal orientation. This implies that there exists another version of PO1 with the opposite diagonal orientation. The times at which these snapshots are taken are marked by stars in figures 6(e) and 6(f).

Figure 6(*e*) shows time series initialised with this unstable PO1 and also with a slightly perturbed FP4, at Ra = 6152.249. Both of these runs eventually converge to another state: the stable upper branch of PO1, whose period T = 161 is much shorter than the period T = 900 of the lower branch PO1. For t < 1000, the red curve remains close to FP4 during a large portion of the period. Figure 6(*d*) corresponds to the fourth star of 6(*e*), indicating via this projection that 6(*d*) is long-lived and very close to FP4. Indeed, we used figure 6(*d*) as the initial estimate for Newton's method to converge to FP4 at Ra = 6152.249. However, figure 6(*c*), which only shows a transient at Ra = 6152.249, resembles figure 2(*e*), which shows the converged FP4 at Ra = 6281. We see from this that the diagonal orientation of FP4 becomes more prominent at higher Rayleigh numbers. Figure 6(*f*) shows a phase portrait from the same simulation as 6(*e*), using the thermal energy input *I* and viscous dissipation *D*. There, FP4 is indicated as the hollow blue circle with D/I = 1, showing that

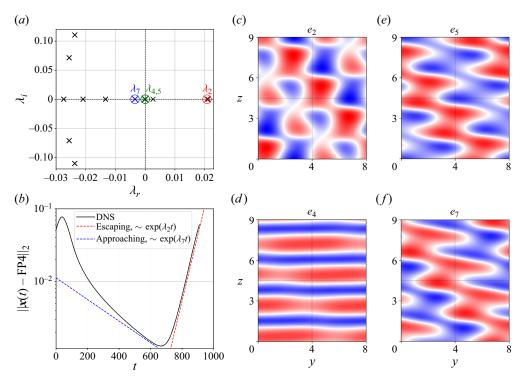


Figure 7. (a) Leading eigenvalues at Ra = 6152.249 of FP4: $[\lambda_1, \lambda_2, \lambda_3, \lambda_4, \lambda_5, \lambda_6, \lambda_7] = [0.0212, 0.0208, 0.0026, 0, 0, -0.00017, -0.0034]$. Eigenvalues λ_2 (escaping, red), $\lambda_{4,5}$ (neutral, green) and λ_7 (approaching, blue) are marked in colour. (b) The L_2 -distance between each instantaneous flow field of PO1 and FP4 at Ra = 6152.249, close to $Ra_{hom} = 6151.97$. The evolution of PO1 (black curve) is exponential most of the time, with the escape from (red line) and approach to (blue line) FP4 governed by λ_2 and λ_7 . (*c*–*f*) Four leading eigenmodes of FP4 at Ra = 6152.249, visualised via the temperature field on the *y*–*z* plane at x = 0: e_2 , e_4 , e_5 and e_7 . The same colour bar is used in all plots.

energy dissipation and input are equal. Near FP4, the dotted red curve looks continuous; this is due to the clustering of points near FP4.

4.1.2. Termination of PO1: homoclinic bifurcation

The close approach to FP4 implies that PO1 is close to a homoclinic cycle. We have verified that this closest approach is always to the same version of FP4 and not to another symmetry-related version. Thus, PO1 approaches a homoclinic, and not a heteroclinic cycle. A homoclinic cycle approaches a fixed point along one of its stable directions and escapes from it along one of its unstable directions. For this reason, we compute the eigenvalues and eigenvectors of FP4. Figure 7(*a*) shows the leading eigenvalues that we have computed at Ra = 6152.249, close to the global bifurcation point. The seven leading eigenvalues, all real, are $[\lambda_1, \lambda_2, \lambda_3, \lambda_4, \lambda_5, \lambda_6, \lambda_7] = [0.0212, 0.0208, 0.0026, 0, 0, -0.00017, -0.0034].$ We have set any eigenvalue whose absolute value is less than 10^{-7} to zero. Figure 7(*a*) shows other eigenvalues with smaller real parts as well and some of the eigenvalues are too close together to be distinguished. Certain eigenvalues of special significance are highlighted by coloured circles and their corresponding eigenvectors are shown in figures 7(*c*)-7(*f*).

1000 A29-14

The eigenvectors can be interpreted by considering FP4 and PO1, as depicted in figures 6(a)-6(d). There are two neutral directions, due to the continuous translation symmetry in the periodic directions. Eigenvalue λ_4 is zero and the corresponding eigenvector e_4 , depicted in figure 7(d), is the neutral mode associated with z-translation (i.e. the z derivative) of the roll-like FP4, very close to a z-translated version of figure 6(d). There must also be a marginal eigenvector corresponding to y-translation and indeed, $\lambda_5 = 0$ and we have verified numerically that e_5 , depicted in figure 7(e), is the y derivative of FP4. This is not immediately obvious, but note that for z constant, the y derivative of FP4 oscillates in sign and its maxima and minima are located along a diagonal. The green circle in figure 7(a) contains λ_4 and λ_5 (but also λ_6 , whose decay rate is very small).

The other two eigenvectors shown in figures 7(c) and 7(f) are responsible for the approach to and escape from FP4. We have determined which eigenvalues are associated with approach and escape by comparing them with the observed approach and escape rates, and also by subtracting FP4 from the instantaneous flow fields and comparing the result to the eigenvectors. For the escaping dynamics of PO1 from FP4, the quantity ($||x(t) - \text{FP4}||_2$) increases exponentially at rate $\lambda_2 = 0.0208$. The corresponding eigenvector e_2 is shown in figure 7(c) and can be viewed as corresponding to widening and narrowing of the rolls. The approaching dynamics is characterised by $\lambda_7 = -0.0034$. The corresponding eigenvector e_7 , shown in figure 7(f), can be viewed as corresponding to translation in y. The portion of PO1 escaping FP4 along e_2 has been fit to the red line in figure 7(b). Although the rate of escape matches λ_2 closely, the approach rate only fits λ_7 over a short range of time (blue line). In figure 7(a), the red circle contains λ_2 (but also λ_1 , which is very close to λ_2), and the blue circle encloses λ_7 .

The eigendirection e_7 along which PO1 approaches FP4 is not the leading stable (least negative) one, as would be usual for a homoclinic orbit. This is because PO1 exists in the invariant symmetry-restricted subspace $\langle \tau(L_y/4, -L_z/4) \rangle$, to which e_7 also belongs. In contrast, e_6 (not shown), whose eigenvalue λ_6 is slightly less negative, has the opposite symmetry $\langle \tau(L_y/4, L_z/4) \rangle$. Note also that near-homoclinic orbits for which the rate of escape exceeds the rate of approach (i.e. here $|\lambda_2| > |\lambda_7|$) are unstable, as is already seen in the time series in figure 6(e). However, because our periodic orbits are computed using Newton's method and not time integration, we can calculate this periodic orbit despite its instability.

In addition, a homoclinic orbit bifurcating from a hyperbolic fixed point (which is the case for FP4) is structurally unstable, i.e. it exists for a single parameter value; see Kuznetsov (2004, Lemma 6.1) for a proof. Strictly speaking, FP4 is a relative hyperbolic fixed point, since it has zero eigenvalues along the directions of its continuous translation symmetries in y and z, but the result applies to the evolution normal to these directions, i.e. with y and z phases fixed (Krupa & Melbourne 1995). Thus, the homoclinic cycle on which PO1 terminates is neither stable nor robust.

The closeness of some of the eigenvalues in figure 7(*a*) can be explained by the fact that the *y* dependence of FP4 is extremely weak. If FP4 were entirely *y*-independent, like FP1, then eigenvectors would come in pairs, corresponding to a trigonometric dependence (analogous to sine and cosine eigenmodes) in *y* with different phases, or to the choice of diagonal direction. Since the dependence in *y* is weak, this is still approximately true in many cases. Eigenvalue $\lambda_1 = 0.0212$ is very close to $\lambda_2 = 0.0208$ and indeed eigenvector e_1 (not shown) resembles a *y*-shifted version of e_2 . The near-neutral eigenvalues $\lambda_3 = 0.0026$ and $\lambda_6 = -0.00017$ correspond to eigenvectors e_3 and e_6 (not shown), which resemble e_5 and e_7 but oriented in the opposite diagonal direction or, equivalently, reflected.

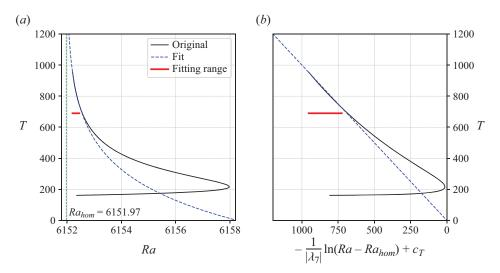


Figure 8. Growth of the period of PO1 close to the global bifurcation point. PO1 undergoes a saddle-node bifurcation at Ra = 6157.97 where the lower branch appears. (*a*) The periods computed by numerical continuation and its logarithmic fit (see the text). (*b*) Here a logarithmic scale is used for $Ra - Ra_{hom}$, on which the period depends linearly. The red horizontal bar in (*a*,*b*) indicates the Rayleigh number range 6152.2 < Ra < 6152.45 used for curve fitting.

As *Ra* approaches *Ra_{hom}*, PO1 approaches FP4 and the time spent near FP4 increases, until PO1 touches FP4 and acquires an infinite period in a homoclinic bifurcation. The period of PO1 is dominated by the time of approach to FP4, as shown in figure 7(b). This time can be estimated by the formula

$$T \approx -\frac{1}{|\lambda_{-}|} \ln |Ra - Ra_{hom}| + c_T, \qquad (4.1)$$

where $\lambda_{-} = \lambda_7 = -0.0034$ is the rate of exponential approach to FP4, $Ra_{hom} = 6151.97$ and $c_T = 533$ is a fitting constant. This asymptotic scaling law for *T* as a function of *Ra* was first derived in Gaspard (1990) and later used by various researchers including Meca *et al.* (2004), Reetz *et al.* (2020) and Liu *et al.* (2024). As shown in figure 8, we have fit the numerically computed periods of the states on the lower branch to this formula. Note that only the Rayleigh number range 6152.2 < Ra < 6152.45 very close to Ra_{hom} has been used for fitting and that we have extended the backwards continuation of PO1 to the lowest Rayleigh number possible (Ra = 6152.2041) within our numerical precision and ability.

Gao *et al.* (2018) observed a periodic orbit produced by a Hopf bifurcation from a steady state; these are the solutions that we have called PO1 and FP3. Our bifurcation analysis agrees with their results. Extending their work, we have found that PO1 undergoes a saddle-node bifurcation and then terminates in a homoclinic bifurcation by meeting a new unstable fixed point, FP4.

4.2. Second periodic orbit (PO2)

4.2.1. Creation of PO2: period-doubling bifurcation and symmetry

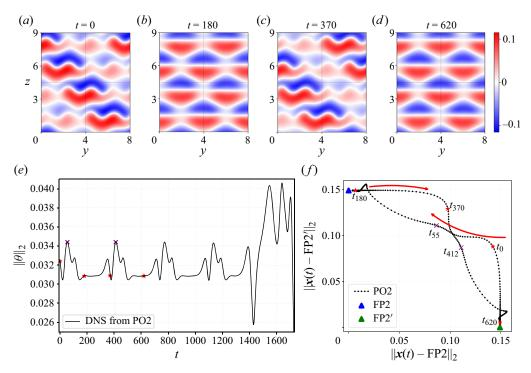


Figure 9. (a-d) Snapshots of the dynamics of PO2 (visualised via the temperature field on the *y*-*z* plane at x = 0) at Ra = 6277.88 near $Ra_{het} = 6277.95$. Snapshots (b,d) show states which are close to two symmetry-related versions of FP2 (figure 2*c*). (*e*) Time series from DNS at Ra = 6277.88, initialised by the unstable PO2 shown in (*a*). The dynamics after $t \approx 1250$ becomes irregular and eventually terminates in chaos. (*f*) Phase space projection close to the global bifurcation point: shown are the PO2 at Ra = 6277.88 and two symmetry-related FP2 states involved in the heteroclinic cycle. In (e, f), the four red stars indicate the moments where the snapshots (a-d) are taken and the two purple crosses mark the instants t_{55} and t_{412} . In (f), the red arrows show the direction of the trajectory.

6154.7, the maxima and minima of $||\theta||_2$ of PO2 in the time series are extremely close in amplitude and frequency to those of PO1; and the power spectrum contains a very small component of the new frequency of PO2.

Orbit PO2 inherits all of the spatial symmetries of PO1: $\langle \pi_y \pi_{xz}, \tau(L_y/4, -L_z/4) \rangle \sim D_4$ and has, in addition, the spatiotemporal symmetry:

$$(u, v, w, \theta)(x, y, z, t + T/2) = (u, v, w, \theta)(x, y - L_y/4, z, t).$$
(4.2)

Gao *et al.* (2018) presented visualisations of PO2 in their figure 20 at Ra = 6250 and noted that it satisfied (4.2). Figures 9(a)-9(d) show four snapshots of the temperature field of PO2 in which the spatiotemporal symmetry (4.2) of PO2 can clearly be seen. Figures 9(b) and 9(d) are very similar to each other and to two symmetry-related versions of the diamond-roll state, which we denote by FP2 and FP2' $\equiv \tau (L_y/4 = 2, 0)$ FP2. Between these instants, figures 9(a) and 9(c) show a wavy modulation of convection rolls along one of the diagonals. Since FP2 is *y*-reflection symmetric, there necessarily exists another version of PO2 in which the modulation occurs along the other diagonal.

4.2.2. Termination of PO2: heteroclinic bifurcation and eigendirections

Figure 5(b) shows that although the period of PO2 decreases significantly with increasing Ra until Ra = 6204.8, it increases beyond that, eventually diverging. This implies

that PO2 undergoes a global bifurcation. We have been able to continue PO2 until (Ra, T) = (6277.88, 710.8) and we estimate the critical Rayleigh number for the global bifurcation to be approximately $Ra_{het} = 6277.95$.

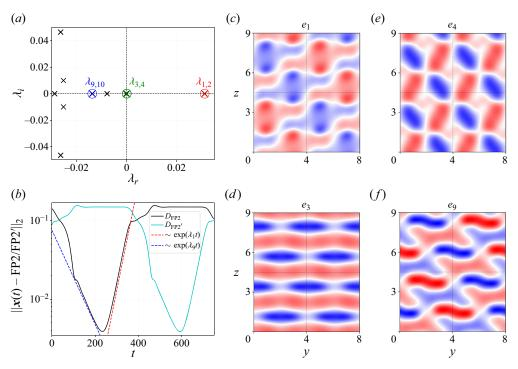
The snapshots of figures 9(a)-9(d) are taken at Ra = 6277.88, very close to $Ra_{het} = 6277.95$. PO2's alternating visits to FP2 and FP2' indicate that PO2 ends at a heteroclinic cycle between these two fixed points. In figure 9(e), we show a time series of PO2 at Ra = 6277.88, indicating the instants at which snapshots in figures 9(a)-9(d) are taken. It is clear that figures 9(b) and 9(d) belong to fairly long-lived plateaux. The global measurement $||\theta||_2$ does not distinguish between FP2 and FP2', so we have plotted a phase portrait in figure 9(f), which represents each instantaneous flow field by its distance from each version of FP2. The phase portrait shows the clustering of points near FP2 and FP2', confirming that PO2 is close to a heteroclinic cycle connecting these states.

The phase portrait in figure 9(f) also shows clustering of points around (0.1, 0.1), corresponding to instants t_{38} and t_{394} . This clustering suggests that the limit cycle might be approaching other fixed points. However, the time series in figure 9(e) does not show any other plateaux close to t_{38} and t_{394} , and Newton's method did not converge to any new equilibria around the states from t_{28} to t_{55} and from t_{384} to t_{412} . This remains true up to the highest Rayleigh number (or, equivalently, the longest period) of PO2 reached by our numerical continuation. We conclude that this heteroclinic cycle contains no other fixed points.

The dynamics along which PO2 approaches and escapes from FP2 can be described by eigenvalues and eigenvectors of FP2. Figure 10(a) shows the leading eigenvalues of FP2 at Ra = 6277.88, computed by Arnoldi iteration, and which are $[\lambda_{1,2}, \lambda_{3,4}, \lambda_{5,6}, \lambda_{7,8}, \lambda_{9,10}] = [0.031, 0, -0.00019, -0.00788, -0.0138]$. We previously saw that for FP4, the eigenvalues are approximately double (see figure 7*a*) due to the approximate symmetries of FP4. Here, FP2 has exact reflection symmetries leading to eigenvalues which are exactly double.

The two neutral eigenmodes due to the continuous translation symmetries are e_3 , corresponding to the z derivative of FP2 and shown in figure 10(d) and e_4 , corresponding to its y derivative and shown in figure 10(e). The green circle in figure 10(a) contains $\lambda_{3,4}$, but also $\lambda_{5,6}$. Figure 10(c) shows the escaping eigenmode e_1 , which is responsible for choosing the diagonal orientation of PO2. Looking at figures 9(a)-9(d), this is not obvious, but we have verified that subtracting FP2 from instantaneous temperature fields in the escaping phase of PO2 yields a field resembling e_1 . Moreover, eigenvalues $\lambda_{1,2} = 0.031$ capture well the escape rate from FP2, as shown in figure 10(b). Eigenmode e_2 , with the same eigenvalue, is related to e_1 by reflection symmetry, as shown in figures 4(a)-4(b)for Ra = 6056. The direction in which PO2 approaches FP2 is e_9 , again confirmed by subtracting FP2 from the appropriate flow field in PO2, and $\lambda_{9,10}$ closely approximate the decay rate to FP2 shown in figure 10(b). The direction in which PO2 approaches the equilibrium is again not its leading stable eigendirection, and for the same reason as for PO1: PO2 remains within the symmetry group $\langle \pi_{\gamma}\pi_{xz}, \tau(L_{\gamma}/4, -L_{z}/4) \rangle$, to which e_9 belongs, but not eigenmodes $e_{5,6}$ and $e_{7,8}$ (not shown). Since $|\lambda_{1,2}| > |\lambda_{9,10}|$, the heteroclinic cycle is unstable, which is confirmed by the chaotic behaviour in the time series in figure 9(e) after $t \approx 1250$.

For FP2, since the eigenvalues are double, the eigenspace corresponding to each is 2-D; the eigenvectors that play the roles mentioned above (y-translation, z-translation, escape and approach) must be selected as linear combinations of the two arbitrary eigenvectors returned by the Arnoldi method. By differentiating FP2 in y and z and by subtracting FP2 from the instantaneous flow fields during approaching or escaping phases, we have been able to choose the appropriate eigenvector in each case.



Natural convection in a vertical channel. Part 2

Figure 10. (a) Leading eigenvalues of FP2 at Ra = 6277.88. The 10 leading eigenvalues are real and double: [$\lambda_{1,2}, \lambda_{3,4}, \lambda_{5,6}, \lambda_{7,8}, \lambda_{9,10}$] = [0.031, 0, -0.00019, -0.00788, -0.0138]. Eigenvalue $\lambda_{1,2}$ (escaping, red), $\lambda_{3,4}$ (neutral, green) and $\lambda_{9,10}$ (approaching, blue) are marked in colour. (b) The L_2 -distance between each instantaneous flow field of PO2 and FP2 (and FP2') at Ra = 6277.88, close to Ra_{het} . The dynamics of PO2 is exponential for most of the cycle (black and cyan curves). The approaching (blue line) and escaping (red line) dynamics of PO2 with respect to FP2 are shown and are governed by two eigenvalues of FP2. (c-f) Four leading eigenmodes of FP2 at Ra = 6277.88, visualised via the temperature field on the y-z plane at x = 0: e_1 , e_3 , e_4 and e_9 . The same colour bar is used in all plots.

4.2.3. Robust heteroclinic cycle and 1:2 resonance

We now wish to show that the heteroclinic cycle that PO2 approaches is robust (also called structurally stable), i.e. that it exists over a parameter range rather than only at a single point. We have confirmed by numerical experiments that varying slightly the Rayleigh number does not affect the two transitions, also called half-cycles, FP2 \rightarrow FP2' and FP2' \rightarrow FP2. More rigorously, we list here the three conditions (Krupa 1997) that are required for a heteroclinic cycle between two fixed points, here FP2 and FP2', to be robust.

- (i) There exist two invariant subspaces S and S' such that FP2 is a saddle (sink) and FP2' is a sink (saddle) for the flow restricted to subspace S(S').
- (ii) There exist saddle-sink connections FP2 \rightarrow FP2' in S and FP2' \rightarrow FP2 in S'.
- (iii) There exists a symmetry relation between the two fixed points.

Item (iii) is satisfied by definition: we have set $FP2' \equiv \tau(L_y/4, 0)FP2$. For items (i) and (ii), we define S and S' to be the fixed-point subspaces of two conjugate subgroups:

$$S \equiv \operatorname{Fix}_{\langle \pi_{y}\pi_{xz}\tau(L_{y}/2,0),\tau(L_{y}/4,-L_{z}/4)\rangle},$$

$$S' \equiv \operatorname{Fix}_{\langle \pi_{y}\pi_{xz},\tau(L_{y}/4,-L_{z}/4)\rangle}.$$

$$(4.3)$$

1000 A29-19

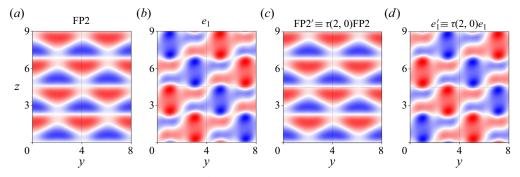


Figure 11. (a,c) Fixed points FP2 and FP2' $\equiv \tau(2, 0)$ FP2 at Ra = 6277.8. (b,d) Unstable eigenmodes: e_1 of FP2 and $e'_1 \equiv \tau(2, 0)e_1$ of FP2'. The wavenumbers of the equilibria and unstable eigenmodes in the y direction suggest a 1 : 2 mode interaction. All snapshots are visualised via the temperature field on the y-z plane at x = 0.

We note that e_1 , depicted in figure 11(b), is an unstable eigenvector of both FP2 and FP2' and belongs to subspace S but not to S'. We define $e'_1 \equiv \tau(L_y/4, 0)e_1$, shown in figure 11(d), which is also an unstable eigenvector of FP2 and FP2', and which belongs to subspace S' but not to S. The L_2 -inner product of these two eigenmodes $\langle e_1, e'_1 \rangle$ is zero, and so they are orthogonal.

We have carried out simulations within subspaces S and S' by numerically imposing the corresponding symmetries. When we restrict the simulation to S, the unstable eigenmode e'_1 is disallowed and escape from FP2 (a saddle in subspace S) must take place along e_1 . This trajectory lands on FP2', which is linearly stable (a sink in subspace S). Changing the imposed subspace from S to S', eigenvector e_1 is disallowed and escape from FP2' (a saddle in subspace S) occurs along e'_1 . This trajectory lands on the stable equilibrium FP2, which is a sink in subspace S'. Similar arguments apply to the approaches to FP2' and FP2 via eigenvectors e'_9 and e_9 , shown in figure 10(f), respectively. Thus, we have demonstrated items (i) and (ii), proving that the heteroclinic cycle is robust. These three conditions are also discussed in Reetz & Schneider (2020), together with an example of a robust heteroclinic cycle between two symmetrically related oblique-wavy-roll equilibrium states found in inclined layer convection system.

In addition to demonstrating that the heteroclinic cycle that emerges from PO2 and FP2 is robust, we discuss its origin. We first address why FP2 has unstable and stable eigenvectors of the form e_1 and e_9 . We recall that FP1 is homogeneous in y, FP2 has a y periodicity of $L_y/2 = 4$, and FP3, FP4 and FP5 have y-periodicity $L_y = 8$. When FP2 is created, it inherits the eigenvectors of FP1, including those which lead from FP1 to FP4 and FP5 (with y-periodicity $L_y = 8$). The existence of such eigenvectors for FP2 is confirmed by the bifurcations from it to FP3 and FP5, which also have y-periodicity $L_y = 8$; see, for example, figure 4. Because these L_y -periodic eigenvectors are all associated with nearby bifurcations, their corresponding eigenvalues are necessarily among the leading ones of FP2 in this range of *Ra*. This is the scenario of 1:2 resonance, the normal form of which was derived by Armbruster *et al.* (1988):

$$\dot{z_1} = \overline{z_1} z_2 + z_1 \left(\mu_1 + e_{11} |z_1|^2 + e_{12} |z_2|^2 \right),$$

$$\dot{z_2} = \pm z_1^2 + z_2 \left(\mu_2 + e_{21} |z_1|^2 + e_{22} |z_2|^2 \right),$$
(4.4)

where z_1 and z_2 are complex amplitudes of modes with wavenumbers 1 and 2, μ_1 , μ_2 are control parameters and e_{11} , e_{12} , e_{21} , e_{22} are nonlinear coefficients. These authors have

demonstrated that (4.4) has a solution which is a heteroclinic orbit over a finite range of parameter values. Heteroclinic orbits of this type have been observed in full fluid dynamical configurations by, e.g., Mercader, Prat & Knobloch (2002), Nore *et al.* (2003), Bengana & Tuckerman (2019) and Reetz & Schneider (2020).

We now recall from § 3.3 that, in addition to the diagonally oriented eigenmode e_1 and its translation- and reflection-related versions, FP2 also has eigenmodes of type $e_2 \equiv (e_1 + \pi_y e_1)/\sqrt{2}$, shown in figures 4(c)-4(f), which have a reflection symmetry in y and which we have called rectangular. The diagonal eigenvector e_1 is responsible for the bifurcation to FP3, whereas the rectangular eigenvector e_2 is responsible for the bifurcation to FP5. Perturbing FP2 along e_2 can lead to a rectangular periodic orbit that retains y-reflection symmetry, which is currently under investigation.

4.2.4. Stability of PO2

The PO2 is stable over a short interval: from its onset at Ra = 6154.7 until Ra = 6173.8, where it becomes unstable via a pitchfork bifurcation giving rise to another periodic orbit PO3, to be discussed next in § 4.3. Just before the global bifurcation at Ra = 6277.95, PO2 undergoes two saddle-node bifurcations at Ra = 6276 and then at Ra = 6273.6; these bifurcations do not restabilise PO2. However, Gao *et al.* (2018) observed PO2 at Ra = 6250 via DNS, implying that PO2 should be stable at that Rayleigh number. In order to understand this, we computed the leading Floquet exponent of PO2 over a range of Ra surrounding 6250.

The intriguing evolution of the stability of PO2 is presented in figure 12. The leading Floquet exponent λ_1 is real from Ra = 6173.8 to Ra = 6237.6: it increases monotonically from Ra = 6173.8 to Ra = 6225 (not shown), and then decreases monotonically to zero over the interval 6226 < Ra < 6237.6. The leading real exponent is then superseded by a complex conjugate pair $\lambda_{1,2}$ whose real part, initially negative, becomes positive over the interval 6239 < Ra < 6246.32. At $Ra \approx 6246.5$, the leading exponent λ_1 becomes real and negative, so that there is a small interval 6246.5 < Ra < 6252 over which PO2 is stable. It is within this very short interval that PO2 was observed by Gao *et al.* (2018). In a further effort to understand the stabilisation and subsequent destabilisation of PO2 in this region, we computed the Floquet eigenmode to the left (figure 12b) and right (figure 12c) of the stable region, but we were unsuccessful in gleaning any physical insight from these. (There necessarily exist new branches bifurcating at the values at which λ_1 or the real part of $\lambda_{1,2}$ cross zero, but finding and following these new branches are beyond the scope of the current work.)

4.3. Third periodic orbit (PO3): pitchfork bifurcation

As mentioned in § 4.2.4, PO2 loses stability at Ra = 6173.8 via a supercritical pitchfork bifurcation which creates PO3. The visual features of PO3 resemble those of PO2 near onset, but become much less regular at higher Rayleigh numbers, for instance at Ra = 6407.3, depicted in figures 13(*a*) and 13(*d*). The PO3 has spatial symmetries $\langle \tau (L_y/2, -L_z/2) \rangle \sim Z_2$, and the spatiotemporal symmetry (4.2) inherited from PO2. This spatiotemporal symmetry can be seen by comparing figures 13(*b*) and 13(*c*), for instance; the direction of drift for PO3 is from left to right. Periodic orbit PO3 loses stability at Ra = 6183. The bifurcating Floquet exponent is real, suggesting a pitchfork bifurcation leading to the creation of a pair of symmetry-related periodic orbits. However, we did not find any stable periodic orbit via DNS in the vicinity of Ra = 6183, implying that such a

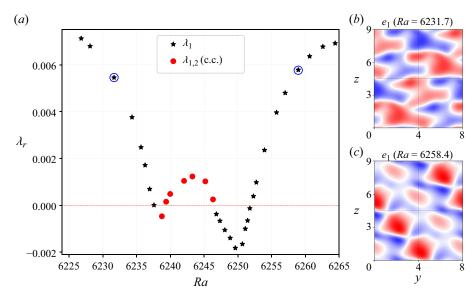


Figure 12. (a) The real part of the leading Floquet exponents of PO2 as a function of Rayleigh number. From low to high Rayleigh number, the leading Floquet exponent decreases monotonically within 6226 < Ra < 6238.75. At Ra = 6238.75, one sees the formation of a complex conjugate pair which has a positive real part for 6239 < Ra < 6246.32. For 6246.5 < Ra < 6252, PO2 is stable, with stability lost for Ra > 6252. The apparent non-smoothness of the curve at $(Ra, \lambda_1) \approx (6238.7, -0.00047)$ and (6250, -0.002) is due to the crossover of competing leading Floquet exponents. The two blue circles indicate where (b,c) are taken. (b,c) Two leading unstable Floquet eigenmodes for (b) 6226 < Ra < 6237.6 and (c) Ra > 6252, visualised via the temperature field on the y-z plane at x = 0. The same colour bar is used in (b,c).

bifurcation would be subcritical. Because PO3 is only stable for $6173.8 \le Ra \le 6183$, it is not surprising that it was not observed by Gao *et al.* (2018).

We continued PO3 until Ra = 6407.3, considerably into the chaotic regime (Ra > 6300) mentioned by Gao *et al.* (2018). (The range 6340 < Ra < 6407.3 is not included in figure 5.) Parametric continuation of PO3 for Ra > 6350 was computationally challenging, probably due to the fact that the orbit is very unstable in this Rayleigh number range; see the discussion of the numerical convergence of the iterative Newton algorithm in Sánchez *et al.* (2004) and Reetz *et al.* (2020). The spectrum of PO3 at Ra = 6407.3 has more than 50 unstable eigendirections with a wide range of frequencies, as illustrated in figure 13(*e*). Moreover, integrating the converged PO3 forward in time at Ra = 6407.3, the transition from a periodic to chaotic state is triggered after fewer than two periods of the orbit; see figure 13(*f*). Consequently, we stopped the forward Rayleigh number continuation at Ra = 6407.3 and do not discuss how PO3 terminates.

4.4. Fourth periodic orbit (PO4): Hopf bifurcations

A new periodic orbit PO4 begins and ends on the lower branch of FP6 via two Hopf bifurcations at Ra = 6257.6 and Ra = 6328.8, respectively. As might be expected and as shown in figure 14, PO4 is an oscillating version of FP6. Since PO4 preserves the two reflection symmetries of FP6 $\langle \pi_y, \pi_{xz}\tau(L_y/2, 0) \rangle$, PO4 has no additional spatiotemporal symmetries. The Hopf bifurcation terminating PO4 occurs very slightly before the saddle-node bifurcation that terminates FP6 at Ra = 6329. The PO4 originates from FP6 within the short range over which FP6 is stable, and at Ra = 6278, PO4 is destabilised by a secondary Hopf bifurcation. Thus, PO4 is stable for 6257.6 $\langle Ra \langle 6278, as$ shown in

Natural convection in a vertical channel. Part 2

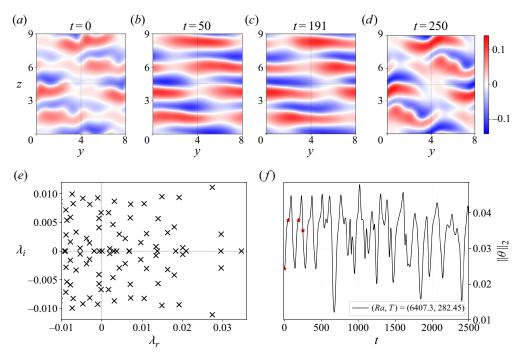


Figure 13. (a-d) Snapshots of the dynamics of PO3 (visualised via the temperature field on the *y*-*z* plane at x = 0) at Ra = 6407.3 showing turbulent and disordered switching rolls. (*e*) Floquet exponent spectrum of PO3 at Ra = 6407.3 showing its 51 unstable Floquet exponents. (*f*) Time series from DNS at Ra = 6407.3, initialised by the converged unstable PO3. The temporal transition from a periodic to chaotic signal occurs at $t \approx 400$. The red stars indicate the moments at which the snapshots (*a*-*d*) are taken.

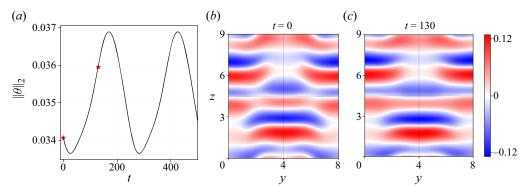


Figure 14. (a) Time series from DNS of PO4 at Ra = 6300 (T = 255.7). The red stars indicate the moments at which the snapshots (*b*,*c*) are taken. (*b*,*c*) Visualisations of PO4 at Ra = 6300, via the temperature field on the *y*-*z* plane at x = 0.

figure 5(a) and in the schematic figure 15. Its period increases smoothly and monotonically throughout its range of existence, shown in figure 5(b).

Based on the bifurcation diagram in figure 5(*a*), the family of branches FP5, FP6 and PO4, are unusual in leaving no trace of their existence beyond the disappearance of FP6 at Ra = 6329. Two FP5 branches join and terminate at Ra = 6317.5; two FP6 branches, themselves created from FP5, annihilate at Ra = 6329; PO4, created from FP6, disappears at Ra = 6328.8. When we add to this the disappearances of periodic orbits (PO1 and PO2)

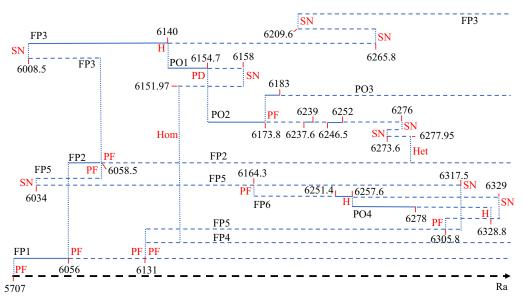


Figure 15. Schematic bifurcation diagram summarising the origin and stability of all of the fixed points (FPs) and periodic orbits (POs) that we identified in the computational domain $[L_x, L_y, L_z] = [1, 8, 9]$. PF, SN, PD, H, Het and Hom are abbreviations for pitchfork, saddle-node, period-doubling, Hopf, heteroclinic and homoclinic bifurcations. The dotted vertical lines together with the solid red lines and numbers mark the Rayleigh numbers at which bifurcations occur. Solid and dashed horizontal lines signify stable and unstable states, respectively.

via global bifurcations, we see that of the six fixed points and four periodic orbits that arise from the bifurcation of 2-D rolls at Ra = 5707, only four fixed points and one periodic orbit survive past Ra = 6329. Clever & Busse (1995) commented about simplification in another phenomenon (drifting waves) that they observed in vertical convection: 'Of course, this is not a physically realistic scenario since there are other bifurcation points on the branch of the steady solutions ... But the return from a complex structure to a more simple one with increasing control parameter is a possibility that cannot be excluded *a priori*'.

5. Discussion, conclusions and outlook

We have numerically investigated vertical thermal convection in the domain $[L_x, L_y, L_z] = [1, 8, 9]$, the configuration studied by Gao *et al.* (2018), for Rayleigh number up to $Ra \approx 6400$. In this Rayleigh number range, the system exhibits various spatiotemporally organised flow patterns and weak turbulence. Using the computational power of parallelised numerical continuation based on matrix-free Newton methods, we have computed invariant solutions, more specifically fixed points, periodic orbits, and homoclinic and heteroclinic orbits.

We have situated all known solutions in the context of a bifurcation diagram. The diagrams shown in figures 2 and 5 are presented in schematic form in figure 15. This diagram contains the names of the states and the bifurcations between them, along with their precise thresholds, and emphasises the complexity of the bifurcation scenario. As was the case for Zheng *et al.* (2024), all of the solution branches that we have found here are connected directly or indirectly to the laminar branch. This is not always so: our ongoing investigation has revealed branches which arise via saddle-node bifurcations and seem to be unconnected to the laminar state; see also figure 3 of Reetz *et al.* (2020).

Compared with the narrow domain [1, 1, 10] presented in Zheng *et al.* (2024), the critical Rayleigh number for the primary instability of four spanwise-independent co-rotating rolls (called FP1 in both papers) in the spanwise-extended domain is only slightly lower. This is due to the slight reduction in the vertical length from $L_z = 10$ to $L_z = 9$ or, equivalently, from $\lambda = 2.5$ to $\lambda = 2.25$ in the primary roll wavelength. However, secondary and tertiary branches exist at much lower Rayleigh numbers for the [1, 8, 9] domain than for the [1, 1, 10] domain, since the larger domain accommodates a wider variety of spanwise-varying patterns.

We observe complicated bifurcation scenarios involving both spatial and temporal aspects. Spatially, parametric continuation reveals two types of branches. One set of branches consists of states which are aligned with the periodic directions y and z: FP1 (2-D rolls), FP2 (diamond rolls), FP5 (moustache rolls) and the closely related FP6. The other set of branches consists of states which are oriented diagonally: FP3 (thinning rolls) or the similar FP4. We observed two instances of simultaneous bifurcation to branches of states with different symmetries. We were able to explain this otherwise non-generic phenomenon as the breaking of D_4 symmetry of the parent branches FP1 and FP2. (In this highly symmetric geometry, D_4 symmetry is a subgroup of the full symmetry groups of FP1 and FP2.) We confirmed this by computing and comparing the eigenvectors responsible for the simultaneous bifurcations.

Temporally, by following certain periodic orbit branches, PO1 and PO2, far from their onset via Hopf and period-doubling bifurcations, we have identified homoclinic and heteroclinic bifurcations that terminate these periodic-orbit branches. The fixed points at which these orbits spend an increasingly long time are aligned with the y and z axes (FP2), or nearly so (FP4), whereas the excursions are to diagonal states. Thus, these periodic orbits and global bifurcations can also be seen as a manifestation of competition between aligned and diagonal states. Although this is well understood from a mathematical group-theoretic viewpoint, there may exist some physical or phenomenological interpretation of when and why aligned or diagonal states are favoured. Another type of competition that we observe is between wavelengths: the heteroclinic orbit from FP2 can be interpreted as resulting from competition or interaction between states with wavenumbers 1 (y wavelength L_y) and 2 (y wavelength $L_y/2$). Indeed, the 1:2 mode interaction is a classic scenario leading to a robust heteroclinic orbit (Armbruster *et al.* 1988; Mercader *et al.* 2002; Nore *et al.* 2003; Bengana & Tuckerman 2019; Reetz & Schneider 2020).

The highest Rayleigh number that we have studied is Ra = 6407, 12.3 % above the onset of convection (FP1 at Ra = 5707). Even in this relatively small range of Ra, we have found a large variety of branches and bifurcation scenarios and there are certainly more to be discovered and analysed. In particular, primary bifurcations from the base state can lead to secondary states containing spanwise-independent (or 2-D) co-rotating rolls of many other wavelengths (all unstable at onset). These 2-D rolls can also undergo secondary, tertiary and global bifurcations. The increasing number of branches with Rayleigh or Reynolds number is a general feature of the Navier–Stokes and Boussinesq equations. However, branches can also disappear by the same types of local bifurcations that create them, and periodic orbits can be destroyed by global bifurcations, both of which occur in our configuration.

It has been conjectured that trajectories in chaotic and turbulent flows spend a substantial amount of time visiting unstable periodic orbits that are linked via their stable and unstable manifolds (Cvitanović & Eckhardt 1991; Kawahara & Kida 2001; Suri *et al.* 2020; Crowley *et al.* 2022). Computing unstable periodic orbits and understanding the

bifurcations which produce and link them are thus relevant to better understanding and statistical measures of turbulent flows (Clever & Busse 1995; Graham & Floryan 2021). In particular, reconstructing turbulence statistics using periodic orbits was explored by Chandler & Kerswell (2013), using around 50 periodic orbits embedded in turbulent 2-D Kolmogorov flow; see also Cvitanović (2013). Extending this approach to 3-D turbulent thermal convection is one of the objectives of our future research.

Acknowledgements. We thank S. Azimi, F. Reetz and O. Ashtari for fruitful discussions. We are grateful to D. Barkley, P. Beltrame, P. Gaspard and E. Knobloch for their insights on heteroclinic cycles.

Funding. This work was supported by the European Research Council (ERC) under the European Union's Horizon 2020 research and innovation programme (grant no. 865677).

Declaration of interests. The authors report no conflict of interest.

Author ORCIDs.

D Zheng Zheng https://orcid.org/0000-0002-9833-1347;

- Laurette S. Tuckerman https://orcid.org/0000-0001-5893-9238;
- Distance Tobias M. Schneider https://orcid.org/0000-0002-8617-8998.

REFERENCES

- ABSHAGEN, J., LOPEZ, J.M., MARQUES, F. & PFISTER, G. 2005 Symmetry breaking via global bifurcations of modulated rotating waves in hydrodynamics. *Phys. Rev. Lett.* 94 (7), 074501.
- ARMBRUSTER, D., GUCKENHEIMER, J. & HOLMES, P. 1988 Heteroclinic cycles and modulated travelling waves in systems with O(2) symmetry. *Physica* D 29 (3), 257–282.
- BENGANA, Y. & TUCKERMAN, L.S. 2019 Spirals and ribbons in counter-rotating Taylor–Couette flow: frequencies from mean flows and heteroclinic orbits. *Phys. Rev. Fluids* 4, 044402.
- BERGEON, A., HENRY, D. & KNOBLOCH, E. 2001 Three-dimensional Marangoni–Bénard flows in square and nearly square containers. *Phys. Fluids* 13, 92–98.
- BORDJA, L., TUCKERMAN, L.S, WITKOWSKI, L.M., NAVARRO, M.C., DWIGHT, D. & BESSAIH, R. 2010 Influence of counter-rotating von Kármán flow on cylindrical Rayleigh–Bénard convection. *Phys. Rev.* E 81 (3), 036322.
- BOROŃSKA, K. & TUCKERMAN, L.S. 2006 Standing and travelling waves in cylindrical Rayleigh–Bénard convection. J. Fluid Mech. 559, 279–298.
- BUSSE, F.H. 1978 Non-linear properties of thermal convection. Rep. Prog. Phys. 41 (12), 1929.
- CHAIT, A. & KORPELA, S.A. 1989 The secondary flow and its stability for natural convection in a tall vertical enclosure. *J. Fluid Mech.* 200, 189–216.
- CHANDLER, G.J. & KERSWELL, R.R. 2013 Invariant recurrent solutions embedded in a turbulent two-dimensional Kolmogorov flow. J. Fluid Mech. 722, 554–595.
- CHOSSAT, P. & IOOSS, G. 1994 *The Couette-Taylor Problem*, Applied Mathematical Sciences, vol. 102. Springer.
- CIMARELLI, A. & ANGELI, D. 2017 Routes to chaos of natural convection flows in vertical channels. *Intl Commun. Heat Mass Transfer* **81**, 201–209.
- CINGI, P., CIMARELLI, A. & ANGELI, D. 2021 Direct numerical simulation of transition in a differentially heated vertical channel. *Intl Commun. Heat Mass Transfer* **126**, 105392.
- CLEVER, R.M. & BUSSE, F.H. 1995 Tertiary and quarternary solutions for convection in a vertical fluid layer heated from the side. *Chaos Solitons Fractals* 5, 1795–1803.
- CROWLEY, C.J., PUGHE-SANFORD, J.L., TOLER, W., KRYGIER, M.C., GRIGORIEV, R.O. & SCHATZ, M.F. 2022 Turbulence tracks recurrent solutions. *Proc. Natl Acad. Sci. USA* 119 (34), 1–7.
- CVITANOVIĆ, P. 2013 Recurrent flows: the clockwork behind turbulence. J. Fluid Mech. 726, 1-4.
- CVITANOVIĆ, P. & ECKHARDT, B. 1991 Periodic orbit expansions for classical smooth flows. J. Phys. A: Math. Gen. 24, L237–L241.
- DANIELS, K., PLAPP, B. & BODENSCHATZ, E. 2000 Pattern formation in inclined layer convection. *Phys. Rev. Lett.* 84, 5320–5323.
- DEMAY, Y. & IOOSS, G. 1984 Calcul des solutions bifurquées pour le problème de Couette–Taylor avec les 2 cylindres en rotation. *J. Méc. Théor. Appl.* Numéro Spécial, 193–216.

- GAO, Z., PODVIN, B., SERGENT, A. & XIN, S. 2015 Chaotic dynamics of a convection roll in a highly confined, vertical, differentially heated fluid layer. *Phys. Rev.* E 91, 013006.
- GAO, Z., PODVIN, B., SERGENT, A., XIN, S. & CHERGUI, J. 2018 Three-dimensional instabilities of natural convection between two differentially heated vertical plates: linear and nonlinear complementary approaches. *Phys. Rev. E* 97, 053107.
- GAO, Z., SERGENT, A., PODVIN, B., XIN, S., LE QUÉRÉ, P. & TUCKERMAN, L.S. 2013 Transition to chaos of natural convection between two infinite differentially heated vertical plates. *Phys. Rev. E* 88, 023010.
- GASPARD, P. 1990 Measurement of the instability rate of a far-from-equilibrium steady state at an infinite period bifurcation. J. Phys. Chem. 94 (1), 1–3.
- GIBSON, J.F., REETZ, F., AZMI, S., FERRARO, A., KREILOS, T., SCHROBSDORFF, H., FARANO, M., YESIL, M., SCHÜTZ, S.S., CULPO, M., *et al.* 2019 Channelflow 2.0. Available at: https://www.channelflow.ch.
- GRAHAM, M.D. & FLORYAN, D. 2021 Exact coherent states and the nonlinear dynamics of wall-bounded turbulent flows. Annu. Rev. Fluid Mech. 53, 227–253.
- HENRY, D. & BUFFAT, M. 1998 Two-and three-dimensional numerical simulations of the transition to oscillatory convection in low-Prandtl-number fluids. J. Fluid Mech. 374, 145–171.
- KAWAHARA, G. & KIDA, S. 2001 Periodic motion embedded in plane Couette turbulence: regeneration cycle and burst. J. Fluid Mech. 449, 291–300.
- KNOBLOCH, E. 1986 Oscillatory convection in binary mixtures. Phys. Rev. A 34, 1538–1549.
- KRUPA, M. 1997 Robust heteroclinic cycles. J. Nonlinear Sci. 7 (2), 129-176.
- KRUPA, M. & MELBOURNE, I. 1995 Asymptotic stability of heteroclinic cycles in systems with symmetry. *Ergod. Theory Dyn. Sys.* 15 (1), 121–147.
- KUZNETSOV, Y.A. 2004 *Elements of Applied Bifurcation Theory*, Applied Mathematical Sciences, vol. 112. Springer.
- LIU, C., SHARMA, M., JULIEN, K. & KNOBLOCH, E. 2024 Fixed-flux Rayleigh–Bénard convection in doubly periodic domains: generation of large-scale shear. J. Fluid Mech. 979, A19.
- MECA, E., MERCADER, I., BATISTE, O. & RAMÍREZ-PISCINA, L. 2004 Blue sky catastrophe in double-diffusive convection. *Phys. Rev. Lett.* 92, 259901.
- MERCADER, I., PRAT, J. & KNOBLOCH, E. 2002 Robust heteroclinic cycles in two-dimensional Rayleigh–Bénard convection without Boussinesq symmetry. Intl J. Bifurcation Chaos 12 (11), 2501–2522.
- MILLOUR, E., LABROSSE, G. & TRIC, E. 2003 Sensitivity of binary liquid thermal convection to confinement. *Phys. Fluids* 15 (10), 2791–2802.
- NAGATA, M. & BUSSE, F.H. 1983 Three-dimensional tertiary motions in a plane shear layer. J. Fluid Mech. 135, 1–26.
- NORE, C., TUCKERMAN, L.S., DAUBE, O. & XIN, S. 2003 The 1:2 mode interaction in exactly counter-rotating von Kármán swirling flow. J. Fluid Mech. 477, 51–88.
- PRAT, J., MERCADER, I. & KNOBLOCH, E. 2002 The 1:2 mode interaction in Rayleigh–Bénard convection with and without Boussinesq symmetry. *Intl J. Bifurcation Chaos* 12 (02), 281–308.
- REETZ, F. 2019 Turbulent patterns in wall-bounded shear flows: invariant solutions and their bifurcations. PhD thesis, Ecole Polytechnique Fédérale de Lausanne.
- REETZ, F. & SCHNEIDER, T.M. 2020 Invariant states in inclined layer convection. Part 1. Temporal transitions along dynamical connections between invariant states. J. Fluid Mech. 898, A22.
- REETZ, F., SUBRAMANIAN, P. & SCHNEIDER, T.M. 2020 Invariant states in inclined layer convection. Part 2. Bifurcations and connections between branches of invariant states. *J. Fluid Mech.* **898**, A23.
- SÁNCHEZ, J. & NET, M. 2010 On the multiple shooting continuation of periodic orbits by Newton–Krylov methods. *Intl J. Bifurcation Chaos* 20, 43–61.
- SÁNCHEZ, J., NET, M., GARCÍA-ARCHILLA, B. & SIMO, C. 2004 Newton–Krylov continuation of periodic orbits for Navier–Stokes flows. J. Comput. Phys. 201, 13–33.
- SUBRAMANIAN, P., BRAUSCH, O., DANIELS, K.E., BODENSCHATZ, E., SCHNEIDER, T.M. & PESCH, W. 2016 Spatio-temporal patterns in inclined layer convection. *J. Fluid Mech.* **794**, 719–745.
- SURI, B., KAGEORGE, L., GRIGORIEV, R.O. & SCHATZ, M.F. 2020 Capturing turbulent dynamics and statistics in experiments with unstable periodic orbits. *Phys. Rev. Lett.* **125** (6), 64501.
- SWIFT, J.W. 1985 Bifurcation and symmetry in convection. PhD thesis, University of California, Berkeley, CA.
- TAGG, R., EDWARDS, W.S., SWINNEY, H.L. & MARCUS, P.S. 1989 Nonlinear standing waves in Couette–Taylor flow. Phys. Rev. A 39, 3734.
- TAYLOR, G.I. 1923 Stability of a viscous liquid contained between two rotating cylinders. *Phil. Trans. R. Soc. Lond.* A 223, 289–343.

- TUCKERMAN, L.S. & BARKLEY, D. 1988 Global bifurcations to traveling waves in axisymmetric convection. *Phys. Rev. Lett.* **61** (4), 408–411.
- VAN VEEN, L., KAWAHARA, G. & ATSUSHI, M. 2011 On matrix-free computation of 2D unstable manifolds. SIAM J. Sci. Comput. 33, 25–44.

XIN, S. & LE QUÉRÉ, P. 2002 An extended Chebyshev pseudo-spectral benchmark for the 8:1 differentially heated cavity. *Intl J. Numer Meth. Fluids* 40, 981–998.

ZHENG, Z., TUCKERMAN, L.S. & SCHNEIDER, T.M. 2024 Natural convection in a vertical channel. Part 1. Wavenumber interaction and Eckhaus instability in a narrow domain. *J. Fluid Mech.* **1000**, A28.