A History of Microtechnique Brian Bracegirdle


- This book sets down the main facts of the evolution of the microtome and of the development of histological methods.
- The author has used the considerable amount of available literature and full documentation is provided in over 1,000 references.
- In addition, more than 40,000 microscopic preparations have been inspected and evaluated as have some 55 microtomes.
- Invaluable for an understanding of the progress of microscopy, this book provides a comprehensive reference for the historian of science and medicine as well as the collector.
- Handsomely illustrated with over 50 plates (4 in full colour) and 140 line drawings.


https://doi.org/10.1017/S002572730003338X Published online by Cambridge University Press

cased £22.50 net

Heinemann Educational Books

48 Charles Street, London W1X 8AH





(Sample illustration from text)



Medicine Science Technology

Rare Books, Manuscripts, & Prints

Catalogues Issued Libraries or important single volumes purchased

Jeremy Norman & Co., Inc.

442 Post Street San Francisco, Calif. 94102 [415] 781-6402 · Cable: LOGOS

THE ROYAL SOCIETY OF MEDICINE and THE ACADEMY OF MEDICINE, TORONTO

International meeting on "DISEASE IN ANCIENT MAN"

at

1 Wimpole Street, London W.1., on Monday, 5th to Wednesday, 7th March 1979.

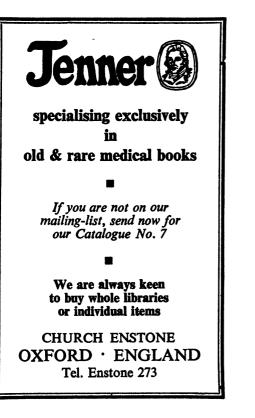
Registration fee: £25 (\$50.00), inclusive of coffee, tea, and buffet luncheon each day.

Information and application forms from: The Conference Secretary, Royal Society of Medicine, 1 Wimpole Street, London W1M 8AE. **Tercentenary Edition (1965)** of the Anatomy of the Brain and Nerves by Thomas Willis, edited by William Feindel, and published in two volumes folio by McGill-Queen's University Press.

Volume I, richly illustrated, contains essays by Wilder Penfield, William Feindel, Lloyd Stevenson, and Howard Denham. Volume II, a facsimile of the English translation by Pordage in 1681, includes the anatomical drawings by Christopher Wren and Richard Lower copied from the first edition of 1664.

This famous book by the Founder of Neurology is printed on Spanish mouldmade paper watermarked with the Willis crest and specially bound in Linson Vellum. Price for the two volumes is seventy-five dollars including postage.

Payment should be made to the Thomas Willis Fund, c/o The Director, Montreal Neurological Institute, 3801 University Street, Montreal, Quebec, Canada H3A 2B4.



INDEX-CATALOGUE OF THE LIBRARY OF THE SURGEON-GENERAL'S OFFICE

"America's greatest contribution to modern medicine" – Osler. Garrison-Morton 6763

Offers are invited (not to include postage) for a fine run of this unique achievement of medical bibliography:

First Series (1880–95); complete in 16 vols. Second Series (1896–1906); vols. I–XI (to Nyst).

(Some covers a little loose, otherwise in fair condition.)

Write to: R. L. Travers, Flat 1, 14 Prince Albert Road, London NW1 7SR.

MEDICAL BOOKS

Prints * Portraits

OLD, RARE,

& OUT-OF-PRINT

America's Largest Stock

All items are fully catalogued and classified, American and European, dating from the 15th to the 20th centuries particularly classical and unusual works, with emphasis upon history, biography, and specialized medicine. Lists issued in all fields of medicine.

We are eager to purchase small or large collections.

ARGOSY BOOK STORES

116 E. 59th St., N.Y., N.Y. 10022, PL, 3-4455 Books on the History of Medicine and Dentistry

Rare Books

•

We purchase collections Are you on our mailing list?

٠

RITTENHOUSE MEDICAL BOOK STORE

1706 Rittenhouse Square, Philadelphia, Pennsylvania 19103 Area Code: 215-545-6072