Laryngology & Otology

cambridge.org/jlo

Short Communication

*Joint first authors

HP Shah and AH Sheth take responsibility for the integrity of the data

Cite this article: Shah HP, Sheth AH, Abdou H, Lerner MZ. Initiatives for early medical student engagement with the field of otolaryngology – head and neck surgery. *J Laryngol Otol* 2023; **137**:577–581. https://doi.org/10.1017/S0022215122002122

Accepted: 9 September 2022 First published online: 28 September 2022

Key words:

Medical Education; Laryngoscopy; Surgery; Clinical Skills; Research; Mentorships

Author for correspondence:

Dr Amar H Sheth, Yale University School of Medicine, New Haven, Connecticut, USA E-mail: amar.sheth@yale.edu

Initiatives for early medical student engagement with the field of otolaryngology – head and neck surgery

H P Shah^{1,*} (D), A H Sheth^{1,*} (D), H Abdou¹ and M Z Lerner²

¹Yale University School of Medicine, New Haven, CT, USA and ²Division of Otolaryngology – Head and Neck Surgery, Department of Surgery, Yale University School of Medicine, New Haven, Connecticut, USA

Abstract

Objective. Early exposure and mentorship in surgical specialties like otolaryngology – head and neck surgery are critical for medical students. This paper presents initiatives implemented at our institution to engage early-career medical students with the field.

Methods. A hands-on laryngoscope workshop was organised, and a centralised online platform was created for research and mentorship opportunities using a collaborative project management tool. Both measures were advertised via e-mail to student interest groups and campus diversity groups. At the end of the workshop, participating students completed an online distributed survey.

Results. Students' perception of their knowledge of airway anatomy and related clinical scenarios significantly improved after the laryngoscopy workshop (p = 0.001 and p = 0.002, respectively). All attendees indicated that the workshop increased their comfort level with procedures and that they would recommend the workshop to colleagues. Nearly half of participants reported becoming 'very interested' in exploring otolaryngology – head and neck surgery through future elective courses.

Conclusion. Implementation of such initiatives at other institutions can generate medical student interest and may improve diversity in otolaryngology – head and neck surgery.

Introduction

Medical student exposure to otolaryngology – head and neck surgery is highly variable, often limited in medical curricula and mostly elective. Beyond exposure to otolaryngology – head and neck surgery content, relationships with otolaryngology faculty have been reported by students as one of the most important factors influencing their decision to pursue the specialty. Furthermore, medical students, particularly those underrepresented in medicine, cite limited exposure to the field and lack of mentorship as primary barriers to pursuing otolaryngology – head and neck surgery.

As recent trends require students to invest more time and effort to apply for competitive surgical specialties like otolaryngology – head and neck surgery, early exposure and mentorship are critical. We present initiatives implemented at our institution to engage early-career (first- and second-year) medical students with otolaryngology – head and neck surgery. These include: (1) a hands-on flexible laryngoscopy workshop to increase student interest in procedural specialties and knowledge of otolaryngology; and (2) a centralised online platform to access research and mentorship opportunities.

Methods and results

Flexible laryngoscopy skills workshop

A 90-minute workshop was designed, comprising two parts: case-based didactics and hands-on laryngoscopy practice. The workshop was advertised via e-mail to student interest groups and campus diversity groups. For the first 30 minutes, the otolaryngology faculty presented three clinical cases on common otolaryngological complaints. In this interactive exercise, students participated by asking history-taking and physical examination questions. Each case incorporated a flexible laryngoscopy video of the patient encounter so that relevant anatomy and pathology could be discussed. For the remaining hour, four groups of three to five students learned the steps of flexible laryngoscopy from faculty members and residents, and practised with rhinolaryngoscopes on mannequins with high-fidelity nasal and laryngopharyngeal anatomy (Figure 1) (Ambu, Ballerup, Denmark). At the end of the workshop, participating students completed a survey (Appendix 1), deemed exempt by the Yale University Institutional Review Board.

Centralised platform for research and mentorship opportunities

A centralised online platform was created using Trello Board, a web-based platform for shared notetaking, organisation and project planning. The application is a horizontal

© The Author(s), 2022. Published by Cambridge University Press on behalf of J.L.O. (1984) LIMITED

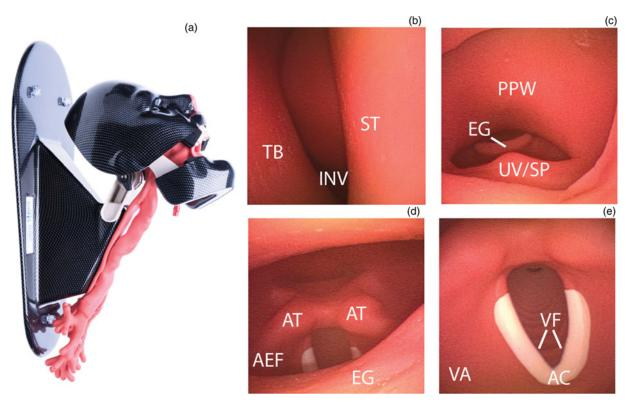


Fig. 1. (a) High-fidelity mannikin used during the workshop propped against a wall to recreate a patient in a sitting position (head rotated during workshop). (b) Nasal cavity with landmarks illustrating the turbinate (TB), septum (ST) and internal nasal valve (INV). (c) View of scope at the velopharynx illustrating the posterior pharyngeal wall (PPW), epiglottis (EG) and uvula of the soft palette (UV/SP). (d) View of scope at the oropharynx illustrating the epiglottis (EG), bilateral arytenoid (AT) and aryepiglottic folds (AEF). (e) View of the scope past the epiglottis illustrating the vallecula (VA), vocal folds (VF) and anterior commissure (AC).

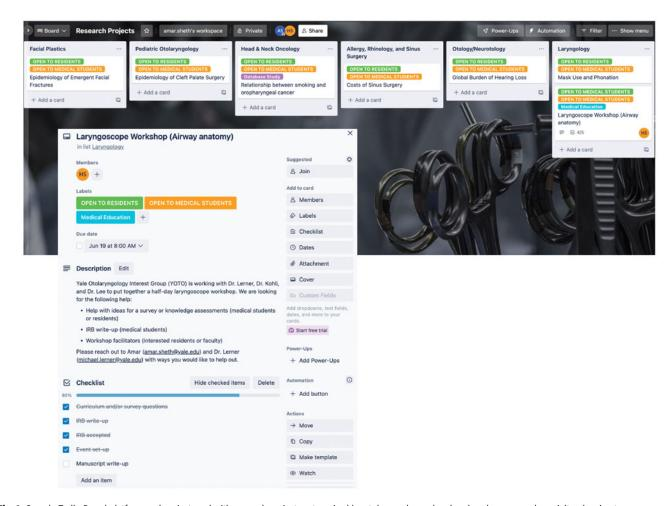


Fig. 2. Sample Trello Board platform and project card with research projects categorised by otolaryngology – head and neck surgery subspecialty, showing team members and checklist of action items.

canvas split into columns of notecards (Figure 2). The board housed columns for each subspecialty (i.e. facial plastics, otology and neurotology, sleep surgery); each card provided details about team members, status and remaining action items for projects. Through this board, trainees can contact faculty members about projects of interest to them and recruit other team members for their own projects.

Discussion

We designed and implemented two initiatives to foster interest in otolaryngology – head and neck surgery among first- and second-year medical students. Previous work on medical education strategies, specifically regarding otolaryngology – head and neck surgery skills workshops, has focused primarily on fourth-year medical students who had already decided to pursue otolaryngology – head and neck surgery. ^{5,6} Our flexible laryngoscopy workshop and centralised research platform have facilitated early-career medical students' exposure to and interest in the field, increased comfort with procedures, and improved access to mentorship and research resources.

Flexible laryngoscopy is a skill that residents are expected to master early in training. It takes six attempts, on average, for a novice medical student to become competent in performing flexible laryngoscopy. Simulation training and repeated practice have been shown to decrease both time to visualisation and the number of mucosal contacts. Given the ubiquity and importance of competency with laryngoscopy, it was chosen as the cornerstone of our workshop.

Eleven of 15 students who attended the workshop completed the survey (73.3 per cent response rate); students were in their first (72.7 per cent, n = 8) and second (27.3 per cent, n = 3) years (Figure 3a), with varying interest in procedural specialties (Figure 3b). Students' perception of their knowledge of airway anatomy and related clinical scenarios significantly improved after the workshop (p = 0.001 and p = 0.002, respectively) (Figure 3c). All attendees indicated that the workshop increased comfort with procedures, and the students were 'very likely' to recommend the workshop to colleagues. Nearly half of the students (54.5 per cent) indicated they were 'very interested' in exploring otolaryngology - head and neck surgery further through an elective module after this workshop, indicating potential long-term effects of this initiative. The workshop enabled students to interact with otolaryngology - head and neck surgery residents and faculty, which may also facilitate mentorship.

Contribution to scientific literature is an important consideration for the rigorous otolaryngology – head and neck surgery residency application process. The centralised research platform using Trello Board facilitates the sharing of information about otolaryngology – head and neck surgery specific conferences, research-related resources and ongoing projects in the department. It is a community resource being used by numerous faculty members, residents and students at our institution (Table 1). This centralised platform serves to foster collaboration across all levels of training, and ultimately helps trainees to develop relationships with faculty members for research and career mentorship.

Implementation of the initiatives presented here are a first step towards early exposure to otolaryngology – head and neck surgery. Students with several years of early exposure to a specialty, rather than a few short weeks during their third or fourth year of medical school, may be better equipped to determine if that specialty aligns with their career goals.⁹

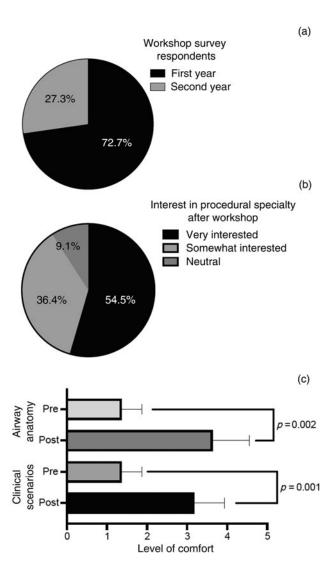


Fig. 3. (a) Workshop survey respondents' number of year(s) in medical school. (b) Post-workshop interest in procedural specialty. (c) Comfort level with airway anatomy and clinical scenarios, before and after workshop. Bar plot size represents median. Wilcoxon matched-pairs signed rank tests were used to compare and test statistical significance (p < 0.05).

Table 1. Cumulative Trello Board usage six months after implementation

Parameter	n (% of total)
Active members*	45
– Pre-clinical students [†]	17 (37.8)
– Clinical students [‡]	4 (8.9)
– Residents	10 (22.2)
– Faculty members	14 (31.1)
Projects added	29
- Head and neck surgery	3 (10.3)
– Facial plastics	3 (10.3)
– Laryngology	13 (44.8)
- Otology & neurotology	3 (10.3)
- Allergy, rhinology & sinus surgery	6 (20.6)
- Paediatric otolaryngology	1 (3.1)

*Active membership involves the creation, addition or modification of a research project card. [†]Medical students prior to the start of core rotations. [‡]Medical students after the start or completion of core rotations.

Formalised mentorship programmes⁹ that take place early in medical training and elective modules, both in-person and virtual, ¹⁰ can help students gain a more thorough understanding of the specialty and allow well-informed decisions about pursuing otolaryngology – head and neck surgery as a future career.

Conclusion

We present initiatives to enhance early-career medical students' engagement with otolaryngology – head and neck surgery, including: a hands-on flexible laryngoscopy workshop, and a centralised platform for research and mentorship opportunities. The workshop was effective for increasing student interest in otolaryngology – head and neck surgery and procedural specialties. Expansion of such initiatives to other institutions can generate medical student interest, prepare them for clinical rotations and help address barriers to diversifying otolaryngology – head and neck surgery.

Acknowledgements. This project was developed in collaboration with Ambu (Ballerup, Denmark), who provided mannikins and flexible laryngoscopes for use. HPS and AHS received funding from the Yale School of Medicine Office of Student Research; MZL received funding from the Yale Department of Surgery.

Competing interests. None declared

References

- 1 Ishman SL, Stewart CM, Senser E, Stewart RW, Stanley J, Stierer KD et al. Qualitative synthesis and systematic review of otolaryngology in undergraduate medical education. Laryngoscope 2015;125:2695–708
- 2 Wong K, Jang M, Gilad A, Levi JR. Quantifying medical student education and exposure to otolaryngology. Ann Otol Rhinol Laryngol 2017;126:493-7
- 3 Johnson BC, Hayden J, Jackson J, Harley R, Harley EH. Hurdles in diversifying otolaryngology: a survey of medical students. *Otolaryngol Head Neck Surg* 2022;**166**:1161–5
- 4 Kaplan AB, Riedy KN, Grundfast KM. Increasing competitiveness for an otolaryngology residency: where we are and concerns about the future. Otolaryngol Head Neck Surg 2015;153:699–701
- 5 Dermody SM, Masciello M, Malekzadeh S. A multispecialty critical airway simulation course for medical students. *Laryngoscope* 2021;131:1482–6
- 6 Keilin CA, Farlow JL, Malloy KM, Bohm LA. Otolaryngology curriculum during residency preparation course improves preparedness for internship. *Laryngoscope* 2021;131:E2143–8
- 7 Laeeq K, Pandian V, Skinner M, Masood H, Stewart CM, Weatherly R et al. Learning curve for competency in flexible laryngoscopy. Laryngoscope 2010;120:1950–3
- 8 Deutschmann MW, Yunker WK, Cho JJ, Andreassen M, Beveridge S, Bosch JD. Use of a low-fidelity simulator to improve trans-nasal fibre-optic flexible laryngoscopy in the clinical setting: a randomized, single-blinded, prospective study. J Otolaryngol Head Neck Surg 2013;42:35
- 9 Sethia R, Sheehan CC, Danforth D, Essig G, Teknos TN, Elmaraghy CA. ENT mentorship program for preclinical medical students. *Otolaryngol Head Neck Surg* 2020;**163**:198–203
- 10 Chao TN, Frost AS, Brody RM, Byrnes YM, Cannady SB, Luu NN et al. Creation of an interactive virtual surgical rotation for undergraduate medical education during the COVID-19 pandemic. J Surg Educ 2021;78:346–50

Appendix 1. 'YOTO' Laryngoscope Workshop

[Start of block: default question block]

Q2. Dear Student,

Thank you for participating in the Otolaryngology Skills Workshop. We hope to expand this workshop and would greatly appreciate your input on what went well and what can be improved.

Your participation is voluntary. All answers provided are confidential and identities of participants are anonymous. We do not anticipate any risks from participating in this survey. Your participation infers informed consent. The survey should take no more than 3–5 minutes.

If you have any questions about the survey, please contact Dr. Lerner at Michael.lerner@yale.edu.

Thank you!

Q1. Which year of medical school are you currently in?

- O MS1
- O MS2
- O MS3
- O MS4
- O Research year (MS5)
- O PhD of MD/PhD

Q2. Please rate your prior exposure to the field of otolaryngology (1 = no exposure, 5 = strong clinical exposure)

- \bigcirc 1 = no exposure
- 0 2
- 0 3
- 0 4
- O 5 = strong clinical exposure

Q3. If you are interested in a surgical specialty, have you already decided on a specialty or subspecialty?

- O Yes
- O No, I am completely undecided
- O No, but I've narrowed it down to a few

Q4. How strong is your interest in a procedural specialty (e.g. surgery, anaesthesia, emergency medicine, etc.) *after* this workshop?

- O Very interested
- O Somewhat interested
- Neutral
- O Not very interested
- O Not interested at all

Q5. How interested are you in further exploring otolaryngology through an elective *after* this workshop?

- O Very interested
- O Somewhat interested
- Neutral
- O Not very interested
- O Not interested at all

Q6. How did this Otolaryngology Skills Workshop experience impact your comfort with procedures?

- O Increased my comfort
- O No change
- O Decreased my comfort

Q7. On a scale of 1-5 (1 = not comfortable at all, 5 = very comfortable), how comfortable were you with airway anatomy *before* this workshop?

- 1 = not comfortable at all
- 0 2
- 0 2
- O 3
- \bigcirc 5 = very comfortable

Q8. On a scale of 1-5 (1= not comfortable at all, 5= very comfortable), how comfortable were you with airway anatomy *after* this workshop?

- 1 = not comfortable at all
- 0 2
- 0 3
- 0 4
- O 5 = very comfortable

Q9. On a scale of 1–5 (1 = not comfortable at all, 5 = very comfortable), how comfortable were you with clinical scenarios involving examination of the nasopharynx/oropharynx/larynx <i>before</i> this workshop?	○ 4○ 5 = very comfortable
 1 = not comfortable at all 2 3 	Q11. How likely are you to recommend this Otolaryngology Skills Workshop to a classmate or colleague?
O 3 O 4 O 5 = very comfortable	Very likelySomewhat likelyNeutral
Q10. On a scale of 1–5 (1 = not comfortable at all, 5 = very comfortable), how comfortable were you with clinical scenarios involving examination of the nasopharynx/oropharynx/larynx <i>after</i> this workshop?	Somewhat unlikelyNot likely at all
 1 = not comfortable at all 2 3 	Q12. Please let us know if you have any other feedback about the workshop experience. [End of block: default question block]