

Exploring connections between the VLBI and optical morphology of AGNs and their host galaxies

David Fernández Gil[®], Jeffrey A. Hodgson and Benjamin L'Huillier

Sejong University, Dept. of Physics and Astronomy, Seoul, South Korea

Abstract. We analyse VLBI and optical images of AGNs and their host galaxies and look for statistical correlations between the shape and orientation of the galaxy and the direction of the jet. We utilise the Astrogeo catalogue, which has over 9000 VLBI sources, many of those with a clear core-jet like structure that allows for the jet position angle to be reliably determined. We then use the VLBI source positions to search for optical counterparts within various optical surveys. In order to parameterise the orientation and shape of the host galaxy, we fitted a Gaussian elliptical model to the optical image, taking the PSF into account. We check our own shape parameters from this fit against the ones provided by the optical surveys. As of yet, no clear correlation between the galaxy morphology and the jet direction is seen.

Keywords. AGN jets | Host galaxies | Optical counterparts | VLBI | Astrogeo | SDSS | Jet direction | Galaxy morphology

1. Introduction

Active Galactic Nuclei (AGN) are compact central regions of galaxies that can produce relativistic jets. These jets, when pointed towards Earth, are referred to as blazars and can be detected via VLBI. AGN play an active role in star-formation feedback and are useful for studying distant galaxies due to their high brightness (Urry and Padovani 1995).

The study aims to investigate the correlation between small-scale jet properties and large-scale host galaxy characteristics, specifically examining the correlation between jet orientation and host galaxy optical shape. The expectation is that the jets may be perpendicular to the plane of the host galaxy; however, factors such as interaction with the environment, energy changes, projection and relativistic effects can complicate this relationship. The goal is to use a large sample to determine if there are any statistically significant generalities in the orientation of the jets relative to their host galaxies.

2. Observations

We utilize the Astrogeo VLBI catalogue, a geodetic catalogue, to gather data from over 9000 VLBI sources. The catalogue includes the coordinates of the sources and the jet position angle (PA, Plavin et al. 2022). The optical counterpart and shape parameters of the host galaxies are obtained from several optical surveys, indicated in Table 1.

3. Methods

We perform a cross-match by using the VLBI coordinates as a reference and searching for the closest optical source within 5 arcseconds. Shape parameters are obtained from published optical surveys (refer to Table 1). Additionally, we download the images and

[©] The Author(s), 2023. Published by Cambridge University Press on behalf of International Astronomical Union.

Survey Name	Median Seeing	Band	Good fit definition	Reference
Sloan Digital Sky Survey (SDSS)	1.43"	r	type 'GALAXY'	Abdurro'uf et al. (2022)
Dark Energy Spectroscopic Instrument (DESI)	1.2"	g	type 'Sérsic'	Dey et al. (2019)
Kilo Degree Survey Golden Catalogue (KiDS)	0.7-0.9"	g	b > 2px, stellar index < 0.5	de Jong et al. (2013)
Skymapper	2.6"	g	b > 2px, stellar index < 0.5	Murphy et al. (2009)

Table 1. Information about the optical surveys and their shape parameters.

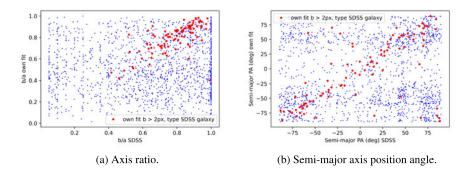


Figure 1. Comparison between our Gaussian fits and SDSS shape parameters. In red are the cases where the semi-minor axis of our fit is greater than 2 pixels and SDSS classifies the fit as 'Galaxy' type (resolved).

PSF of the optical counterparts in SDSS and forward-model their brightness distribution performing our own simple elliptical Gaussian fit (Finner et al. 2023). This provides the PA of the major and minor axis of the galaxy and the axis ratio. The VLBI jet's PA is then compared to the minor axis PA of the fitted ellipse, as this axis represents the perpendicular direction to the projected galaxy image.

4. Results

We first compare the results of our Gaussian fit with the parameters provided by the SDSS collaboration (Abdurro'uf et al. 2022). We define a good fit as when the semi-minor axis is greater than 2 pixels. A good fit from the SDSS is defined as when the catalogue classifies the source as type 'GALAXY' (resolved). In Figs. 1a and 1b we plot all fits (blue) and good fits (red) from both. We can see that the good fits are correlated.

We then include optical shape data from the other optical surveys that are listed in Table 1. For sources that are in both SDSS and DESI, we also compare our Gaussian fits with their shape parameters. A good fit in DESI is defined as when the shape model of the source is classified as 'Sérsic'. As can be seen in Figs. 2a and 2b, the good fits are also correlated. The horizontal lines of blue dots just show many cases where DESI could not resolve the shape, so it just assigned a PA of zero and axis ratio of one.

We perform a similar analysis using KiDS and Skymapper and find that for the good fit cases the results are correlated (see Table 1 for the definition of a good fit in each survey).

We find that the simple Gaussian fit performs well. However, there are some outliers. We individually inspect some of these cases and find that the outliers in the corners of Figure 1b correspond with cases where the 2-spin symmetry made the position angle of the semi-major axis jump from +90 to -90 even if the difference is slight. The other

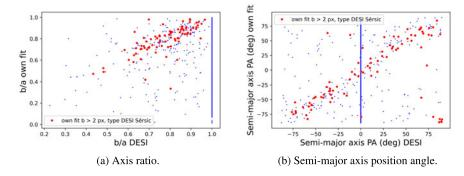


Figure 2. Comparison between our Gaussian fits and DESI shape parameters. In red are the cases where the semi-minor axis of our fit is greater than 2 pixels and DESI classifies the fit as 'Sérsic' type (resolved). The horizontal lines of blue dots just show many cases where DESI could not resolve the shape, so it automatically assigned a PA of zero and axis ratio of one.

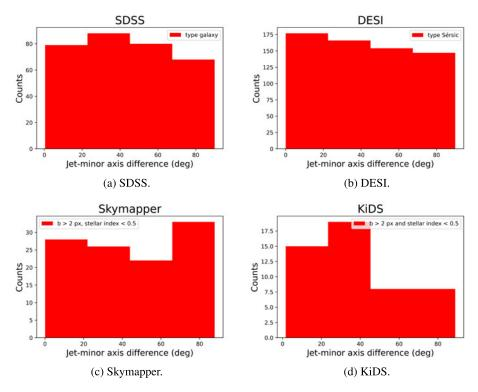


Figure 3. Angle between the jet of the AGN and the semi-minor axis of the fitted shape of the host galaxies by the different optical catalogues, only including the cases where the fit was good, according to our criteria in Table 1.

outliers are QSO objects which, although marked as resolved by the catalogues, are actually not well resolved and could not be fit correctly.

Figs. 3a, 3b, 3c and 3d contain histograms with the angle between the jet and the semiminor axis of the galaxies for each database, only using the 'good fit' cases as defined previously and in Table 1. In Figure 4, we plot a combined histogram with all surveys together, using the mean value of the angle difference if the source is present in several surveys.

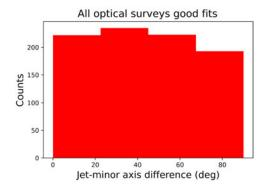


Figure 4. Combined histogram from the ones in Figs. 3a, 3b, 3c and 3d.

5. Discussion and conclusions

Overall, no clear angle preference for the jet is found. However, it is interesting that there may be hints of a signal in the highest resolution data (e.g. DESI and KiDS). Nevertheless at this stage no strong claims can be made. Adding more high resolution optical data (e.g. Dark Energy Survey and/or Hubble Space Telescope) may ultimately resolve the question. In any case, even if a signal is not detected, this still has important implications for fields as diverse as stellar and extra-galactic astrophysics.

References

Abdurro'uf and 340 colleagues 2022. The Seventeenth Data Release of the Sloan Digital Sky Surveys: Complete Release of MaNGA, MaStar, and APOGEE-2 Data. The Astrophysical Journal Supplement Series 259. doi:10.3847/1538-4365/ac4414

Dey, A. and 160 colleagues 2019. Overview of the DESI Legacy Imaging Surveys. The Astronomical Journal 157. doi:10.3847/1538-3881/ab089d

Finner, K. and 7 colleagues 2023. Near-IR Weak-Lensing (NIRWL) Measurements in the CANDELS Fields I: Point-Spread Function Modeling and Systematics. arXiv e-prints. doi:10.48550/arXiv.2301.07725

de Jong, J. T. A. and 58 colleagues 2013. The Kilo-Degree Survey. The Messenger 154, 44–46. Murphy, S. and 6 colleagues 2009. SkyMapper and the Southern Sky Survey: A Valuable Resource for Stellar Astrophysics. The Eighth Pacific Rim Conference on Stellar Astrophysics: A Tribute to Kam-Ching Leung 404, 356. doi:10.48550/arXiv.0806.1770

Plavin, A. V., Kovalev, Y. Y., Pushkarev, A. B. 2022. Direction of Parsec-scale Jets for 9220 Active Galactic Nuclei. The Astrophysical Journal Supplement Series 260. doi:10.3847/1538-4365/ac6352

Urry, C. M., Padovani, P. 1995. Unified Schemes for Radio-Loud Active Galactic Nuclei. Publications of the Astronomical Society of the Pacific 107, 803. doi:10.1086/133630