<sup>©</sup> 2020 Universities Federation for Animal Welfare The Old School, Brewhouse Hill, Wheathampstead, Hertfordshire AL4 8AN, UK www.ufaw.org.uk Animal Welfare 2020, 29: 209-219 ISSN 0962-7286 doi: 10.7120/09627286.29.2.209

# Do rabbits need each other? Effects of single versus paired housing on rabbit body temperature and behaviour in a UK shelter

CC Burn\* and P Shields

The Royal Veterinary College, Hawkshead Lane, North Mymms, Herts AL9 7TA, UK \* Contact for correspondence: cburn@rvc.ac.uk

#### Abstract

In the wild, rabbits (Oryctolagus cuniculus) are social but territorial. Recent surveys suggest that over half of pet rabbits are housed singly. We aimed to compare welfare in single versus paired rabbits. We predicted singletons would show more abnormal or escape behaviour, greater stress responses to handling, and reduced body temperature (being unable to huddle with another individual when cold), but that pairs may show aggression. This study was conducted during winter at a rabbit-only rescue centre, and included 45 rabbits, comprising 15 housed singly and 15 pairs. Like most pet rabbits, they were housed either outdoors or in unheated outbuildings. Singletons were mostly in smaller enclosures than pairs. Home-pen observations (40 min) revealed bar-biting in 8/15 single rabbits compared with 0/30 of the paired ones. No other behavioural effects of social housing reached significance, and enclosure size showed no significant effects. Body temperature was significantly lower in singletons than pairs, with at least  $0.5^{\circ}$ C mean difference. On colder days, rabbits adopted compact postures more, and relaxed postures less frequently. After handling, pairs resumed normal behaviour significantly more quickly than singletons in the home-pen ( $3.0 \ \pm 0.3$ ] versus  $8.3 \ \pm 1.3$ ] s, respectively). Aggression was never observed. The results indicate that social housing reduces bar-biting, aids thermoregulation, and may help buffer stress. Rabbit owners should be encouraged to meet the need for rabbits to be housed with an appropriate conspecific in a suitably large, sheltered enclosure.

Keywords: abnormal behaviour, animal welfare, rabbits, social buffering, social isolation, thermoregulation

#### Introduction

In the wild, rabbits (Oryctolagus cuniculus) are a social species, but surveys indicate that between 54 (People's Dispensary for Sick Animals [PDSA] 2018) and 58% (Rooney et al 2014) of UK pet rabbits are kept singly, and single housing is also common in rabbits kept by UK breeders (Gosling et al 2018). Approximately 63% of pet rabbits are kept singly in Australia (Howell et al 2015), and around 50% in The Netherlands (Schepers et al 2009) and the US and Canada (Welch et al 2017). This is potentially a violation of one of the Five Needs outlined in the UK Animal Welfare Act (2006): that "animals should be housed with, or apart, from other animals as appropriate for the individual and species". In a survey of people buying rabbits in the UK, 60% believed that human company could suffice instead of a second rabbit, and 40% were planning to keep their new rabbit alone (Edgar & Mullan 2011). In a Delphi consultation involving eleven rabbit welfare experts (seven continuing to completion), inappropriate social grouping was recognised as being a severe and lasting welfare issue, but it was not selected as a key priority issue for rabbit welfare (Rioja-Lang et al 2019). There are arguments both for and against social housing of rabbits.

# Potential reasons for solitary housing of rabbits

While a social species, wild rabbits are territorial, occupying individual burrows within a larger warren where the habitat allows, and defending them from intruders (Cowan 1987a,b). Aggression in captive rabbits constitutes a welfare concern for the victim due to potential wounding and social stress, as well as possibly for the aggressor, depending on the reasons for aggression. Rabbits can be difficult to pair successfully because of aggressive behaviour (Crowell-Davis 2007). Approximately 48 of 52 pet rabbits housed with at least one other rabbit in a UK survey showed a degree of antagonistic behaviour (chasing and mounting), but only four had ever been injured by their companion, and all owners reported their rabbits' relationships as 'friendly', rather than aggressive (Mullan & Main 2006). In another survey of over 1,000 rabbit owners, approximately one quarter of rabbits were reported to at least occasionally show aggression, competition and/or avoidance towards each other (Rooney et al 2014), so it is conceivable that in some cases, social housing could negatively affect rabbits. In a study of rabbit preference, both dominant and subordinate laboratory rabbits showed a preference to be apart from their pen-mates, but only if the solitary pen was of equal size and quality to the group pen;



if it was small and barren, they preferred to be in the homepen with their group (Held *et al* 1995).

Owners' reasons for solitary housing may include financial and space limitations (Edgar & Mullan 2011), concern that rabbits might fight (Crowell-Davis 2007), and possibly a sense of it being 'normal' to own 'a rabbit' (eg the current authors' Google<sup>™</sup> search on 9 January 2020 for 'getting a pet rabbit' returned 151,000 hits, whilst 'getting pet rabbits' returned 906 hits). Importantly, rabbits may also be kept singly to avoid unintended breeding if there is a risk that entire rabbits of the opposite sex are housed together (eg through lack of confidence in rabbits being accurately sexed [Antinoff 1999], through reluctance to neuter rabbits [Edgar & Mullan 2011], or at breeding establishments [Gosling et al 2018]). Unplanned breeding and thus having too many rabbits is the most common reason declared for rabbit relinquishments in the UK (Ellis et al 2017). There may, however, be negative welfare consequences to solitary housing.

### Potential reasons for social housing of rabbits

Tests of motivation, in which rabbits pushed through weighted doors to access different resources, showed that rabbits seek social contact almost as much as food, and more than the other resources tested (a raised platform or extra space [Seaman et al 2008]) (but see Held et al 1995). This motivation for companionship may be partly due to perceived security when with a conspecific, via a phenomenon known as 'social buffering'. Consistent with this, lone pet rabbits behaved more fearfully than socially housed ones in an open-field test (Schepers et al 2009). In other social species, social housing also decreased stress responses to challenges (eg in calves [Bos taurus] [De Paula Vieira et al 2010] and rats [Rattus norvegicus] [Sharp et al 2002]). Social housing even improved wound-healing rates compared with rates in singly housed animals (eg in mice [Mus musculus] [Van Loo et al 2007]).

Single housing may increase the risk of abnormal or escaperelated behaviour. In laboratory rabbits, singletons in standard cages showed significantly more bar-biting and digging behaviour compared with paired ones in larger cages or pens (Podberscek *et al* 1991; Chu *et al* 2004). Single housing also decreased activity levels and increased rates of abnormal and escape-related behaviour in rats (Hurst *et al* 1997, 1998). It is thus possible that single housing may decrease activity and increase abnormal or escape behaviour in companion or shelter rabbits, similarly.

Social housing may also enable thermoregulation via huddling when ambient temperatures are low or conditions are damp. Body temperature was significantly higher in socially than singly housed hamsters (*Phodopus sungorus*) (Kauffman *et al* 2003) and — at night only — mice (Van Loo *et al* 2007). This could be important for pet rabbits in the UK (where temperatures average around 5°C during winter and regularly drop below freezing at night), because over 71% of such rabbits are reported to live outdoors or in unheated sheds or out-houses (Rooney *et al* 2014).

# Study hypotheses

We thus predict that compared with single rabbits, those pair-housed will:

• Be more active and perform less abnormal or escape behaviour in the home-cage;

• Have warmer body temperatures and, correspondingly, less compact, heat-conserving postures;

• Have lower heart rates and settle more quickly after handling and temperature measurement; but

• May show occasional aggression.

This study was carried out at a rescue shelter housing only rabbits, which held up to 200 animals at the time of the study. The work was designed with the agreement and advice of the shelter's founder and manager.

## **Materials and methods**

## Study animals and husbandry

The study comprised 15 single rabbits and 15 pairs of rabbits (45 rabbits in total). Rabbits received feed pellets (Burgess<sup>™</sup>, Pickering, UK) and fresh vegetables daily, water and hay ad libitum, and were provided with environmental enrichment (tunnels, artificial warrens and chew toys). Paired rabbits were housed outdoors in large  $(1.83 \times 0.91 \text{ m [length} \times \text{width]})$ hutches or walk-in aviaries up to  $3.05 \times 2.44$  m, while single rabbits were in large indoor or outdoor hutches  $(1.52 \times 0.61,$  $1.83 \times 0.61$ , or  $1.22 \times 1.22$  m), or pens up to  $1.83 \times 1.22$  m. All enclosures had bars that could be bitten, with more bars in larger enclosures generally, although the precise area of bars per enclosure was not quantified. No rabbits were singly housed for the purposes of the study. Instead, some of the rabbits had arrived singly at the rescue centre, or their partner had died, and, after a few weeks of acclimatisation (and after recovery from neutering if necessary), attempts were made to bond them with a compatible partner according to the normal procedures at the rescue centre (Enright 2015). Bonding was usually successful, but with certain individuals it could take many weeks to find the right partner if any could be found. Most socially housed rabbits comprised neutered female-male pairs, but occasionally they comprised rabbits of the same sex (eg siblings). No bonding sessions were delayed for the sake of the study.

For inclusion in the study, rabbits had to have been present at the rescue centre for at least two weeks prior to the start of observations, and all the pairs established for at least three weeks. The rescue centre manager advised as to which rabbits would be suitable for inclusion in the study on the basis of health and handleability. Only healthy rabbits accustomed to handling were used. Unwell rabbits or those likely to be particularly fearful or aggressive during handling were excluded. We did not restrict the rescue manager's selection in terms of breed, age, and sex.

Rabbits were habituated to the presence of the observer (PS) during twice-weekly pilot observations over a period of up to six weeks, and the observer also assisted with rabbit husbandry during that time.

The project received ethical approval from the Clinical Research Ethical Review Board at the Royal Veterinary College (URN 2015 1372).

<sup>© 2020</sup> Universities Federation for Animal Welfare

Category	Behaviour	Description	Status
Location	Front of cage	Rabbit's nearest body part is within 2 inches of the front of the pen	State
	Back of cage	Rabbit's furthest body part is within 2 inches of the back of the pen	State
	Out of sight	Observer unable to see rabbit	State
Maintenance and investigation	Drinking	Lapping up water with tongue	Event
	Feeding	Taking food material into mouth chewing and swallowing – from food dispenser or floor	State
	Grooming	Self-groom: A full body groom is usually preceded by air-boxing. The forelimbs are licked and passed over the head and ears, prior to licking/nibbling of fur over the rest of the body	Event /
Posture	Huddled*	Two or more rabbits resting in physical contact with each other	State
	Compact posture	Rabbit is stationary with limbs tucked under and ears down	State
	Relaxed posture	Rabbit is stationary with body stretched out and limbs sprawled. Ears may be up	State
	Resting	Stationary in any sitting or lying posture except 'Compact', 'Relaxed' , and 'Sleep' which are defined separately	State
	Sleep	Lying or sitting with both eyes closed, ears usually flat against the back. Facial twitching and rapid eye movements may be seen	State
Possible abnormal	Bar-biting	Biting the bars of the enclosure	Event
Social behaviour*	Aggressive behaviour	Biting, chasing, or fighting another rabbit. May include submission, parallel running, circling, tail-flagging, or urine spraying in this aggressive context	Event
	Sexual behaviour	Mounting and/or lordosis. May include chasing, parallel running, submission, circling, tail-flagging or urine spraying in this sexual context	Event
	Social behaviour	Allogrooming, bowing, nose-nose contact, or nose-tail contact, sniffing each other, or nudging each other	Event

#### Table I Ethogram of key rabbit behaviour.

The ethogram was adapted from Hawkins et al (2008). States were recorded instantaneously at 2-min intervals, whilst Events were recorded on a one-zero schedule within the 2-min intervals. \* Some behaviour was only possible for paired rabbits. For full ethogram, see supplementary material to papers published in *Animal Welfare*: https://www.ufaw.org.uk/the-ufaw-journal/supplementary-material).

### Behavioural observations in the home pen

Each rabbit/pair was observed for two 20-min periods between 1000 and 1600h on the same day during January and February 2015. The two observations were separated by approximately 2.5 h (mean  $[\pm \text{SEM}] = 156.4 \ [\pm 9.4]$  min) and timed to avoid mealtimes and husbandry activities. The observer (PS) stood 0.6–0.9 m from the front of the rabbits' enclosures and recorded behaviours defined using an ethogram devised during pilot observations (Table 1).

Every 2 min during each observation period, defined states, such as posture and location, were recorded instantaneously, while the frequencies of more fleeting event behaviours, such as bar-biting or grooming, were recorded using one-zero sampling during the intervening 2-min periods (Martin & Bateson 2007). For pairs, scan sampling was used to equitably record the behaviour of both rabbits within each 20-min period (there was no need for this for singletons, as only one rabbit was present). Resource constraints meant it was impossible to systematically video the behaviour for subsequent blind inter-observer reliability testing. The observer was aware of the risk of unconscious bias, and accepted the responsibility of ensuring that the data reflected the rabbits' behaviour, rather than any presumptions about the harms or benefits of social housing.

# Handling and physiological measurements

To test the social buffering hypothesis, the response of the rabbits to gentle handling on a table to take their body temperature was monitored. This was carried out after the home pen observations and on a different day. All the rabbits in the study were used to being handled, so relatively little stress was anticipated, but the precise handling experience used here was unusual for the rabbits. Handling was carried out by PS and an assistant, under the advice and close supervision of the highly experienced rescue centre manager. The rabbits were monitored closely for signs of stress (eg proactive responses, such as struggling or avoidance, and reactive responses such as tension or 'freezing'). If these were observed the rabbit would be immediately returned to its carrier and given a treat before being returned to the home pen.

We used an in-ear thermometer (Braun ThermoScan® ExacTemp Ear Thermometer, Braun GmbH, Kronberg, Germany) to take rabbit temperatures. However, during pilot studies, we discovered that readings were only realistic for lop-eared rabbits; for rabbits with wild-type ears, the readings were often implausibly low. This led to numerous missing values. We continued to use the ear thermometer, but also used a digital plastic rectal thermometer (Brannan<sup>TM</sup>, S Brannan & Sons, Cleator Moor, UK) that

was used at the rescue centre and reported by staff to be generally well tolerated by the rabbits. To record rectal temperature, a rabbit was placed on the table, and a lubricant gel (KY Jelly®, Johnson & Johnson, Maidenhead, UK) was applied to the anus; one arm was lightly curved around the rabbit for security and to discourage movement, but not to prevent it. The thermometer was then gently inserted into the anus to 1.5 cm depth, the minimum to ensure the bulb was no longer exposed. The thermometer was sterilised using Milton<sup>™</sup> (Procter & Gamble UK, Weybridge, UK) fluid between rabbits. At no point was any rabbit turned onto its back, as is recommended in various veterinary texts, as this would have caused tonic immobility (Oxley et al 2018). If any rabbit showed persistent signs of resistance or relatively intense stress, the process would be stopped immediately. For paired rabbits, their pen-mate was close by and within view, inside the carrier used to transport the rabbits from their pens to the table.

After ear and rectal temperature readings were taken, the rabbits' heart rates were monitored using a paediatric stethoscope (Littmann® 3100 Electronic Stethoscope, 3M Health Care, St Paul, USA). To do this, the rabbits' forelimbs were elevated slightly and the stethoscope applied to the chest for 20–30 s. The entire handling process lasted 5–10 min per rabbit.

Time to settle was recorded as the latency between being placed back into their home pen and onset of the resumption of normal behaviour, specifically eating, drinking, grooming or re-emerging from their shelter had they entered it.

### Statistical analysis

For home-cage behaviour, data were summarised as the total number of time-points in which each behaviour was observed (max = 20 for a behaviour observed at every 2-min interval over the full 40 min). To control for there being two rabbits per pair and enable contribution of data from all rabbits to the final dataset, values were averaged for pairs.

Data were analysed using SPSS (version 24, IBM™). For behaviour and other measured responses that generated normally distributed model residuals, General Linear Models were used. Some single rabbits were housed in enclosures within a barn, so to account for the partial overlap of single housing with indoor housing, three housing treatments were compared: paired, single outdoors and single indoors. This variable was used as a predictor when possible. For variables with too many missing values, this was not possible, so separate models testing social condition and then enclosure location were run instead. Other predictors tested as covariates alongside the housing treatment(s) were age, days spent at the shelter, rabbit size and enclosure space per rabbit. Some of the predictors correlated (eg younger rabbits tended to have been at the shelter for less time than older rabbits), so if a model could not support both together, separate models were run, first with one of the predictors and then with the other. Breed was too diverse to be meaningfully included, and sex could not be included because pairs mostly comprised one rabbit of each sex. The residuals were checked for normality and responses were transformed using square-root or log functions if necessary.

For responses relevant to thermoregulation (body temperature, compact/relaxed posture and huddling), the average environmental temperature on the day of the measurement (estimated from http://www.weatheronline.co.uk) was also included as a predictor to account for some days having been colder than others.

For temperature, heart rate and time to settle down after handling, only data from the first rabbit to be handled within a pair were used in the above analysis, because the first rabbit had more of an equivalent experience to the singletons (the second rabbit had to wait in its carrier while the first was handled). Additionally, General Linear Mixed Models were performed to assess whether temperature, heart rate or settling down was affected by the order in which the rabbits were handled (first or second within a pair), alongside the other predictors listed above. There was no significant order effect so, when the ear temperature model initially could not run because there were too many missing values for the first rabbits, the average values for each of the pairs were used instead for that variable.

When data included many zeros, the data were converted to binary form and tested using binary logistic regression, using the same predictors as described above. However, bar-biting showed complete separation of data (the response was entirely absent in paired rabbits), so social condition had to be excluded from the model, and its effect tested separately using a non-parametric binomial test.

## Results

### **Demographics**

Details of rabbit signalment and housing is shown in Table 2. Just 4/15 singletons were does (females), compared with 14/30 paired rabbits. There was a wide range of sizes and breeds in both groups. Singletons were younger than paired rabbits, with means of approximately one year and ten months versus three years and ten months, respectively, and had been at the rescue centre for less time. Two of the singletons were single because they had previously been in an agonistic relationship, but all rabbits were successfully paired after completion of the study.

The enclosures were heterogeneous, with many being handmade or donated. Singletons had smaller enclosures than pairs, but there was a degree of overlap in terms of space per rabbit, with singletons in the largest enclosures having more space per rabbit than paired individuals in the smallest social enclosures (Table 2). Most rabbits were housed outdoors, but five singletons were housed in enclosures within a barn.

### Home pen behaviour

Single rabbits were significantly more likely to show barbiting behaviour than paired individuals; whilst over half the single rabbits showed the behaviour, no paired ones were observed performing it (singletons bar-biting = 8/15 rabbits; pairs = 0/15 pairs; P < 0.001; Figure 1). Although single rabbits had smaller enclosures than pairs (Table 2), space per rabbit had no significant effect on bar-biting (P = 0.488), and neither did being outdoors versus in the barn (P = 0.371).

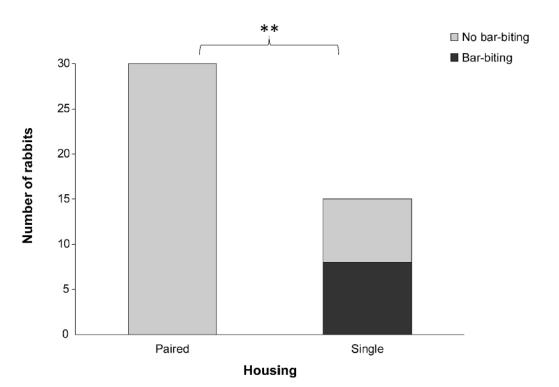
© 2020 Universities Federation for Animal Welfare

Signalment	Singletons (n = 15)	Pairs (n = 30; 15 pairs)	
Sex	<pre>11 bucks (neutered); 4 does (3 spayed; 1 entire)</pre>	14 buck-doe pairs (neutered); 1 buck-buck pair (neutered)	
Mean (± SEM) age; (min-max) (years)	I.87 (± 0.43); (0.3–6)	3.85 (± 0.35); (1.4–8.4)	
Size category (n)	L (×3), M (×5), S (×4), XS (×3)	XL (×2), L (×3), M (x17), S (×6), XS (x2)	
Breed	Dwarf lop (×3), Crossbreed (×3), English lop (×1), Harlequin (×1), Lionhead (×2), Lion lop (×1), Netherland dwarf (×1), Other lop (×2), Rex (×1)	Cashmere (×2), Crossbreed (×8), Dutch (×2), French lop (×1), Giant Papillon (×1), Harlequin (×1), Lionhead (×3), Netherland dwarf (×1), Netherland lop (×1), Other lop (×6), Other non-lop (×2), Rex (×2)	
Proportion arriving single at rescue centre	1/15	6/30	
Estimated time at shelter until handling (days; median [IQR])	288 (119–378)	592 (498–994)	
Enclosure size (m <sup>2</sup> ; median [IQR])	1.11 (0.93–1.45)	1.95 (1.67-4.46); per rabbit = 0.98 (0.84-2.23)	
Proportion of enclosures in the barn versus outside	5/15	0/15	

Table 2 S	ignalment and	housing o	of single and	paired rabbits.
-----------	---------------	-----------	---------------	-----------------

Ages and breeds are as recorded by the relinquishing owners or estimated by the rescue centre staff. Rabbit sizes were subjectively scored by a single observer and ranged from extra large (XL) to extra small (XS).

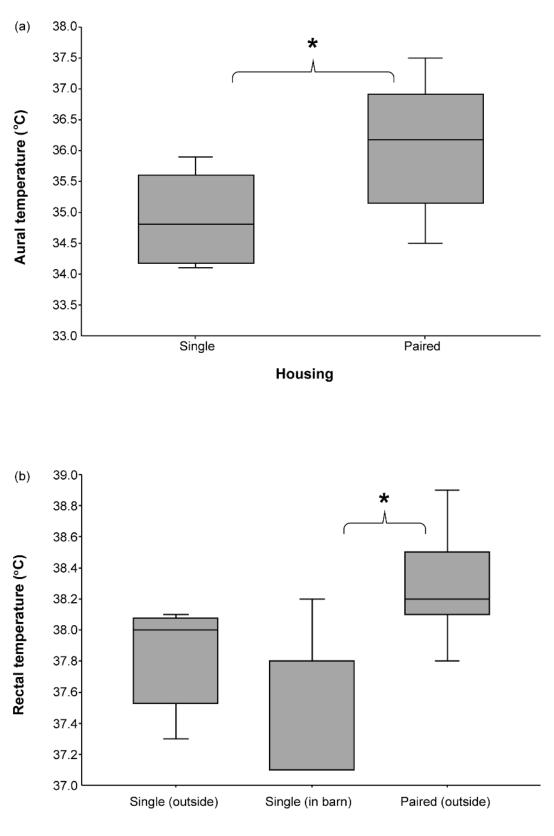
Figure I



Numbers of rabbits showing bar-biting. Dark grey = bar-biting was observed; light grey = bar-biting was not observed. \*\* Single-housed rabbits were significantly more likely to show bar-biting than pairs (P < 0.001).

## 214 Burn and Shields

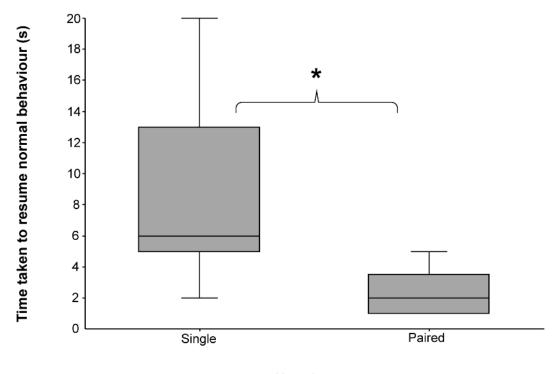




# Housing

Body temperatures of single and pair-housed rabbits. Temperature was digitally recorded both (a) aurally and (b) rectally. Single rabbits were analysed separately according to whether they were housed outside or in a barn where possible, but this could not be done for aural temperature due to missing data (only two of the rabbits in the barn had ear temperature values). \* P < 0.05.

© 2020 Universities Federation for Animal Welfare



# Housing

Time taken for paired and single-housed rabbits to settle after handling. \* Singletons took significantly longer to resume normal behaviour than pairs (P = 0.036).

Of the other behaviours that could be performed by rabbits in both housing treatments and were observed frequently enough to justify statistical analysis, none differed significantly between singletons and pairs or most other predictors. The behaviours tested consisted of: compact posture; front of cage; resting; digging; locomotion; and grooming. The only significant effect was that when external temperatures were warmer, rabbits adopted relaxed postures more ( $\beta [\pm \text{SEM}] = 0.757 [\pm 0.355]; F_{1,19} = 4.543; P = 0.046$ ), and compact postures less ( $\beta [\pm \text{SEM}] = -0.755 [\pm 0.360];$  $F_{1,19} = 4.404; P = 0.049$ ). External temperature did not significantly affect huddling behaviour (P = 0.106) — the mean ( $\pm$  SD) air temperature during behavioural observations was 6.6 ( $\pm 3.5$ )°C.

Paired rabbits huddled together on 5.3 ( $\pm$  1.5) of the 20 time-points observed, equating to approximately 26.5% of their time. They were seen performing active social behaviour on 6.2 ( $\pm$  1.5) of the time-points, equating to approximately 31% of their time. No aggressive behaviour was seen at any point in the study.

#### Body temperature

Single rabbits were significantly colder than paired ones (Figure 2), both when temperature was measured aurally  $(F_{1,10} = 5.08; P = 0.042)$  and rectally  $(F_{2,22} = 4.34; P = 0.026)$ .

For rectal temperature, *post hoc* analyses revealed that singletons housed in the barn were significantly colder than outdoor pairs ( $\beta [\pm \text{SEM}] = -0.647 [\pm 0.220]$ ; P = 0.007). The effect sizes were fairly large; for example, the mean ( $\pm \text{SEM}$ ) rectal temperature of singletons was  $0.6 (\pm 0.1)^{\circ}$ C colder than pairs (paired = 38.3 [ $\pm 0.1$ ]°C; single = 37.7 [ $\pm 0.1$ ]°C). There were no significant effects of age, size, space allowance, time spent at the rescue centre, or air temperature on body temperature. The mean ( $\pm$  SD) estimated air temperature during the handling session days was  $6.2 (\pm 1.8)^{\circ}$ C.

#### Social buffering

Paired rabbits took significantly less time to settle down and resume normal behaviour after handling than singletons ( $F_{1,20} = 5.03$ ; P = 0.036; Figure 3). However, all rabbits resumed normal behaviour within 20 s (mean [ $\pm$  SEM] for pairs: = 3.0 [ $\pm$  0.3] s; singletons = 8.3 [ $\pm$  1.3] s).

Mean ( $\pm$  SEM) heart rate was not significantly affected by social condition (single = 243.5 [ $\pm$  7.8] bpm; paired = 261.8 [ $\pm$  15.4]; *P* = 0.079). Preliminary analysis had suggested a possible effect, but this disappeared once body size could be included in the model (Burn & Shields 2015). There were no significant effects of the other predictors on heart rate or time to settle.

#### 216 Burn and Shields

## Discussion

This study aimed to compare the welfare of single versus paired rabbits in terms of home-pen behaviour, thermoregulatory ability, and social buffering during potentially challenging handling. Pair-housing decreased the number of rabbits bar-biting, appeared to help them maintain a warm body temperature, and enabled them to resume normal behaviour more quickly after handling. The implications of each of these findings will be discussed in turn.

## Home-pen behaviour

Most behaviour was not significantly affected by social condition, but over half of singletons bit the bars of their enclosures, compared with none of the paired rabbits. This, despite there being twice as many individual rabbits comprising the pairs here (ie 0/30 paired rabbits bar-bit versus 8/15 singletons). This is in accordance with single, laboratory rabbits being found to perform more bar-biting (and digging) than those socially housed (Podberscek *et al* 1991; Chu *et al* 2004).

The likelihood of bar-biting in this study was not significantly greater in smaller enclosures but, because singletons had smaller enclosures than pairs, this remains a potential confound requiring further investigation, since bar-biting might be expected to occur more in smaller enclosures. We were able to separate the effects to some degree, because space per rabbit could be included within statistical analyses, and there was a degree of overlap between paired and single rabbits in available space. In all previous studies comparing social versus individual rabbit housing, the confound between social and spatial housing has existed even more starkly than here, because all singletons were in small cages and all social groups in large cages/pens with no overlap (Podberscek et al 1991; Chu et al 2004). It is thus currently difficult to separate the effects of social condition and space allowance. In studies investigating the effect of cage size on rabbit behaviour, smaller cages significantly reduced activity levels and interaction with the environment, but effects on bar-biting were not reported, and either singletons only (Dixon et al 2010; Bignon et al 2012), or group-housed rabbits only (Buijs et al 2011) were included. One study - on rats - housed animals in different group sizes whilst keeping the cage size constant, and found that singletons showed significantly more escape-related behaviour (including bar-biting) than socially housed rats (Hurst et al 1999). Clearly, the effects of social condition and enclosure size on rabbit behaviour, including bar-biting, need to be separated in future studies. Nonetheless, in applied contexts, owners appear more likely to provide larger enclosures if they have more than one rabbit (Rooney et al 2014; Gosling et al 2018), so in practice the two factors may often be interrelated.

Bar-biting is not uncommon in pet rabbits, with one survey finding that 26.6% of pet rabbits in Italy performed stereotypic behaviour, described as including "bar-gnawing and cage-pacing" (Normando & Gelli 2011). Bar-biting is usually an indicator of negative welfare, although it can have several different causes. In a series of controlled experiments, mice predominantly chewed bars that formed

© 2020 Universities Federation for Animal Welfare

the exit route rather than other available bars, suggesting that the behaviour reflects a motivation to escape (Nevison *et al* 1999; Lewis & Hurst 2004). If the same is true for rabbits, it could mean that singletons here were more motivated to escape from their pens than pairs.

A further explanation for bar-biting behaviour is that, if it is very persistent, it can become a stereotypic abnormal behaviour. Bar-biting can be a stereotypy in many species including pigs (*Sus scrofa*), rats and bears (*Ursidae*) (Mason & Rushen 2006). In these cases, the behaviour is not only caused by sub-optimal conditions but can itself cause further welfare compromise, including oral lesions, dental damage and — if performed highly perseveratively — animals may fail to perform sufficient maintenance behaviour. It is not known if this occurs to such a pathological extent in rabbits. Nevertheless, whether the bar-biting in singletons is stereotypic or an escape behaviour, or both, the fact that over half the singletons here exhibited the behaviour, compared with none of the paired rabbits, strongly suggests that single housing (especially in smaller enclosures) affects them negatively.

There were no effects of social condition on any other measured home-pen behaviour. It is possible that other effects might have been observed with more intensive behavioural observation schedules, including night-time observation, especially as we were only able to observe rabbits for 40 min each in total. It is worth noting that, under the observation schedules used here, the main potential negative effect of social housing - aggression - was never observed. This partly confirms observations from another study carried out at the same rescue centre, which investigated dominance and aggression in 24 pairs of rabbits (Enright 2015); in those rabbits there was no serious aggression during three 20-min observations per pair and two resource competition tests, although nipping was seen in eight pairs and two pairs showed brief fighting. However, the absence of aggression may conflict with results from surveys regarding pet rabbits, where one (Rooney et al 2014) to three quarters (Mullan & Main 2006) of socially housed rabbits showed occasional agonism. This could be because of the short observation window in the current study, but also because paired pet rabbits may not be typified by these neutered opposite-sex and sibling pairs, which were provided with much environmental enrichment and paired via an iterative matching process (similar to that described by Guard 2013). In any case, aggression could negate the otherwise beneficial effects of social housing, so the compatibility of individual rabbits is an important factor to consider.

### Thermoregulation

Rabbits were significantly warmer when housed in pairs. The median aural temperature differed by more than 1°C between the two groups, and the rectal temperature by approximately 0.5°C; rectal temperatures are more reliable and less variable than those taken aurally (Chen & White 2006), albeit more invasive, but the fact that we have found similar significant effects when using both measurement techniques here consolidates the finding. These measurements are likely to be relatively robust to any unconscious bias from the experimenter,

because both thermometers were digital, giving a final temperature reading only. This effect of social housing on body temperature could be important, because colder rabbits are more susceptible to disease (Small *et al* 1986) and more likely to die in a clinical context (Di Girolamo *et al* 2016).

The likely mechanism underlying the temperature difference found here is unknown. It seems unlikely that the paired rabbits were showing stress-induced hyperthermia, as observed in socially stressed rabbits in unfamiliar environments (Graf et al 2011), because social stress was not reflected in the behavioural observations, and stress-induced hyperthermia is an acute response, whereas the paired housing was long term. Also, the mean ( $\pm$  SEM) rectal temperatures  $(paired = 38.3 [\pm 0.1]^{\circ}C; single = 37.7 [\pm 0.1]^{\circ}C)$  in the current study were colder - not warmer - than the usual range expected for rabbits, which is usually between 38.5 and 39.9°C (Lee 1939; Gonzalez et al 1971; Chen & White 2006; Di Girolamo et al 2016). Another reason why paired rabbits were warmer than singletons could be that only paired rabbits were able to huddle together if cold — an activity noted on over a quarter of observations. However, colder external air temperatures did not significantly increase huddling behaviour. This could mean that rabbits were cold enough to motivate huddling equally at all the (winter) temperatures within the study period, creating a 'ceiling effect' for huddling. Alternatively, if rabbits were not especially cold, it could mean that they huddled for reasons other than thermoregulation, eg for affiliative reasons or perceived security. Consistent with the current findings, environmental temperatures between 5 and 23°C did not significantly affect huddling duration in post-weaned European rabbits kept in a laboratory (Seltmann et al 2009). In fact, rabbits were able to maintain a stable body temperature at ambient temperatures down to 5°C (Gonzalez et al 1971); temperatures below this appear not to have been tested.

The rectal temperature here only reached significance in singletons when housed in the barn rather than outside, which is perhaps surprising. Staff at the rescue shelter suggested that this could have been because outdoor rabbits were provided with deeper bedding in anticipation of the cold, and that outdoor shelters may have been more draught-proof than those indoors, where the barn was expected to provide additional protection from the cold. This study was not designed to compare outdoor versus barn housing, so interpretation of the result is speculative, and the finding requires replication.

As rectal temperatures here were colder than in other studies (Lee 1939; Gonzalez *et al* 1971; Chen & White 2006; Di Girolamo *et al* 2016), it is necessary to consider why this might have occurred. This is most likely because we inserted the thermometer to a lesser depth (1.5 cm) into the rectum than described in most other reports (eg 3 cm: Di Girolamo *et al* 2016) and rectal temperatures increase with depth (Lee 1939). At a depth of 2.5 cm, mean rectal temperatures were approximately 37.5°C (Lee 1939), similar to values in the current study, although Chen and White (2006) inserted thermometers only to a depth of 1 cm and obtained a higher mean temperature of 39.3°C. Our study was also conducted at colder ambient temperatures than other studies, so it is possible that this was a contributing factor to the low body temperatures.

The question remains as to whether the single rabbits here were cold to the point of discomfort, as their mean rectal temperature was 37.7°C, which lies below the 37.9°C threshold defining hypothermia in rabbits (Di Girolamo *et al* 2016). We found that rabbits did adopt more compact, and less relaxed, postures during colder weather; those behaviours showed no significant differences between the two social conditions, so rabbits appeared to respond similarly to cold conditions, regardless of social condition.

Pet rabbit factsheets suggest that UK pet rabbits 'cope well' with cold temperatures and do not usually need to be brought indoors, as long as plenty of bedding and food are provided and the outdoor shelter is protected from draughts and dampness (eg Royal Society for the Prevention of Cruelty to Animals [RSPCA] 2013). However, the fact that the singletons had significantly colder body temperatures is still concerning, especially as most companion rabbits are kept outdoors or in unheated out-houses and some of these may not be protected as advised (Mullan & Main 2006; Rooney et al 2014). Indeed, the rectal temperatures recorded here suggest that, under certain circumstances, rabbits might sometimes be colder in an out-house than outdoors. Cold temperatures were a significant predictor of sub-adult mortality in wild type European rabbits in a semi-natural enclosure, with around 10-20% dying when the mean temperature was 2°C, and approximately 50% dying when the mean temperature was 1°C (Rödel et al 2004). Leaving rabbits outdoors in such temperatures should thus probably be avoided if possible, unless the enclosure can be properly insulated, and the current results suggest that this may be particularly important for single rabbits. Some organisations have recently advised housing rabbits socially, partly to assist with thermoregulation in cold weather (eg Save a Fluff 2018).

# Social buffering

Paired rabbits resumed normal behaviour more quickly after handling, which is consistent with the social buffering hypothesis, whereby having their pen-mate present either during handling, afterwards, or both may have helped them cope with that potential challenge. The behavioural observations were not conducted blind to the hypothesis, so the results require confirmation through further research. However, the current findings fit with the previously observed increase in open field vigilance in solitary pet rabbits (Schepers *et al* 2009), and examples of social housing increasing resilience to challenge in other species (Kikusui *et al* 2006). In the wider context of pet rabbits, this implies that social housing might help reduce stress responses to common challenges, such as nail-clipping or veterinary treatments.

The heart rates in this study (single = 243.5 [ $\pm$  7.8] bpm; paired = 261.8 [ $\pm$  15.4]) lay within the normal reference range of 198 to 330 bpm for rabbits (Lord *et al* 2010), and we did not find heart rate to be significantly faster during handling of single compared to paired rabbits. Considering that 61% of pet rabbits were reported by owners to show some signs of stress when handled (Rooney *et al* 2014), perhaps there was a ceiling effect on heart rate, which could have meant that stress was equally high during handling regardless of social condition.

#### Animal welfare implications and conclusion

Social housing in this rescue centre population appeared to prevent bar-biting, enable rabbits to maintain warmer body temperatures in winter, and lead them to resume normal behaviour more quickly after handling. The results may apply to pet rabbits as well as those in shelters, as this population comprised rabbits originally from the pet population, and the rescue shelter cared for the rabbits in accordance with best practice for outdoor-housed pet rabbits. The results suggest that, when possible and when the compatibility of the individual rabbits is not an issue, rabbits should be socially housed to safeguard their health and welfare. It is likely that human company cannot replace a rabbit companion as some owners believe (Edgar & Mullan 2011), because humans cannot help with thermoregulation or provide stimulation and security on a constant basis. For rabbits that have to be singly housed, they should be kept in a warm environment and gradually habituated to handling using positive reinforcement to help provide stimulation and resilience. We suggest that veterinarians, relevant charities and pet shop staff should help convey this message to current and prospective rabbit owners, ensuring that the rabbit's need for companionship of its own kind is properly and responsibly met.

## Acknowledgements

Many thanks to Jamie Enright who provided technical assistance and constructive comments in this project. We are grateful to Caroline Collings for her time, expertise and support of the project as well as to Vicki Crisp, Lea Facey and other volunteers and supporters of the Rabbit Residence Rescue, Royston, Herts, UK. This project was conducted in part fulfilment of Pamela Shield's BSc in Bioveterinary Sciences at the Royal Veterinary College.

#### References

Antinoff N 1999 Physical examination and preventive care of rabbits. Veterinary Clinics of North America: Exotic Animal Practice 2: 405-427. https://doi.org/10.1016/S1094-9194(17)30130-5

Bignon L, Bouchier M, Coutelet G, Galliot P, Souchet C and Fortun-Lamothe L 2012 Individual housing of young does in different sized cages: Impact on welfare, economic costs and productive data. Proceedings of the 10th World Rabbit Congress pp 1045-1049. 3-6 September 2012, Sharm El- Sheikh, Egypt

**Buijs S, Keeling LJ and Tuyttens FAM** 2011 Behaviour and use of space in fattening rabbits as influenced by cage size and enrichment. *Applied Animal Behaviour Science* 134: 229-238. https://doi.org/10.1016/j.applanim.2011.06.008

**Burn CC and Shields P** 2015 Do rabbits need each other? Effects of social versus solitary housing on rabbit behaviour, thermoregulation and response to challenges. *Association for the Study of Animal Behaviour Summer Conference*. 26-27 August 2015, Lincoln, UK

**Chen PH and White CE** 2006 Comparison of rectal, microchip transponder, and infrared thermometry techniques for obtaining body temperature in the laboratory rabbit (*Oryctolagus cuniculus*). *Journal of the American Association for Laboratory Animal Science* 45: 57-63

**Chu L, Garner JP and Mench JA** 2004 A behavioral comparison of New Zealand White rabbits (*Oryctolagus cuniculus*) housed individually or in pairs in conventional laboratory cages. *Applied Animal Behaviour Science* 85: 121-139. https://doi.org/10.1016 /j.applanim.2003.09.011

**Cowan DP** 1987a Aspects of the social organisation of the European wild rabbit (*Oryctolagus cuniculus*). *Ethology* 75: 197-210. https://doi.org/10.1111/j.1439-0310.1987.tb00653.x

**Cowan DP** 1987b Group living in the European rabbit (*Oryctolagus cuniculus*): Mutual benefit or resource localization? *Journal of Animal Ecology* 56: 779-795. https://doi.org/10.2307/4948 **Crowell-Davis SL** 2007 Behavior problems in pet rabbits. *Journal of Exotic Pet Medicine 16*: 38-44. https://doi.org/10.1053 /j.jepm.2006.11.022

**De Paula Vieira A, von Keyserlingk MAG and Weary DM** 2010 Effects of pair versus single housing on performance and behavior of dairy calves before and after weaning from milk. *Journal of Dairy Science* 93: 3079-3085. https://doi.org/10.3168 /jds.2009-2516

**Di Girolamo N, Toth G and Selleri P** 2016 Prognostic value of rectal temperature at hospital admission in client-owned rabbits. *Journal of the American Veterinary Medical Association* 248: 288-297. https://doi.org/10.2460/javma.248.3.288

**Dixon LM, Hardiman JR and Cooper JJ** 2010 The effects of spatial restriction on the behavior of rabbits (*Oryctolagus cuniculus*). *Journal of Veterinary Behavior: Clinical Applications and Research* 5: 302-308. https://doi.org/10.1016/j.jveb.2010.07.002

Edgar JL and Mullan SM 2011 Knowledge and attitudes of 52 UK pet rabbit owners at the point of sale. *Veterinary Record 168*: 353. https://doi.org/10.1136/vr.c6191

Ellis CF, McCormick W and Tinarwo A 2017 Analysis of factors relating to companion rabbits relinquished to two United Kingdom rehoming centers. *Journal of Applied Animal Welfare Science* 20: 230-239. https://doi.org/10.1080/ 10888705.2017.1303381

**Enright J** 2015 Investigating dominant behaviours in domestic rabbits. BSc (Hons) dissertation, The Royal Veterinary College, UK

**Gonzalez RR, Kluger MJ and Hardy JD** 1971 Partitional calorimetry of the New Zealand white rabbit at temperatures 5-35 degrees C. *Journal of Applied Physiology* 31: 728-734. https://doi.org/10.1152/jappl.1971.31.5.728

Gosling EM, Vázquez-Diosdado JA and Harvey ND 2018 The status of pet rabbit breeding and online sales in the UK: A glimpse into an otherwise elusive industry. *Animals 8*: 199. https://doi.org/10.3390/ani8110199

**Graf S, Bigler L, Failing K, Würbel H and Buchwalder T** 2011 Regrouping rabbit does in a familiar or novel pen: Effects on agonistic behaviour, injuries and core body temperature. *Applied Animal Behaviour Science 135*: 121-127. https://doi.org/10.1016 /j.applanim.2011.10.009

**Guard M** 2013 How to Stop Your Bunny Match-Up Becoming a Punch-Up. Cottontails Rescue: Westbury, UK. http://cottontailsrescue.org.uk/bonding-bunnies/#INTRODUCTION\_ TO BONDING METHODS

Hawkins P, Hubrecht R, Buckwell A, Cubitt S, Howard B, Jackson A and Poirier G 2008 Refining rabbit care: A resource for those working with rabbits in research pp 12-13. RSPCA and UFAW: UK. https://science.rspca.org.uk/documents/1494935/9042554/ Refining+rabbit+care+-+report.pdf

© 2020 Universities Federation for Animal Welfare

Held SDE, Turner RJ and Wooton RJ 1995 Choices of laboratory rabbits for individual or group-housing. *Applied Animal Behaviour Science* 46: 81-91. https://doi.org/10.1016/0168-1591(95)00632-X

Howell TJ, Mornement K and Bennett PC 2015 Companion rabbit and companion bird management practices among a representative sample of guardians in Victoria, Australia. *Journal of Applied Animal Welfare Science 18*: 287-302. https://doi.org/ 10.1080/10888705.2015.1017095

Hurst JL, Barnard CJ, Nevison CM and West CD 1997 Housing and welfare in laboratory rats: Welfare implications of isolation and social contact among caged males. *Animal Welfare* 6: 329-347

Hurst JL, Barnard CJ, Nevison CM and West CD 1998 Housing and welfare in laboratory rats: The welfare implications of social isolation and social contact among females. *Animal Welfare* 7: 121-136

Hurst JL, Barnard CJ, Tolladay U, Nevison CM and West CD 1999 Housing and welfare in laboratory rats: effects of cage stocking density and behavioural predictors of welfare. *Animal Behaviour 58*: 563-586. https://doi.org/10.1006/anbe.1999.1165

Kauffman AS, Paul MJ, Butler MP and Zucker I 2003 Huddling, locomotor, and nest-building behaviors of furred and furless Siberian hamsters. *Physiology & Behavior* 79: 247-256. https://doi.org/10.1016/S0031-9384(03)00115-X

**Kikusui T, Winslow J and Mori Y** 2006 Social buffering: relief from stress and anxiety. *Philosophical Transactions of the Royal Society B: Biological Sciences* 361: 2215-2228. https://doi.org/10.1098/rstb.2006.1941

**Lee RC** 1939 The rectal temperature of the normal rabbit. American Journal of Physiology-Legacy Content 125: 521-529. https://doi.org/10.1152/ajplegacy.1939.125.3.521

Lewis RS and Hurst JL 2004 The assessment of bar chewing as an escape behaviour in laboratory mice. *Animal Welfare 13*: 19-25 Lord B, Boswood A and Petrie A 2010 Electrocardiography of the normal domestic pet rabbit. *Veterinary Record 167*: 961-965. https://doi.org/10.1136/vr.c3212

Martin P and Bateson P 2007 Measuring Behaviour: An Introductory Guide pp 1-171. Cambridge University Press: Cambridge, UK. https://doi.org/10.1017/CBO9780511810893

**Mason GJ and Rushen J** 2006 Stereotypic Animal Behaviour: Fundamentals and Applications to Welfare. CAB International: Wallingford, UK. https://doi.org/10.1079/9780851990040.0000

Mullan SM and Main DCJ 2006 Survey of the husbandry, health and welfare of 102 pet rabbits. *Veterinary Record 159*: 103-109. https://doi.org/10.1136/vr.159.4.103

**Nevison CM, Hurst JL and Barnard CJ** 1999 Why do male ICR(CD-1) mice perform bar-related (stereotypic) behaviour? *Behavioural Processes* 47: 95-111. https://doi.org/10.1016/S0376-6357(99)00053-4

**Normando S and Gelli D** 2011 Behavioral complaints and owners' satisfaction in rabbits, mustelids, and rodents kept as pets. *Journal of Veterinary Behavior: Clinical Applications and Research* 6: 337-342. https://doi.org/10.1016/j.jveb.2011.01.005

Oxley JA, Ellis CF, McBride EA and McCormick WD 2018 A survey of rabbit handling methods within the United Kingdom and the Republic of Ireland. *Journal of Applied Animal Welfare Science* 22: 1-12. https://doi.org/10.1080/10888705.2018.1459192 People's Dispensary for Sick Animals (PDSA) 2018 PDSA Animal Wellbeing (PAW) Report 2018. https://www.pdsa.org.uk /media/4371/paw-2018-full-web-ready.pdf

**Podberscek AL, Blackshaw JK and Beattie AW** 1991 The behaviour of group penned and individually caged laboratory rabbits. *Applied Animal Behaviour Science* 28: 353-363. https://doi.org/10.1016/0168-1591(91)90167-V

**Rioja-Lang F, Bacon H, Connor M and Dwyer CM** 2019 Rabbit welfare: determining priority welfare issues for pet rabbits using a modified Delphi method. *Veterinary Record Open* 6: e000363. https://doi.org/10.1136/vetreco-2019-000363

Rödel HG, Bora A, Kaetzke P, Khaschei M, Hutzelmeyer H and von Holst D 2004 Over-winter survival in subadult European rabbits: weather effects, density dependence, and the impact of individual characteristics. *Oecologia 140*: 566-576. https://doi.org/10.1007/s00442-004-1616-1

Rooney NJ, Blackwell EJ, Mullan SM, Saunders R, Baker PE, Hill JM, Sealey CE, Turner MJ and Held SD 2014 The current state of welfare, housing and husbandry of the English pet rabbit population. *BMC Research Notes* 7: 942. https://doi.org/10.1186/1756-0500-7-942

**Royal Society for the Prevention of Cruelty to Animals** (**RSPCA**) 2013 Rabbit winter care advice. *RSPCA Companion Animals Pet Care Factsheet* pp 1-8. RSPCA: Horsham, UK

**Save a Fluff** 2018 Caring for your rabbits in cold weather. https://www.saveafluff.co.uk/rabbit-info/winter-care-for-rabbits

Schepers F, Koene P and Beerda B 2009 Welfare assessment in pet rabbits. Animal Welfare 18: 477-485

Seaman SC, Waran NK, Mason G and D'Eath RB 2008 Animal economics: assessing the motivation of female laboratory rabbits to reach a platform, social contact and food. *Animal Behaviour* 75: 31-42. https://doi.org/10.1016/j.anbehav.2006.09.031 Seltmann MW, Ruf T and Rödel HG 2009 Effects of body mass and huddling on resting metabolic rates of post-weaned European rabbits under different simulated weather conditions. *Functional Ecology* 23: 1070-1080. https://doi.org/10.1111/j.1365-2435.2009.01581.x

Sharp JL, Zammit TG, Azar TA and Lawson DM 2002 Stresslike responses to common procedures in male rats housed alone or with other rats. *Contemporary Topics in Laboratory Animal Science* 41: 8-14 Small P, Täuber MG, Hackbarth C and Sande M 1986 Influence of body temperature on bacterial growth rates in experimental pneumococcal meningitis in rabbits. *Infection and Immunity* 52: 484-487. https://doi.org/10.1128/IAI.52.2.484-487.1986

UK Animal Welfare Act 2006 UK Public General Acts: Animal Welfare Act. http://www.legislation.gov.uk/ukpga/2006/45/contents Van Loo PLP, Kuin N, Sommer R, Avsaroglu H, Pham T and Baumans V 2007 Impact of 'living apart together' on postoperative recovery of mice compared with social and individual housing. Laboratory Animals 41: 441-455. https://doi.org/ 10.1258/002367707782314328

Welch T, Coe JB, Niel L and McCobb E 2017 A survey exploring factors associated with 2890 companion-rabbit owners' knowledge of rabbit care and the neuter status of their companion rabbit. *Preventive Veterinary Medicine 137*: 13-23. https://doi.org/10.1016/j.prevetmed.2016.12.008