

Regular Article

The role of social cognitions in the social gradient in adolescent mental health: A longitudinal mediation model

Dominic Weinberg^{1,2}, Gonneke W.J.M. Stevens¹, Margot Peeters¹, Kirsten Visser³, Willem Frankenhuis⁴ and Catrin Finkenauer¹

¹Department of Psychology, Education & Child Studies, Erasmus School of Social and Behavioural Sciences, Erasmus University Rotterdam, Rotterdam, The Netherlands, ²Department of Interdisciplinary Social Science, Faculty of Social and Behavioural Sciences, Utrecht University, Utrecht, The Netherlands, ³Department of Human Geography and Spatial Planning, Faculty of Geosciences, Utrecht University, Utrecht, The Netherlands and ⁴Department of Psychology, Faculty of Social and Behavioural Sciences, Utrecht University, Utrecht, The Netherlands

Abstract

The social gradient in adolescent mental health is well established: adolescents' socioeconomic status is negatively associated with their mental health. However, despite changes in social cognition during adolescence, little is known about whether social cognitions mediate this gradient. Therefore, this study tested this proposed mediational path using three data waves, each 6 months apart, from a socioeconomically diverse sample of 1,429 adolescents ($M_{\rm age}=17.9$) in the Netherlands. Longitudinal modeling examined whether three social cognitions (self-esteem, sense of control, and optimism) mediated associations between perceived family wealth and four indicators of adolescent mental health problems (emotional symptoms, conduct problems, hyperactivity, and peer problems). There was evidence of a social gradient: adolescents with lower perceived family wealth reported more concurrent emotional symptoms and peer problems and an increase in peer problems 6 months later. Results also showed evidence of mediation through social cognitions, specifically sense of control: adolescents with lower perceived family wealth reported a decrease in sense of control (though not self-esteem nor optimism) 6 months later, and lower sense of control predicted increases in emotional symptoms and hyperactivity 6 months later. We found concurrent positive associations between perceived family wealth and all three social cognitions, and concurrent negative associations between social cognitions and mental health problems. The findings indicate that social cognitions, especially sense of control, may be an overlooked mediator of the social gradient in adolescent mental health.

Keywords: adolescent mental health problems; longitudinal mediation; sense of control; social cognitions; socioeconomic status (Received 8 April 2022; revised 26 January 2023; accepted 28 January 2023; First Published online 27 February 2023)

Introduction

The social gradient in adolescent mental health is persistent and robust: adolescents with lower socioeconomic status (SES) have more mental health problems than adolescents with higher SES (Devenish et al., 2017; Reiss, 2013). A solid understanding of this social gradient is vital to improving adolescents' mental health. Furthermore, this social gradient persists into adulthood and has enormous social and economic costs (Mackenbach et al., 2011; Patton et al., 2016; Vigo et al., 2016). Research on the mediators of this gradient has generally focused on the family context, documenting several factors that may explain the higher level of mental health problems in adolescents with lower SES. These include having fewer material resources, experiencing fewer stable and supportive relationships, and facing more stressful and threatening family and neighborhood environments (R. D. Conger & Donnellan, 2007; McLoyd et al., 2009). Less attention has been paid to adolescent-level factors, such as social cognitions - the

Corresponding author: Dominic Weinberg, email: weinberg@essb.eur.nl
Cite this article: Weinberg, D., et al. (2024). The role of social cognitions in the social gradient in adolescent mental health: A longitudinal mediation model. Development and Psychopathology 36: 953–966, https://doi.org/10.1017/S0954579423000214

psychological processes that adolescents use to make sense of themselves and others (Fiske & Taylor, 2013). Social cognitions are influenced by the socioeconomic context in which people develop (Kraus et al., 2012; Stephens et al., 2014). Furthermore, theories and evidence suggest three social cognitions – self-esteem, sense of control, and optimism - are important determinants of mental health (Carver et al., 2010; Mann et al., 2004; Orton et al., 2019; Taylor & Brown, 1988). Positive psychology has identified these three social cognitions to be key to well-being (Cummins & Nistico, 2002; Myers & Diener, 1995). Here, we consider the role of social cognitions in predicting mental health problems, which are recognized in the dual-factor model of mental health to be related to, but distinct from, well-being (Antaramian et al., 2010). In combination, these two propositions suggest that people with lower SES have more negative social cognitions, and those with more negative social cognitions have more mental health problems, and thus that social cognitions may mediate the social gradient in mental health.

However, little is known about whether, and which, social cognitions mediate this social gradient in adolescence (Adler & Tan, 2017; E. Chen et al., 2002; Heberle & Carter, 2015). This gap in the literature is striking because social cognitions are formed by

© The Author(s), 2023. Published by Cambridge University Press. This is an Open Access article, distributed under the terms of the Creative Commons Attribution licence (http://creativecommons.org/licenses/by/4.0/), which permits unrestricted re-use, distribution and reproduction, provided the original article is properly cited.



making social comparisons and internalizing the views of others (Gecas, 1982), which are pronounced features of adolescence (Crone & Dahl, 2012; Jacobs et al., 2003). Adolescence is an important phase for the contemplation of educational and occupational futures, and preparing for adulthood (Flanagan et al., 2014; Hagquist, 2007; Schoon & Lyons-Amos, 2017) and is therefore a critical juncture in the attainment of social status. As such, SES in adolescence has both objective (e.g., parental education, occupation or income) and subjective (i.e., perception of family SES) components, which are moderately correlated and are thought to have distinct but overlapping pathways to mental health (Quon & McGrath, 2014; Singh-Manoux et al., 2005). Furthermore, during this life stage, when adolescents reorient from parents to peers (Brown & Larson, 2009; Prinstein, 2017), social cognitions may be more strongly influenced by SES due to increased affiliation with peers from different SES backgrounds. These developmental changes may also increase the extent to which social cognitions play a role in the social gradient in mental health, so associations between SES, social cognitions, and mental health may be greater for adolescents than for children and adults. Therefore, this study explored whether three social cognitions - self-esteem, sense of control, and optimism - mediated the social gradient in adolescent mental health.

Mediation by social cognitions: self-esteem, sense of control, and optimism

Several reviews have emphasized the role of SES in the development of adaptive and reasonable social cognitions in the face of oppressive and inequitable systems (Frankenhuis & Nettle, 2020; Kraus et al., 2012; Pepper & Nettle, 2017; Piff et al., 2017; Sheehy-Skeffington, 2020; Stephens et al., 2014). Adolescents with lower SES are more likely than their higher SES peers to face more stressful and threatening family, school, and neighborhood environments. In turn, their families may contend with less supportive workplaces and health services and face more discriminatory policing and legal systems (see e.g., Amnesty International, 2021). In such contexts adolescents with lower SES may develop social cognitions which correspond with the uncertainty and stress of these contexts (Kraus et al., 2012; Sheehy-Skeffington, 2020; Stephens et al., 2014). We expect that SES influences three important social cognitions: self-esteem - the evaluation of one's importance, worth, or value (Blascovich & Tomaka, 1991); sense of control - the belief that one's actions determine outcomes (Lachman & Weaver, 1998; Whitehead et al., 2016); and optimism - a generalized feeling of confidence in positive future outcomes (Carver et al., 2010). Taylor and Brown's (1988) landmark paper identified these three social cognitions to be important in fostering mental health. Subsequent reviews have corroborated the evidence that adult mental health is indeed predicted by self-esteem (Mann et al., 2004), sense of control (Orton et al., 2019), and optimism (Carver et al., 2010), though most of this evidence is crosssectional. However, less is known about the role of these three social cognitions in adolescent mental health, and there is almost no longitudinal research on this topic. Below, we outline both overlapping and distinct reasons why each of the three social cognitions may mediate the social gradient in adolescent mental health.

First, adolescents with lower SES may be more likely than their counterparts with higher SES to feel inferior and receive stigmatizing treatment (Bosma et al., 2012; McLoyd et al., 2009), experiences expected to lead to lower self-esteem (Falci, 2011; Heberle & Carter, 2015; Rosenberg & Pearlin, 1978). In turn, adolescents with

lower self-esteem than their peers may have more mental health problems, perhaps through processes of seeking and receiving less social support, experiencing more stress, and applying detrimental coping cognitions and behaviors (Donnellan et al., 2005; Orth et al., 2012). A meta-analysis has found robust evidence that objective SES is positively related to self-esteem during adolescence (Twenge & Campbell, 2002). Individuals with lower self-esteem in early adolescence, as compared to those with higher self-esteem, showed greater increases in mental health problems later in adolescence (Ciarrochi et al., 2007; Masselink et al., 2018; Orth et al., 2008). One cross-sectional study in late adolescents found that subjective SES was positively related to self-esteem and self-esteem positively related to life satisfaction (Yan et al., 2020). Yet, to our knowledge, no longitudinal research has considered selfesteem as a mediator of the social gradient in adolescent mental health.

Second, we expect adolescents with lower SES to have fewer social and material resources to exercise control over their environment than adolescents with higher SES (Marmot, 2004; Stephens et al., 2014). They may also be socialized into holding autonomylimiting beliefs, through their greater likelihood of experiencing authoritarian parenting or living in disadvantaged neighborhoods (K. J. Conger et al., 2009; Lareau, 2003). Adolescents with lower SES are thus expected to have a lower sense of control (Bosma et al., 2014; Shifrer, 2019; Wheaton, 1980). Adolescents with lower sense of control, are more likely than adolescents with higher sense of control to feel trapped, frustrated, and anxious, and be at risk of mental health problems (Bosma et al., 2014; Chorpita & Barlow, 1998; Whitehead et al., 2016). Evidence from two longitudinal studies in mid-late adolescence has shown, independently, that objective SES was positively associated with sense of control 6 years later (Ahlin & Antunes, 2015), and that sense of control was negatively associated with mental health problems 2 years later (Sullivan et al., 2017). We know of only one longitudinal study examining sense of control as a mediator of the social gradient in adolescent mental health, which found that sense of control at age 16 mediated the association between objective SES at age 5 and depression at age 18 (Culpin et al., 2015). However, as these constructs were measured at one time point only, unmeasured and uncontrolled exogenous variables may have biased these results (Cole & Maxwell, 2003).

Third, we expect adolescents with lower SES to be less optimistic than adolescents with higher SES, because they have fewer resources to achieve their future goals (Brumley et al., 2017; McLoyd et al., 2009) and experience more stressful events that can be projected onto their own futures (Boehm et al., 2015; Gallo & Matthews, 2003). Optimism helps adolescents cope with threat and stress, motivates persistence and agentic action (Hitlin et al., 2015), and supports the maintenance of social relationships (McWhirter & McWhirter, 2008), all of which are key drivers of positive mental health (S. Cohen & Wills, 1985). Indeed, some evidence suggests that less optimistic adolescents are at greater risk of developing mental health problems (Patton et al., 2011). Two cross-sectional studies in late adolescence found optimism to mediate the association between SES (both objective and subjective) and depression (Piko et al., 2013; Zou et al., 2020), but longitudinal research is lacking.

Although the studies described above provide insight into the mediating role of social cognitions in the social gradient in adolescent mental health, they do not give a complete picture. First, they studied self-esteem, sense of control, and optimism in isolation, yet, these three social cognitions are interrelated (Ben-Zur, 2003;

Hitlin & Johnson, 2015; Kim et al., 2019). Establishing the robustness of each of these mediational contributions is a stepping-stone toward better understanding the suitability of interventions and services which aim to establish better mental health and more positive social cognitions in adolescents with lower SES (Goyer et al., 2017; Yeager et al., 2018). Such interventions must be mindful of the adaptive and reasonable nature of these social cognitions. Second, existing studies have used only one indicator of adolescent mental health (depression or life satisfaction), and we are unaware of research which includes both internalizing and externalizing problems, despite differences in the strength of the social gradient by adolescent mental health outcome (Devenish et al., 2017; Quon & McGrath, 2014; Reiss, 2013). Third, only one previous study tested mediation with longitudinal data, and that study did not include controls for stability in the constructs over time, an important facet in establishing evidence for causal effects (Cole & Maxwell, 2003; MacKinnon et al., 2007). Our study addresses all three issues.

The current study

The current study extends the literature by investigating three potential mediators of the association between SES and different indicators of adolescent mental health: self-esteem, sense of control, and optimism. The study uses a sample of adolescents in vocational education, who followed a range of study paths that are likely to influence their educational and occupational futures. Furthermore, it uses autoregressive path analysis, specifically a lagged panel model design with three waves of longitudinal data spanning 1 year (Cole & Maxwell, 2003). This design is well suited to testing the between-person effects outlined above (Orth et al., 2021). We expected that all three social cognitions would mediate the association between SES and adolescent mental health.

This study focused on subjective SES (perceived family wealth) based on recent findings in the Netherlands showing that it is more strongly associated with adolescent mental health than objective measures of SES (Weinberg et al., 2019). This stronger association may be because subjective SES is a more precise measure of social position (i.e., it reflects a cognitive averaging of various markers of family SES, such as parental occupation, educational level, and wealth) or because the experience of one's relative social position is particularly important for mental health (Singh-Manoux et al., 2005). It may also be that subjective SES partially mediates the effect of objective SES (Moreno-Maldonado et al., 2018). Furthermore, several recent findings suggest that perceived, rather than objective (i.e., actual), experience of childhood adversity is associated with mental health (e.g., Pollak & Smith, 2021), potentially in a causal manner (Baldwin & Degli Esposti, 2021). We included four indicators of mental health problems: emotional symptoms, conduct problems, hyperactivity, and peer problems. These indicators capture dimensions of mental health related to the main categories of mental health problems seen in classification systems (A. Goodman et al., 2010).

The study coincided with the Covid-19 pandemic, which began during data collection. There is emerging international evidence from systematic reviews that lower SES adolescents experienced more negative consequences from the pandemic (Collin-Vézina et al., 2022; Kauhanen et al., 2022), analysis of the sample used for the current study suggests that the impact of the pandemic on adolescent mental health may not have varied strongly by family SES (Stevens et al., 2022).

Method

We preregistered an analysis plan at the Open Science Framework, although the eventual analyses deviated from this plan. The preregistration and analysis scripts are available at https://osf.io/fsw3j/.

Sample

We used data from the Youth Got Talent project, an ongoing longitudinal study investigating the SES-mental health gradient in adolescence. Adolescents (aged 16+) attended classes (n = 72) in three vocational schools in the region of Utrecht in the Netherlands and participated in training mainly in creative, technical, and health education. Adolescents (N = 1,429) filled out questionnaires on three occasions: in autumn 2019/winter 2020 (T1, n = 1,231); roughly 6 months later in late spring 2020 (T2, n = 830); and roughly 1 year after the first wave in autumn 2020/winter 2021 (T3, n = 576). There was substantial attrition, with only about a quarter of the adolescents (386) participating at all three time points. Structural changes made to the project necessitated by the Covid-19 pandemic and education transitioning to being (largely) online in spring 2020 were substantially responsible for the attrition. We were also unable to reach participants that had dropped out of school between measurements. Roughly a quarter of the classes that participated in Wave 1 did not participate in Wave 2. Within classes that participated, the adolescent response rate was over 65% and about 15% of the non-responding adolescents had dropped out of school before Wave 2. In Wave 3, one school dropped out of the study, so nearly half of the classes that participated in Wave 1 did not participate in Wave 3. Within classes that participated, the adolescent response rate was over 60% and roughly 20% of the non-responding adolescents had dropped out of school before Wave 3. Researchers administrated self-report questionnaires in the classroom (T1) or during online lessons (T2 and T3) and these took about 20–30 min to complete. Adolescents gave active consent and were informed that data would be anonymized.

After taking into account differences between classes in the covariates (gender, age, and migration background), the class-level ICC for all main study variables (SES, social cognitions, and mental health variables) was small (i.e., <10% of the variance in the main variables was at the class level, see Hox, 2010). For most of these variables, the ICC was negligible (<5%), so we determined that adjusting for clustering was unnecessary.

We included all participants in this study. Just over half of the adolescents were girls (57%), the rest were boys. Almost one fifth (19%) had a non-western migration background and this percentage is highly comparable to the Dutch population of 15–20-year-olds in 2019 (18%; Statistics Netherlands, CBS, 2022). The mean age of all participants at T1 was 17.9 years (with a standard deviation of 1.9 and ranging from 15 to 30). There was missing data based on attrition, but very little missing data per time point when an adolescent participated: in all three waves, over 90% of participants answered over 95% of the questions. Demographic characteristics of adolescents who participated at all three time points (n = 386) were compared to those of adolescents who participated in fewer than three time points (n = 1,043). Adolescents who participated in all waves: were younger ($M_{\rm age} = 17.4$ vs. $M_{\rm age} = 18.0$),

¹After submitting a preregistration, which described a cross-sectional study, it became possible to address the research questions more thoroughly using longitudinal data. The analytic plan described in this paper therefore differs somewhat from the plan in the preregistration.

less often had a non-western migration background (9% vs. 23%), and at T1 had higher family affluence (.55 vs. 48), higher perceived family wealth (3.12 vs. 2.98), lower self-esteem (4.61 vs. 4.84), and lower levels of conduct problems (0.81 vs. 1.00). All these differences between adolescents who participated at all three time points, and those who did not, were small (J. Cohen, 1992), and we found no differences between the groups at T1 in sense of control, optimism, or the other mental health problems measured. The project was approved by the Ethics Assessment Committee of the Faculty of Social Sciences at Utrecht University in 2018 (FETC18-070; updated in 2020).

Measures

Socioeconomic status

At all three time points, adolescents reported *perceived family wealth* by answering the question, "How well off do you think your family is?" The item had a 5-point response scale from 1 (*very well off*) to 5 (*not at all well off*), and we reversed the scale so that higher scores indicated higher perceived family wealth. In the Dutch version of this scale, the term used is 'rijk', which generally translates to 'rich', emphasizing the economic aspect of this measure. The measure is easy to answer for adolescents and reflects the subjective dimension of SES (Inchley et al., 2017).

Adolescent social cognitions

Social cognitions were measured with the same instruments at all three time points. Adolescents reported *self-esteem* using the single-item self-esteem scale (Robins et al., 2001). The item, "I have high self-esteem", was measured on a 5-point Likert scale, ranging from 1 (*not very true of me*) to 7 (*very true of me*). Higher scores indicated higher self-esteem. This single-item scale is reliable, valid in older adolescents, has convergent correlation with the most widespread instrument for measuring self-esteem, is widely used, and is considered to be an appropriate brief instrument for measuring global self-esteem in longitudinal (online) studies (Brailovskaia & Margraf, 2020; Robins et al., 2001).

Adolescents reported sense of control using the sense of control scale (Lachman & Weaver, 1998). The scale consists of 12 questions, covering two subscales of personal mastery (four questions) and perceived constraints (eight questions), measured on a 5-point Likert scale ranging from 1 (strongly disagree) to 5 (strongly agree). Sample items are "I can do just about anything I really set my mind to" (personal mastery) and "What happens in my life is often beyond my control" (perceived constraints). We decided a priori to omit one item (in the constraints subscale, "I sometimes feel I am being pushed around in my life"), due to the lack of a suitable Dutch translation, leaving 11 questions. In line with previous research, we reverse-coded the perceived constraints subscale and then computed the mean of the two scales to create a measure of control, with higher scores indicating higher sense of control (Lachman & Agrigoroaei, 2010).² The scale has good psychometric properties (Lachman & Weaver, 1998), including in adolescents (B. Chen et al., 2021). In the current study, the scale had good internal consistency ($\alpha = .79/.79/.81$ at T1/T2/T3).

Adolescents reported *optimism* using the future emotions questions scale (Hektner, 1995; Liebenberg et al., 2015). The scale asked, "When thinking about the future, to what extent do you feel any of

²A slightly different approach to calculating the sense of control scale was outlined in our preregistration. The change, made at the stage of examining descriptive statistics, was made to preserve scale values (whereas the approach outlined in the preregistration included standardization and thus did not).

the following?". The scale listed seven emotions, with responses measured on a 5-point Likert scale running from 1 (not at all) to 5 (very much). The scale has good internal as well as convergent and divergent validity in adolescents (Liebenberg et al., 2015). In line with previous research, we calculated the mean of the three positive emotions – confident, enthusiastic, powerful – as our measure of optimism (Boden et al., 2016). In the current study, the items had good internal consistency ($\alpha = .82/.79/.83$ at T1/T2/T3).

Adolescent mental health problems

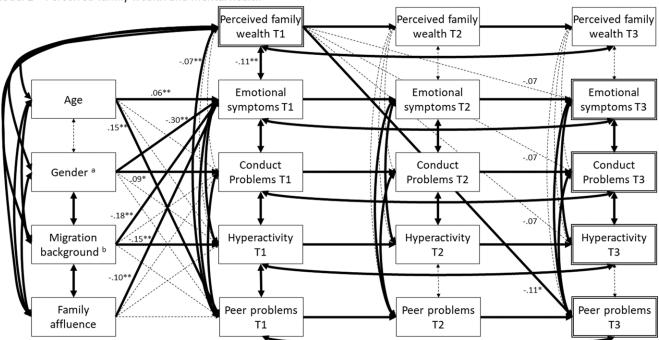
Mental health problems were measured with the same instruments at all three time points. Adolescents reported emotional symptoms, conduct problems, hyperactivity, and peer problems using the SDQ-R: a revised version of the self-report Strengths and Difficulties Questionnaire (SDQ) that has better psychometric properties in adolescents than the original (Duinhof et al., 2019; R. Goodman, 1997). The SDQ-R asks about behavior and feelings over the past 6 months - sample items are "I get very angry and often lose my temper" and "I worry a lot". The SDQ-R has a 3-point ordinal response scale: 0 (not true), 1 (somewhat true), 2 (certainly true). The SDQ-R consists of 15 items measuring four subscales: emotional symptoms (5 items); conduct problems (4 items); hyperactivity-inattention problems (3 items); and peer relationship problems (3 items). In this study, two subscales, emotional symptoms (ordinal $\alpha = .82/.82/.84$ at T1/T2/T3) and hyperactivity-inattention problems (ordinal $\alpha = .79/.80/.81$ at T1/T2/T3), had good internal consistency (Gadermann et al., 2012), though internal consistency for conduct problems (ordinal $\alpha = .58/.71/.67$ at T1/T2/T3) and peer problems subscales (ordinal $\alpha = .53/.51/.59$ at T1/T2/T3) was less adequate, in line with former research (Duinhof et al., 2019). For participants who completed more than half of the subscale items, we computed mean scores, which were then multiplied by five to retain comparability with the original SDQ, such that higher subscale scores indicated more problems (ranging from 0 to 10).

Potential confounding variables

We included four confounding variables, given the likely effect of gender, age, migration background, and family affluence on adolescent mental health in the Netherlands (Duinhof et al., 2020). At T1 (or later, if missing at T1), adolescents reported: whether they were a girl (coded 0) or boy (coded 1); month and year of birth (used to calculate age at the date of data collection); parents' birth countries; and family affluence. We also considered adding dummy variables for the three schools, but these were not associated with any of the social cognitions or mental health problems, thus were not included in the models.

Conforming with previous research in the Netherlands, and Dutch statistical agencies, we measured migration background by distinguishing between: adolescents with both parents born in the Netherlands; adolescents with at least one parent with a western immigration background; and adolescents with at least one parent with a non-western immigration background (Duinhof et al., 2020; Statistics Netherlands, CBS, 2020). Only 6% of adolescents had a western immigration background, so we merged this group with adolescents whose parents were born in the Netherlands, as both groups are western.

Adolescents reported *family affluence* using the Family Affluence Scale (FAS), which consists of six items about family material assets: car(s)/van(s), own bedroom, holiday(s) abroad, computer(s), dishwasher, and bathroom(s) (Torsheim et al., 2016). For participants who completed all scale items, we summed item scores, then



Model 1 - Perceived family wealth and mental health

Figure 1. Model showing associations between confounders, perceived family wealth, and adolescent mental health problems (Model 1). Notes. Standardised coefficients. Continuous thick lines indicate significant paths (p < 0.05); dashed thin lines indicate insignificant paths (p > 0.05), not shown. Only significant coefficients for confounders, and associations between perceived family wealth at T1 and mental health at T1 and T3 (1 year later), are shown. This model was the basis for Models 2a–d. Model fit $1 - \chi 2$ (111) = 365.8, p < 0.001, CFI = 0.944, RMSEA = 0.042. ^aReference category: girl. ^bReference category: Dutch/western. *p < 0.05. **p < 0.01.

ridit-transformed the sum score into a continuous family affluence score (range = 0-1; mean = 0.5), with a higher score indicating more material assets (Elgar et al., 2017). The FAS is a reliable and valid instrument that enables adolescents to report their family affluence (Torsheim et al., 2016).

Data analysis

We investigated descriptive statistics to see whether school, gender, age, migration status, school, and family affluence were associated with perceived family wealth and mental health and thus needed to be treated as confounders. We followed guidelines for using path analysis to test mediational hypotheses with longitudinal data, accounting for stability of, and prior associations between, the variables (Cole & Maxwell, 2003). Confounders were included in all models, and error covariances and autoregressive paths were constrained to be time-invariant. We used R, version 4.0.3 (R Core Team, 2020), and the lavaan package, version 0.6-5 (Rosseel, 2012). We modeled missing data using Full Information Maximum Likelihood (FIML). Given our clustered data, with students within classes, we analyzed robust standard errors by employing the MLR estimator (maximum likelihood estimation with robust (Huber-White) standard errors; see McNeish et al., 2017). We evaluated goodness-of-fit using two measures, with good model fit indicated by CFI \geq .95 and RMSEA < .06 (Hu & Bentler, 1999).

In our initial model (Model 1), we specified a longitudinal model to examine whether SES predicted later increases in mental health problems (see Figure 1 for diagram showing results). Next, we investigated mediation of the path from perceived family wealth to mental health through social cognitions, entering one social cognition at a time (Models 2a–c; see Figures 2–4 for diagrams showing results) in order to enable comparisons with existing research

which examined a single social cognition in isolation. Finally, we investigated a multiple mediation model with all three social cognitions (Model 2d; see also Figures 2–4), though we interpreted these results cautiously, given the risk of multicollinearity between the social cognition variables. To examine mediation, we tested the significance of indirect effects (i.e., the product of the path from perceived family wealth at T1 to social cognition at T2, and the path from social cognition at T2 to mental health problem at T3) with the lavaan package, which uses the delta method. To control for inflation of Type I error rates based on multiple testing, we applied the Benjamini–Hochberg procedure with a false discovery rate of 0.05 (Benjamini & Hochberg, 1995). We interpreted standardized regression coefficients as negligible (|r| < 0.1), small (|r| = 0.1–0.3), medium (|r| = 0.3–0.5), or large (|r| > 0.5) (J. Cohen, 1992).

Results

Descriptive statistics

Table 1 shows variable means and standard deviations, all correlations between confounders and the main study variables, and concurrent correlations between the variables. Compared to scale midpoints, adolescents' perceptions of their family wealth remained fairly average over the three time points, and they reported relatively high self-esteem, sense of control, and optimism, all of which were fairly stable across time. The mean levels of mental health problems were relatively low, except for hyperactivity, which was somewhat higher, and there was substantial variation in all mental health problems. Emotional symptoms and hyperactivity increased from T1 to T3. Associations between the confounders and the main study variables were fairly stable over time. There were several exceptions to this: slight changes in

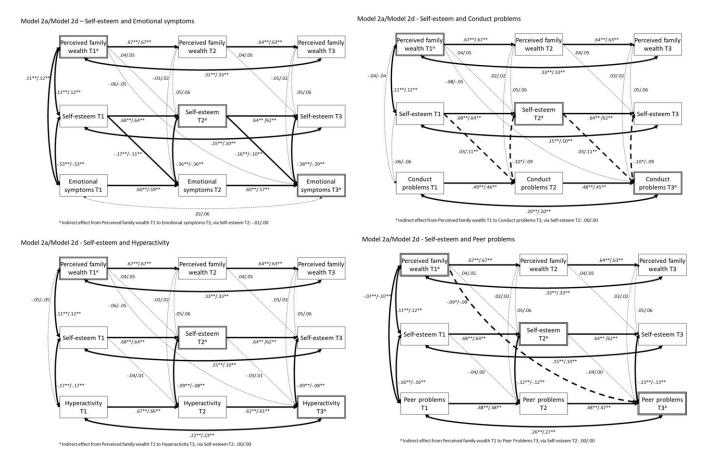


Figure 2. The association between SES and adolescent mental health problems mediated by self-esteem (Models 2a and 2d). *Notes.* Standardized coefficients (same values constrained to equality may differ slightly after standardization). The first coefficient indicates Model 2a result (self-esteem only), the second coefficient indicates the Model 2d result (all three social cognitions included in the model). Continuous thick lines indicate significant paths (p > 0.05). Dashed thick lines indicate significance of path differs between Models 2a and 2d. All paths were estimated in the same models, but results are presented in four panels (i.e., for each mental health outcome) for clarity. Associations with confounders and covariances between mental health problems are not shown. Key variables in the hypothesized mediation path are highlighted with a double border. Model fit 2a – χ 2 (150) = 455.9, p < 0.001, CFI = 0.948, RMSEA = 0.040. Model fit 2d – χ 2 (249) = 697.7, p < 0.001, CFI = 0.946, RMSEA = 0.037. *p < 0.05. **p < 0.0

associations between the confounders and optimism from T1 to T3, and changes in associations between migration background, and to some extent, family affluence, and the main study variables at T3. These changes may have been due to changes in the sample characteristics across the time points (see the sample description above).

Concurrent associations between the main study variables were generally stable over time. At all time points, perceived family wealth was positively associated with social cognitions (rs ranged from .11 to .21) and negatively associated with emotional symptoms and peer problems (rs range from -.11 to -.18). At all time points, the social cognitions were positively associated with each other (rs range from .43 to .53) and negatively associated with mental health problems (rs range from -.13 to -.60), with one exception: self-esteem was not associated with conduct problems (r=-.05/-.07/.00 at T1/T2/T3). Apart from hyperactivity and peer problems, which had a small, or no, association (r=.11/.07/.05 at T1/T2/T3), all other associations between mental health problems were positive (rs range from .21 to .36).

Associations between confounders, perceived family wealth and mental health problems

In Model 1, when we included confounding variables and perceived family wealth only, we found that older adolescents reported higher levels of emotional symptoms and peer problems at T1; girls reported higher levels of emotional symptoms at T1 than boys, and boys reported higher levels of conduct problems at T1 than girls; adolescents with a Dutch/western migration background reported more emotional symptoms and more hyperactivity at T1 than adolescents with a non-western migration background; and adolescents with higher family affluence reported fewer emotional symptoms at T1. Perceived family wealth at T1 was associated with emotional symptoms and peer problems at T1. All autoregressive paths for perceived family wealth and the mental health problems were significant, indicating stability in these constructs. Perceived family wealth at T1 was only associated with peer problems at T3 (1 year later; see Figure 1).

Mediation of associations between perceived family wealth and mental health problems

Models 2a-d examined indirect effects of perceived family wealth on mental health problems. Considering the three social cognitions one at a time, the results of the model with single mediators (2a-c) were compared to those of the multiple mediation model (which included the three social cognitions in concert, 2d). Mediation paths were constrained to be time-invariant (i.e., T1–T2 paths were equal to T2–T3 paths), so results showed whether perceived family wealth predicted change in social cognitions 6 months later, and

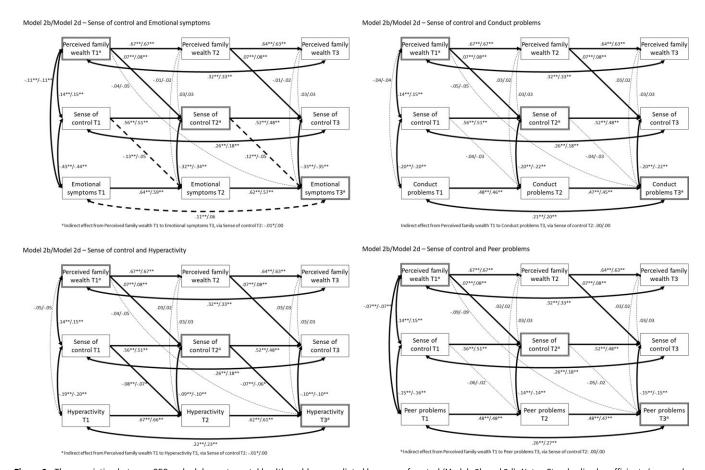


Figure 3. The association between SES and adolescent mental health problems mediated by sense of control (Models 2b and 2d). Notes. Standardized coefficients (same values constrained to equality may differ slightly after standardization). The first coefficient indicates Model 2b result (sense of control only), the second coefficient indicates the Model 2d result (all three social cognitions included in the model). Continuous thick lines indicate significant paths (p < 0.05); dashed thin lines indicate insignificant paths (p > 0.05). Dashed thick lines indicate significance of path differs between Models 2b and 2d. All paths were estimated in the same models, but results are presented in four panels (i.e., for each mental health outcome) for clarity. Associations with confounders and covariances between mental health problems are not shown. Key variables in hypothesized mediation path highlighted with double border. Model fit $2b - \chi 2$ (150) = 443.3, p < 0.001, CFI = 0.947, RMSEA = 0.039. Model fit $2d - \chi 2$ (249) = 697.7, p < 0.001, CFI = 0.946, RMSEA = 0.037. *p < 0.05. **p < 0.05.

whether social cognitions predicted change in mental health 6 months later.

Testing mediation through self-esteem

Models 2a and 2d showed that perceived family wealth at T1 was positively associated with self-esteem at T1, but there was no evidence perceived family wealth predicted change in self-esteem 6 months later. Self-esteem at T1 was concurrently negatively associated with emotional symptoms, hyperactivity, and peer problems (i.e., at T1). Lower self-esteem also predicted increases in emotional symptoms 6 months later, a result which attenuated slightly, but still held, in the multiple mediation model (2d). In this model, lower self-esteem also predicted increases in later conduct problems. There was no evidence for indirect effects of perceived family wealth on mental health problems through self-esteem. In sum, we found no mediation, because perceived family wealth did not predict changes in self-esteem, though lower self-esteem did predict increases in later emotional symptoms and decreases in later conduct problems.

Testing mediation through sense of control

Models 2b and 2d showed that perceived family wealth at T1 was concurrently positively associated with sense of control, and perceived family wealth also positively predicted sense of control

6 months later. Sense of control at T1 was concurrently negatively associated with all four mental health problems. Lower sense of control also predicted increases in emotional symptoms and hyperactivity 6 months later, though the former result did not hold in the multiple mediation model (2d). There were indirect effects of perceived family wealth on both emotional symptoms and hyperactivity through sense of control, though both findings disappeared in the multiple mediation model. In sum, we found evidence for mediation: lower perceived family wealth predicted a decrease in sense of control, and lower sense of control predicted increases in later emotional symptoms and hyperactivity (though only in univariate model but not in a multivariate model with all three social cognitions).

Testing mediation through optimism

Finally, Models 2c and 2d showed that perceived family wealth at T1 was positively associated with optimism at T1, but we found no evidence that perceived family wealth predicted later optimism. Optimism at T1 was concurrently negatively associated with all four mental health problems, and less optimism also predicted increases in all four mental health problems 6 months later. However, these findings all attenuated, and were not found in the multivariate model which included all three social cognitions (2d). There was no evidence of indirect effects of perceived family

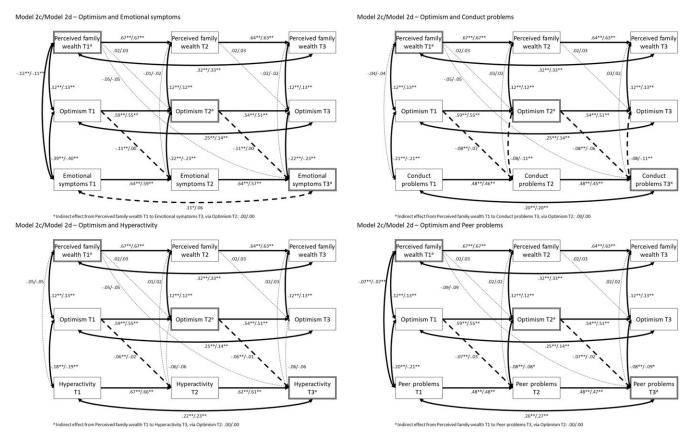


Figure 4. The association between SES and adolescent mental health problems mediated by optimism (Models 2c and 2d). Notes. Standardized coefficients (same values constrained to equality may differ slightly after standardization). The first coefficient indicates Model 2c result (optimism only), the second coefficient indicates the Model 2d result (all three social cognitions included in the model). Continuous thick lines indicate significant paths (p < 0.05); dashed thin lines indicate insignificant paths (p > 0.05). Dashed thick lines indicate significance of path differs between Models 2c and 2d. All paths were estimated in the same models, but results are presented in four panels (i.e., for each mental health outcome) for clarity. Associations with confounders and covariances between mental health problems are not shown. Key variables in hypothesized mediation path highlighted with double border. Model fit $2c - \chi 2$ (150) = 430.3, p < 0.001, CFI = 0.948, RMSEA = 0.038. Model fit $2d - \chi 2$ (249) = 697.7, p < 0.001, CFI = 0.946, RMSEA = 0.037. *p < 0.05. *p < 0.05. *p < 0.05. *p < 0.05.

wealth on mental health through optimism. In sum, we found no mediation, because perceived family wealth did not predict changes in optimism, though less optimism did predict increases in later mental health problems (but not once self-esteem and sense of control were also taken into account).

Discussion

This study was the first, to our knowledge, to explore whether three social cognitions - self-esteem, sense of control, and optimism - mediated the social gradient in adolescent mental health. Using longitudinal models, thereby controlling for stability in the constructs over time, we found evidence that sense of control mediated this social gradient. Adolescents with lower perceived family wealth reported a decrease in sense of control 6 months later, and lower sense of control predicted increases in emotional symptoms and hyperactivity 6 months later (though this was not seen in the multivariate model with all three social cognitions). In contrast, perceived family wealth predicted neither later self-esteem nor later optimism, so there was no longitudinal evidence for mediation through either self-esteem or optimism. However, these two social cognitions did predict later mental health: adolescents with lower self-esteem reported a later increase in emotional symptoms and a decrease in conduct problems, while adolescents with less optimism reported a later increase in all four mental health problems.

To better understand possible links between perceived family wealth, social cognitions, and adolescent mental health, we also considered concurrent associations, which helped to contextualize previous cross-sectional research findings. At T1, adolescents with lower perceived family wealth reported more negative social cognitions (lower self-esteem, lower sense of control, and less optimism), more emotional problems, and more peer problems. Additionally, adolescents with more negative social cognitions – lower self-esteem, lower sense of control, and less optimism – had more mental health problems (for all four outcomes).

Our finding that adolescents with lower perceived family wealth reported (compared to adolescents with higher perceived family wealth) higher levels of emotional symptoms and peer problems and reported a relative increase in peer problems 6 months later, builds on previous cross-sectional findings in the Netherlands (Weinberg et al., 2019). The longitudinal design enabled us to test more stringently the directionality of the association between perceived family wealth and adolescent mental health (see also E. Goodman et al., 2007; Rahal et al., 2020). Further longitudinal research could replicate our finding that subjective SES precedes adolescent peer problems or explore this relationship in another country or over a different length of time. Furthermore, given the possibility of nonlinear associations between subjective SES and adolescent mental health, with adolescents with high SES also potentially at risk

Table 1. Descriptive statistics (means, standard deviations, ranges, ns, and correlations) for study variables

| | 1 | 2 | 3 | 4 | 5 | 6 | 7 | 8 | 9 | 10 | 11 | Mean | SD | Range | n |
|--------------------------------------|-------|-------|-------|-------|-------|-------|-------|------|-------|-------|-------|-------|------|-------|------|
| 1. Age ^a | | | | | | | | | | | | 17.85 | 1.95 | 15-30 | 1423 |
| 2. Gender ^b | .04 | | | | | | | | | | | 0.43 | 0.49 | 0-1 | 1427 |
| 3. Migration background ^c | .19** | 06* | | | | | | | | | | 0.19 | 0.39 | 0-1 | 1377 |
| 4. Family affluence | 16** | .07* | 25** | | | | | | | | | 0.50 | 0.28 | 0-1 | 1273 |
| | | | | | | T1 | | | | | | | | | |
| 5. Perceived family wealth | 18** | .08** | 21** | .41** | | | | | | | | 3.02 | 0.74 | 1-5 | 1199 |
| 6. Self-esteem | .07* | .16** | .19** | .06* | .11** | | | | | | | 4.77 | 1.49 | 1-7 | 1196 |
| 7. Sense of control | 04 | .14** | 01 | .11** | .21** | .47** | | | | | | 3.70 | 0.51 | 2-5 | 1186 |
| 8. Optimism | 01 | .05 | .07* | .10** | .16** | .44** | .52** | | | | | 3.80 | 0.75 | 1-5 | 1183 |
| 9. Emotional symptoms | .04 | 29** | 12** | 10** | 15** | 57** | 45** | 41** | | | | 3.08 | 2.53 | 0-10 | 1192 |
| 10. Conduct problems | .04 | .09** | 02 | 01 | 04 | 05 | 18** | 21** | .25** | | | 0.94 | 1.35 | 0-10 | 1191 |
| 11. Hyperactivity | 06* | 02 | 16** | .09** | .01 | 20** | 19** | 19** | .32** | .28** | | 4.46 | 3.02 | 0-10 | 1193 |
| 12. Peer problems | .14** | 03 | 01 | 05 | 11** | 16** | 16** | 21** | .36** | .21** | .11** | 2.61 | 1.94 | 0-10 | 1192 |
| | | | | | | T2 | | | | | | | | | |
| 5. Perceived family wealth | 18** | .08* | 17** | .40** | | | | | | | | 3.17 | 0.75 | 1-5 | 798 |
| 6. Self-esteem | .07 | .23** | .07* | .08* | .17** | | | | | | | 4.64 | 1.39 | 1-7 | 805 |
| 7. Sense of control | 03 | .17** | 05 | .14** | .18** | .43** | | | | | | 3.60 | 0.48 | 2-5 | 802 |
| 8. Optimism | 02 | .07* | .04 | .07* | .20** | .44** | .48** | | | | | 3.77 | 0.71 | 1-5 | 800 |
| 9. Emotional symptoms | .01 | 32** | 03 | 11** | 16** | 56** | 48** | 37** | | | | 3.54 | 2.55 | 0-10 | 805 |
| 10. Conduct problems | .05 | .03 | .10** | 08* | 04 | 07* | 27** | 16** | .27** | | | 1.03 | 1.49 | 0-10 | 806 |
| 11. Hyperactivity | 07 | 03 | 08* | 03 | 05 | 15** | 21** | 13** | .33** | .29** | | 5.07 | 3.04 | 0-10 | 806 |
| 12. Peer problems | .10** | 05 | .01 | 06 | 10** | 21** | 19** | 15** | .31** | .24** | .07* | 2.84 | 1.96 | 0-10 | 806 |
| | | | | | | Т3 | | | | | | | | | |
| 5. Perceived family wealth | 14** | .06 | 19** | .39** | | | | | | | | 3.22 | 0.77 | 1-5 | 555 |
| 6. Self-esteem | .03 | .26** | .02 | .09* | .16** | | | | | | | 4.62 | 1.42 | 1-7 | 559 |
| 7. Sense of control | 09* | .16** | 01 | .08 | .19** | .47** | | | | | | 3.56 | 0.51 | 1.8-5 | 559 |
| 8. Optimism | 13** | .11* | 01 | .05 | .14** | .53** | .51** | | | | | 3.71 | 0.79 | 1-5 | 558 |
| 9. Emotional symptoms | .02 | 36** | .05 | 14** | 18** | 60** | 50** | 44** | | | | 3.67 | 2.66 | 0-10 | 558 |
| 10. Conduct problems | .06 | .09* | .10* | 04 | 05 | .00 | 24** | 14** | .25** | | | 1.06 | 1.43 | 0-7.5 | 558 |
| 11. Hyperactivity | 07 | 06 | .03 | .02 | 06 | 17** | 22** | 17** | .35** | .22** | | 5.41 | 3.01 | 0-10 | 559 |
| 12. Peer problems | .13** | 04 | .07 | 14** | 12** | 16** | 24** | 18** | .33** | .24** | .05 | 2.72 | 1.93 | 0-10 | 558 |

Notes. Correlations between main study variables are shown per time-point. ^aParticipants under 16 at the start of data collection were not included at T1, but participated in T2 and/or T3 once they had reached 16. ^bReference category: girl. ^cReference category: Dutch/western. *p < .05. **p < .01.

(Luthar et al., 2020), future studies could also test quadratic terms.

We found evidence that sense of control was a mediator: it was concurrently associated with perceived family wealth and all four adolescent mental health outcomes and was a longitudinal mediator of paths from perceived family wealth to emotional symptoms and hyperactivity. Our findings built on previous research, which measured SES, sense of control, and depression at a single time point (Culpin et al., 2015). Adolescents with a lower sense of control tend to have more feelings of anxiety, frustration, powerlessness, and being trapped, than their peers with higher sense of control, and these emotional responses may explain why adolescents with lower sense have higher levels of mental health problems (Bosma et al., 2014; Chorpita & Barlow, 1998; Jung et al., 2018; Whitehead et al., 2016). Most previous research on the role of sense of control in mental health has been focused on adults and been based on experiences of control in the workplace (Whitehead et al., 2016); our results support proposals to pay further attention to how sense of control develops in adolescence and its role in the social gradient in adolescent mental health (Pearce et al., 2019). For example, research could explore mechanisms that may link SES and sense of control.

We found no longitudinal evidence that self-esteem mediated the social gradient in adolescent mental health, because perceived family wealth did not predict self-esteem 6 months later. Possibly, the absence of findings was due to the stability in these constructs during the 1 year of this study, and further longer-term research into these associations may be fruitful given we found concurrent associations between perceived family wealth, self-esteem, and mental health problems, which supported existing research (Yan et al., 2020). We did find that adolescents with lower self-esteem than their peers reported an increase in later emotional symptoms. Additionally, and intriguingly, once we had taken sense of control and optimism into account, higher self-esteem predicted more conduct problems 6 months later. This result supports suggestions that higher self-esteem can be a risk factor for conduct problems when it indicates narcissism - insecure and inauthentic self-esteem which is vulnerable to ego threats (Menon et al., 2007).

Similarly, we found no longitudinal evidence that optimism mediated the social gradient in adolescent mental health. Though perceived family wealth was concurrently associated with optimism, it did not predict change in optimism 6 months later. Optimism is relatively stable over time (Carver et al., 2010), and an alternative explanation for this cross-sectional association is that optimism is a precursor to perceived family wealth. Being optimistic may help adolescents perceive their SES more positively and may also help them improve educational outcomes and other markers of SES (Ciarrochi et al., 2007), which could also increase future perceptions of wealth. This possibility was not modeled in our study, nor in prior research on optimism's role in the social gradient (Piko et al., 2013; Zou et al., 2020). However, though we found no evidence optimism mediated the social gradient, we found that adolescents with less optimism, as compared to adolescents with more optimism, reported a later increase in all four mental health problems. This finding supports evidence that optimism can reduce mental health problems (Patton et al., 2011), perhaps because it helps adolescents cope with stress, persist in the face of challenges, and develop good relationships (S. Cohen & Wills, 1985; Patton et al., 2011).

Along with specific findings for each social cognition, the study provides some support for our general hypothesis that adolescents' social cognitions mediate the social gradient in adolescent mental health. The results showed that adolescents with lower perceived family wealth had more negative social cognitions, perhaps in response to the uncertainty and stress of their developmental context (Kraus et al., 2012; Sheehy-Skeffington, 2020; Stephens et al., 2014). We also found, in general, that adolescents with more negative social cognitions had more mental health problems (cf., Taylor & Brown, 1988). Notably, several longitudinal associations between the social cognitions and mental health problems disappeared in the multivariate model which took all three social cognitions into account. Alongside the medium-large correlations we saw between the social cognitions, this suggests that the three social cognitions share pathways to mental health, perhaps through processes such as adaptive coping, persistence, and relationship maintenance (Carver et al., 2010; Hitlin et al., 2015; McWhirter & McWhirter, 2008). These social cognitions may be particularly important during adolescence, and further research could investigate their role in the social gradient in well-being as well as mental health problems.

Much existing research on the social gradient in adolescent mental health has focused on family factors (R. D. Conger & Donnellan, 2007; Devenish et al., 2017), yet our findings emphasize that adolescents' internal cognitions - particularly, how adolescents interpret and make sense of themselves (Adler & Tan, 2017; E. Chen et al., 2002; Fiske & Taylor, 2013) - may also be relevant to this social gradient. During this age period, when adolescents orient toward peers, think about their future, and reflect on social status, links between SES, social cognitions, and mental health may be greater, and further research attention on this topic is warranted (Brown & Larson, 2009; Crone & Dahl, 2012; Flanagan et al., 2014). Future research could look at dynamic relations between social cognitions and family factors during adolescence and their role in the social gradient in adolescent mental health (see also Boylan et al., 2018; R. D. Conger & Donnellan, 2007; Kim et al., 2019). It may also be important to use person-centered approaches, given evidence that positive social cognitions may be unreasonable for some adolescents in some social contexts (Pepper & Nettle, 2017; Stephens et al., 2014). One possibility is that adolescents may benefit from the development of critical consciousness (awareness, attention, and analysis of societal structures and inequality; Freire, 1970/1993; Yosso, 2005), because critical consciousness is a 'positive social cognition' that is not merely based on accepting and adapting to injustice but can enable (collective) action to challenge oppressive and inequitable systems (Phillips et al., 2015). However, placing too much emphasis on individual responsibility for inequality and minimizing attention toward changing oppressive and inequitable systems may be considered a fundamental attribution error (Chater & Loewenstein, 2022; Ross, 1977) and structural solutions are also necessary.

Strengths and Limitations

This study has several strengths, including its longitudinal mediation model design with three waves of data, which could distinguish effects over time after taking into account the stability in constructs. It also used a socioeconomically diverse sample of adolescents in vocational education and included multiple indicators of adolescents' social cognitions and mental health problems. However, our study also has limitations. First, though longitudinal data gives an indication of the temporal precedence necessary for studying mediation, our results do not rule out reverse causation (social cognitions or mental health may precede perceptions of family wealth), nor that personality and genetic factors may

confound these associations (Hoebel & Lampert, 2018). Furthermore, our panel model design is unable to disentangle the between-person effects (our focus) and within-person effects, and we cannot rule out bias from time-varying confounders or shared method variance (Orth et al., 2021). Future studies using alternative strategies, such as using random-intercept cross-lagged panel models (Hamaker et al., 2015) to investigate within-person mediation, or with multi-informant data, would provide further insight into the links between SES, social cognitions, and mental health during adolescence. Second, we were restricted to studying associations over a 1-year period, which may not have been long enough for some associations (e.g., between perceived family wealth and optimism) to evolve. Third, there were fairly low levels of mental health problems in the sample and two SDQ scales (peer problems and conduct problems) showed fairly low reliability. However, the SDQ has shown adequate psychometric properties in other studies with older adolescents and young adults, so it seems appropriate for assessing mental health in this sample (Brann et al., 2018). Fourth, self-esteem was measured with a single-item scale, which may have lower test-retest reliability than multi-item measures of self-esteem, and be unable to distinguish between different dimensions of self-esteem (Donnellan et al., 2015). However, the item has convergent correlation with the most widespread scale for measuring self-esteem and is therefore an appropriate brief instrument (Robins et al., 2001). Fifth, although this single-item measure of subjective SES shows similar associations with adolescent health outcomes as other measures (Quon & McGrath, 2014), research with additional indicators of SES measured repeatedly would provide further support for the robustness for our findings. Sixth, the representativeness of our sample was limited in that there was more attrition of adolescents with lower SES backgrounds and of those with a non-western migration background. Additionally, these results for adolescents in vocational education in the Netherlands may not generalize to adolescents in pre-university education or in other cultural contexts. For example, research in adults suggests social cognitions may play a different role in social gradients in health in more collectivistic countries (Kan et al., 2014). Future work could explore the mediating role of social cognitions in late adolescence across several countries. Seventh, the study coincided with the Covid-19 pandemic, which began between T1 and T2. However, there is evidence that mental health effects of the pandemic were experienced by our entire sample, regardless of SES (Stevens et al., 2022); so, at this post-pandemic stage it remains unclear whether the pandemic influenced the generalizability of the findings.

Conclusion

Overall, by studying three mediating social cognitions, four adolescent mental health problems, and using longitudinal modeling, the results of this study illuminate the social gradient in adolescent mental health. In particular, adolescent's sense of control appears to be an important mediator of this social gradient. Our results serve as a valuable starting point for further investigation into the role of adolescent social cognitions in the pathways between SES and adolescent mental health.

Funding statement. This research received no specific grant from any funding agency, commercial or not-for-profit sectors.

Conflicts of interest. None.

References

- Adler, N. E., & Tan, J. J. (2017). Commentary: Tackling the health gap: The role of psychosocial processes. *International Journal of Epidemiology*, 46(4), 1329–1331. https://doi.org/10.1093/ije/dyx167
- Ahlin, E. M., & Antunes, M. J. L. (2015). Locus of control orientation: Parents, peers, and place. *Journal of Youth and Adolescence*, 44(9), 1803–1818. https://doi.org/10.1007/s10964-015-0253-9
- Amnesty International (2021). Xenophobic machines: Discrimination through unregulated use of algorithms in the Dutch childcare benefits scandal (EUR 35/4686/2021). https://www.amnesty.org/en/documents/eur35/4686/2021/en/
- Antaramian, S. P., Huebner, E. S., Hills, K. J., & Valois, R. F. (2010). A dual-factor model of mental health: Toward a more comprehensive understanding of youth functioning. *American Journal of Orthopsychiatry*, 80(4), 462–472. https://doi.org/10.1111/j.1939-0025.2010.01049.x
- Baldwin, J. R., & Degli Esposti, M. (2021). Triangulating evidence on the role of perceived versus objective experiences of childhood adversity in psychopathology. JCPP Advances, 1(1), e12010. https://doi.org/10.1111/jcv2.12010
- Ben-Zur, H. (2003). Happy adolescents: The link between subjective well-being, internal resources, and parental factors. *Journal of Youth and Adolescence*, 32(2), 67–79. https://doi.org/10.1023/A:1021864432505
- Benjamini, Y., & Hochberg, Y. (1995). Controlling the false discovery rate: A practical and powerful approach to multiple testing. *Journal of the Royal Statistical Society. Series B: Statistical Methodology*, *57*(1), 289–300. https://doi.org/10.1111/j.2517-6161.1995.tb02031.x
- Blascovich, J., & Tomaka, J. (1991). Measures of self-esteem. In J. P. Robinson, P. R. Shaver, & L. S. Wrightsman (Eds.), Measures of personality and social psychological attitudes (Vol. 1, pp. 115–160). Academic Press.
- Boden, J. M., Sanders, J., Munford, R., Liebenberg, L., & McLeod, G. F. H. (2016). Paths to positive development: A model of outcomes in the New Zealand youth transitions study. *Child Indicators Research*, 9(4), 889–911. https://doi.org/10.1007/s12187-015-9341-3
- Boehm, J. K., Chen, Y., Williams, D. R., Ryff, C., & Kubzansky, L. D. (2015). Unequally distributed psychological assets: Are there social disparities in optimism, life satisfaction, and positive affect? *PLOS ONE*, 10(2), e0118066. https://doi.org/10.1371/journal.pone.0118066
- Bosma, H., Simons, A., Groffen, D. A. I., & Klabbers, G. (2012). Stigmatization and socio-economic differences in health in modern welfare states. European Journal of Public Health, 22(5), 616–617. https://doi.org/10. 1093/eurpub/cks072
- Bosma, H., Theunissen, M.-J., Verdonk, P., & Feron, F. (2014). Low control beliefs in relation to school dropout and poor health: Findings from the SIODO case-control study. BMC Public Health, 14, 1237. https://doi.org/ 10.1186/1471-2458-14-1237
- Boylan, J. M., Cundiff, J. M., Jakubowski, K. P., Pardini, D. A., & Matthews, K. A. (2018). Pathways linking childhood SES and adult health behaviors and psychological resources in Black and White men. *Annals of Behavioral Medicine*, 52(12), 1023–1035. https://doi.org/10.1093/abm/kay006
- Brailovskaia, J., & Margraf, J. (2020). How to measure self-esteem with one item? Validation of the German single-item self-esteem scale (G-SISE). Current Psychology, 39(6), 2192–2202. https://doi.org/10.1007/s12144-018-9911-x
- Brann, P., Lethbridge, M. J., & Mildred, H. (2018). The young adult Strengths and Difficulties Questionnaire (SDQ) in routine clinical practice. *Psychiatry Research*, 264, 340–345. https://doi.org/10.1016/j.psychres.2018.03.001
- Brown, B. B., & Larson, J. (2009). Peer relationships in adolescence. In R. M. Lerner, & L. Steinberg (Eds.), Handbook of adolescent psychology (pp. 74–103). John Wiley & Sons, Inc. https://doi.org/10.1002/9780470479193. adlpsy002004
- Brumley, L. D., Jaffee, S. R., & Brumley, B. P. (2017). Pathways from child-hood adversity to problem behaviors in young adulthood: The mediating role of adolescents' future expectations. *Journal of Youth and Adolescence*, 46(1), 1–14. https://doi.org/10.1007/s10964-016-0597-9
- Carver, C. S., Scheier, M. F., & Segerstrom, S. C. (2010). Optimism. *Clinical Psychology Review*, 30(7), 879–889. https://doi.org/10.1016/j.cpr.2010.01.006 Chater, N., & Loewenstein, G. (2022). The i-frame and the s-frame: How
- focusing on individual-level solutions has led behavioral public policy

astray. The Behavioral and Brain Sciences, 1–60. https://doi.org/10.1017/S0140525X22002023

- Chen, B., Luo, L., Wu, X., Chen, Y., & Zhao, Y. (2021). Are the lower class really unhappy? Social class and subjective well-being in Chinese adolescents: Moderating role of sense of control and mediating role of self-esteem. *Journal of Happiness Studies*, 22(2), 825–843. https://doi.org/10.1007/s10902-020-00253-5
- Chen, E., Matthews, K. A., & Boyce, W. T. (2002). Socioeconomic differences in children's health: How and why do these relationships change with age? *Psychological Bulletin*, *128*(2), 295–329. https://doi.org/10.1037//0033-2909. 128.2.295
- Chorpita, B. F., & Barlow, D. H. (1998). The development of anxiety: The role of control in the early environment. *Psychological Bulletin*, 124(1), 3–21. https://doi.org/10.1037/0033-2909.124.1.3
- Ciarrochi, J., Heaven, P. C. L., & Davies, F. (2007). The impact of hope, self-esteem, and attributional style on adolescents' school grades and emotional well-being: A longitudinal study. *Journal of Research in Personality*, 41(6), 1161–1178. https://doi.org/10.1016/j.jrp.2007.02.001
- Cohen, J. (1992). A power primer. *Psychological Bulletin*, 112(1), 155–159. https://doi.org/10.1037//0033-2909.112.1.155
- Cohen, S., & Wills, T. A. (1985). Stress, social support, and the buffering hypothesis. Psychological Bulletin, 98(2), 310–357. https://doi.org/10.1037/ 0033-2909.98.2.310
- Cole, D. A., & Maxwell, S. E. (2003). Testing mediational models with longitudinal data: Questions and tips in the use of structural equation modeling. Journal of Abnormal Psychology, 112(4), 558–577. https://doi.org/10.1037/0021-843X.112.4.558
- Collin-Vézina, D., Fallon, B., & Caldwell, J. (2022). Children and youth mental health: Not all equal in the face of the COVID-19 pandemic. *Reference Module in Neuroscience and Biobehavioral Psychology*. https://doi.org/10.1016/B978-0-323-91497-0.00072-2
- Conger, K. J., Williams, S. T., Little, W. M., Masyn, K. E., & Shebloski, B. (2009). Development of mastery during adolescence: The role of family problem-solving. *Journal of Health and Social Behavior*, 50(1), 99–114. https://doi.org/10.1177/002214650905000107
- Conger, R. D., & Donnellan, M. B. (2007). An interactionist perspective on the socioeconomic context of human development. *Annual Review of Psychology*, 58(1), 175–199. https://doi.org/10.1146/annurev.psych.58. 110405.085551
- Crone, E. A., & Dahl, R. E. (2012). Understanding adolescence as a period of social-affective engagement and goal flexibility. *Nature Reviews Neuroscience*, 13(9), Article 9. https://doi.org/10.1038/nrn3313
- Culpin, I., Stapinski, L., Miles, Ö.B., Araya, R., & Joinson, C. (2015). Exposure to socioeconomic adversity in early life and risk of depression at 18 years: The mediating role of locus of control. *Journal of Affective Disorders*, 183, 269–278. https://doi.org/10.1016/j.jad.2015.05.030
- Cummins, R. A., & Nistico, H. (2002). Maintaining life satisfaction: The role of positive cognitive bias. *Journal of Happiness Studies*, 3(1), 37–69.
- Devenish, B., Hooley, M., & Mellor, D. (2017). The pathways between socio-economic status and adolescent outcomes: A systematic review. *American Journal of Community Psychology*, 59(1-2), 219–238. https://doi.org/10.1002/ajcp.12115
- Donnellan, M. B., Trzesniewski, K. H., & Robins, R. W. (2015). Measures of self-esteem. In G. J. Boyle, D. H. Saklofske, & G. Matthews (Eds.), Measures of personality and social psychological constructs (pp. 131–157). Academic Press. https://doi.org/10.1016/B978-0-12-386915-9.00006-1
- Donnellan, M. B., Trzesniewski, K. H., Robins, R. W., Moffitt, T. E., & Caspi, A. (2005). Low self-esteem is related to aggression, antisocial behavior, and delinquency. *Psychological Science*, *16*(4), 328–335. https://doi.org/10.1111/j. 0956-7976.2005.01535.x
- Duinhof, E. L., Lek, K. M., de Looze, M. E., Cosma, A., Mazur, J., Gobina, I., Wüstner, A., Vollebergh, W. A. M., & Stevens, G. W. J. M. (2019). Revising the self-report Strengths and Difficulties Questionnaire for cross-country comparisons of adolescent mental health problems: The SDQ-R. Epidemiology and Psychiatric Sciences, 29(e35), 1–10. https://doi.org/10.1017/S2045796019000246
- Duinhof, E. L., Smid, S. C., Vollebergh, W. A. M., & Stevens, G. W. J. M. (2020). Immigration background and adolescent mental health problems:

- The role of family affluence, adolescent educational level and gender. *Social Psychiatry and Psychiatric Epidemiology*, 55(4), 435–445. https://doi.org/10.1007/s00127-019-01821-8
- Elgar, F. J., Xie, A., Pförtner, T.-K., White, J., & Pickett, K. E. (2017).
 Assessing the view from bottom: How to measure socioeconomic position and relative deprivation in adolescents. SAGE Publications Ltd. https://doi.org/10.4135/9781526406347
- Falci, C. D. (2011). Self-esteem and mastery trajectories in high school by social class and gender. Social Science Research, 40(2), 586–601. https://doi.org/10. 1016/j.ssresearch.2010.12.013
- Fiske, S. T., & Taylor, S. E. (2013). Social cognition: From brains to culture. SAGE.
- Flanagan, C. A., Kim, T., Pykett, A., Finlay, A., Gallay, E. E., & Pancer, M. (2014). Adolescents' theories about economic inequality: Why are some people poor while others are rich? *Developmental Psychology*, 50(11), 2512–2525. https://doi.org/10.1037/a0037934
- Frankenhuis, W. E., & Nettle, D. (2020). The strengths of people in poverty. Current Directions in Psychological Science, 29(1), 16–21. https://doi.org/10. 1177/0963721419881154
- Freire, P. (1993). *Pedagogy of the oppressed* (M. B. Ramos, Trans.; 20th-Anniversary ed.). Continuum. (Original work published 1970).
- Gadermann, A. M., Guhn, M., & Zumbo, B. D. (2012). Estimating ordinal reliability for Likert-type and ordinal item response data: A conceptual, empirical, and practical guide. *Practical Assessment, Research, and Evaluation*, 17(1), 1–13. https://doi.org/10.7275/n560-j767
- Gallo, L. C., & Matthews, K. A. (2003). Understanding the association between socioeconomic status and physical health: Do negative emotions play a role? *Psychological Bulletin*, 129(1), 10–51. https://doi.org/10.1037/0033-2909. 129 1 10
- Gecas, V. (1982). The self-concept. *Annual Review of Sociology*, 8(1), 1–33. https://doi.org/10.1146/annurev.so.08.080182.000245
- Goodman, A., Lamping, D. L., & Ploubidis, G. B. (2010). When to use broader internalising and externalising subscales instead of the hypothesised five subscales on the Strengths and Difficulties Questionnaire (SDQ): Data from British parents, teachers and children. *Journal of Abnormal Child Psychology*, 38(8), 1179–1191. https://doi.org/10.1007/ s10802-010-9434-x
- Goodman, E., Huang, B., Schafer-Kalkhoff, T., & Adler, N. E. (2007). Perceived socioeconomic status: A new type of identity that influences adolescents' self-rated health. *Journal of Adolescent Health*, 41(5), 479–487. https://doi.org/10.1016/j.jadohealth.2007.05.020
- Goodman, R. (1997). The Strengths and Difficulties Questionnaire: A research note. *Journal of Child Psychology and Psychiatry*, 38(5), 581–586. https://doi. org/10.1111/j.1469-7610.1997.tb01545.x
- Goyer, J. P., Garcia, J., Purdie-Vaughns, V., Binning, K. R., Cook, J. E., Reeves, S. L., Apfel, N., Taborsky-Barba, S., Sherman, D. K., & Cohen, G. L. (2017). Self-affirmation facilitates minority middle schoolers' progress along college trajectories. *Proceedings of the National Academy of Sciences*, 114(29), 7594–7599. https://doi.org/10.1073/pnas. 1617923114
- Hagquist, C. (2007). Health inequalities among adolescents—The impact of academic orientation and parents' education. European Journal of Public Health, 17(1), 21–26. https://doi.org/10.1093/eurpub/ckl087
- Hamaker, E. L., Kuiper, R. M., & Grasman, R. P. P. P. (2015). A critique of the cross-lagged panel model. *Psychological Methods*, 20(1), 102–116. https://doi. org/10.1037/a0038889
- **Heberle, A. E., & Carter, A. S.** (2015). Cognitive aspects of young children's experience of economic disadvantage. *Psychological Bulletin*, 141(4), 723–746. https://doi.org/10.1037/bul0000010
- Hektner, J. M. (1995). When moving up implies moving out: Rural adolescent conflict in the transition to adulthood. *Journal of Research in Rural Education*, 11(1), 3–14.
- Hitlin, S., Erickson, L. D., & Brown, J. S. (2015). Agency and mental health: A transition to adulthood paradox. *Society and Mental Health*, 5(3), 163–181. https://doi.org/10.1177/2156869315573632
- Hitlin, S., & Johnson, M. K. (2015). Reconceptualizing agency within the life course: The power of looking ahead. *American Journal of Sociology*, 120(5), 1429–1472. https://doi.org/10.1086/681216

- Hoebel, J., & Lampert, T. (2018). Subjective social status and health: Multidisciplinary explanations and methodological challenges. *Journal of Health Psychology*, 25(2), 1–13. https://doi.org/10.1177/1359105318800804
- Hox, J. J. (2010). Multilevel analysis: Techniques and applications (2nd ed.). Routledge, Taylor & Francis.
- Hu, L., & Bentler, P. M. (1999). Cutoff criteria for fit indexes in covariance structure analysis: Conventional criteria versus new alternatives. Structural Equation Modeling: A Multidisciplinary Journal, 6(1), 1–55. https://doi.org/10.1080/10705519909540118
- Inchley, J., Currie, D., Cosma, A., Piper, A., & Spanou, G. (Eds.) (2017).
 Health Behaviour in School-aged Children (HBSC) Internal Protocol 2017/
 18. CAHRU. http://www.hbsc.org/methods/index.html
- Jacobs, J. E., Bleeker, M. M., & Constantino, M. J. (2003). The self-system during childhood and adolescence: Development, influences, and implications. *Journal of Psychotherapy Integration*, 13(1), 33–65. https://doi.org/ 10.1037/1053-0479.13.1.33
- Jung, J., Krahé, B., & Busching, R. (2018). Beyond the positive reinforcement of aggression: Peers' acceptance of aggression promotes aggression via external control beliefs. *International Journal of Behavioral Development*, 42(1), 73–82. https://doi.org/10.1177/0165025416671613
- Kan, C., Kawakami, N., Karasawa, M., Love, G. D., Coe, C. L., Miyamoto, Y., Ryff, C. D., Kitayama, S., Curhan, K. B., & Markus, H. R. (2014). Psychological resources as mediators of the association between social class and health: Comparative findings from Japan and the USA. *International Journal of Behavioral Medicine*, 21(1), 53–65. https://doi.org/10.1007/s12529-012-9249-y
- Kauhanen, L., Wan Mohd Yunus, W. M. A., Lempinen, L., Peltonen, K., Gyllenberg, D., Mishina, K., Gilbert, S., Bastola, K., Brown, J. S. L., & Sourander, A. (2022). A systematic review of the mental health changes of children and young people before and during the COVID-19 pandemic. European Child & Adolescent Psychiatry. https://doi.org/10.1007/s00787-022-02060-0
- Kim, D. H., Bassett, S. M., So, S., & Voisin, D. R. (2019). Family stress and youth mental health problems: Self-efficacy and future orientation mediation. *American Journal of Orthopsychiatry*, 89(2), 125–133. https://doi.org/ 10.1037/ort0000371
- Kraus, M. W., Piff, P. K., Mendoza-Denton, R., Rheinschmidt, M. L., & Keltner, D. (2012). Social class, solipsism, and contextualism: How the rich are different from the poor. *Psychological Review*, 119(3), 546–572. https://doi.org/10.1037/a0028756
- Lachman, M. E., & Agrigoroaei, S. (2010). Promoting functional health in midlife and old age: Long-term protective effects of control beliefs, social support, and physical exercise. PLOS ONE, 5(10), e13297. https://doi.org/ 10.1371/journal.pone.0013297
- Lachman, M. E., & Weaver, S. L. (1998). The sense of control as a moderator of social class differences in health and well-being. *Journal of Personality and Social Psychology*, 74(3), 763–773. https://doi.org/10.1037//0022-3514. 74.3.763
- Lareau, A. (2003). Unequal childhoods: Class, race, and family life. University of California Press.
- Liebenberg, L., Sanders, J., Munford, R., & Thimasarn-Anwar, T. (2015).
 Validation of the Hektner future emotions questions as a scale for use with youth in New Zealand. *Child Indicators Research*, 8(3), 641–655. https://doi.org/10.1007/s12187-014-9269-z
- Luthar, S. S., Kumar, N. L., & Zillmer, N. (2020). High-achieving schools connote risks for adolescents: Problems documented, processes implicated, and directions for interventions. *American Psychologist*, 75(7), 983–995. https://doi.org/10.1037/amp0000556
- Mackenbach, J. P., Meerding, W. J., & Kunst, A. E. (2011). Economic costs of health inequalities in the European Union. *Journal of Epidemiology and Community Health*, 65(5), 412–419. https://doi.org/10.1136/jech.2010. 112680
- MacKinnon, D. P., Fairchild, A. J., & Fritz, M. S. (2007). Mediation analysis.
 Annual Review of Psychology, 58(1), 593–614. https://doi.org/10.1146/annurev.psych.58.110405.085542
- Mann, M., Hosman, C. M. H., Schaalma, H. P., & de Vries, N. K. (2004). Self-esteem in a broad-spectrum approach for mental health promotion. *Health Education Research*, 19(4), 357–372. https://doi.org/10.1093/her/cyg041

- Marmot, M. (2004). Status syndrome: How your social standing directly affects your health. Bloomsbury.
- Masselink, M., Van Roekel, E., & Oldehinkel, A. J. (2018). Self-esteem in early adolescence as predictor of depressive symptoms in late adolescence and early adulthood: The mediating role of motivational and social factors. *Journal of Youth and Adolescence*, 47(5), 932–946. https://doi.org/10.1007/s10964-017-0727-z
- McLoyd, V. C., Kaplan, R., Purtell, K. M., Bagley, E., Hardaway, C. R., & Smalls, C. (2009). Poverty and socioeconomic disadvantage in adolescence. In R. M. Lerner, & L. Steinberg (Eds.), Handbook of adolescent psychology (pp. 444–491). John Wiley & Sons, Inc. https://doi.org/10.1002/97804704 79193.adlpsy002014
- McNeish, D., Stapleton, L. M., & Silverman, R. D. (2017). On the unnecessary ubiquity of hierarchical linear modeling. *Psychological Methods*, 22(1), 114–140. https://doi.org/10.1037/met0000078
- McWhirter, E. H., & McWhirter, B. T. (2008). Adolescent future expectations of work, education, family, and community: Development of a new measure. *Youth & Society*, 40(2), 182–202. https://doi.org/10.1177/0044118X0 8314257
- Menon, M., Tobin, D. D., Corby, B. C., Menon, M., Hodges, E. V. E., & Perry, D. G. (2007). The developmental costs of high self-esteem for antisocial children. *Child Development*, 78(6), 1627–1639. https://doi.org/10.1111/j.1467-8624.2007.01089.x
- Moreno-Maldonado, C., Rivera, F., Ramos, P., & Moreno, C. (2018).
 Measuring the socioeconomic position of adolescents: A proposal for a composite index. Social Indicators Research, 136(2), 517–538. https://doi.org/10.1007/s11205-017-1567-7
- Myers, D. G., & Diener, E. (1995). Who is happy? *Psychological Science*, 6(1), 10–19
- Orth, U., Clark, D. A., Donnellan, M. B., & Robins, R. W. (2021). Testing prospective effects in longitudinal research: Comparing seven competing cross-lagged models. *Journal of Personality and Social Psychology*, 120(4), 1013–1034. https://doi.org/10.1037/pspp0000358
- Orth, U., Robins, R. W., & Roberts, B. W. (2008). Low self-esteem prospectively predicts depression in adolescence and young adulthood. *Journal of Personality and Social Psychology*, 95(3), 695–708. https://doi.org/10.1037/0022-3514.95.3.695
- Orth, U., Robins, R. W., & Widaman, K. F. (2012). Life-span development of self-esteem and its effects on important life outcomes. *Journal of Personality and Social Psychology*, 102(6), 1271–1288. https://doi.org/10. 1037/a0025558
- Orton, L. C., Pennington, A., Nayak, S., Sowden, A., Petticrew, M., White, M., & Whitehead, M. (2019). What is the evidence that differences in control over destiny lead to socioeconomic inequalities in health? A theory-led systematic review of high-quality longitudinal studies on pathways in the living environment. *Journal of Epidemiology and Community Health*, 73(10), 929–934. https://doi.org/10.1136/jech-2019-212565
- Patton, G. C., Sawyer, S. M., Santelli, J. S., Ross, D. A., Afifi, R., Allen, N. B., Arora, M., Azzopardi, P., Baldwin, W., Bonell, C., Kakuma, R., Kennedy, E., Mahon, J., McGovern, T., Mokdad, A. H., Patel, V., Petroni, S., Reavley, N., Taiwo, K., ... Viner, R. M. (2016). Our future: A Lancet commission on adolescent health and wellbeing. *The Lancet*, 387(10036), 2423–2478. https://doi.org/10.1016/S0140-6736(16)00579-1
- Patton, G. C., Tollit, M. M., Romaniuk, H., Spence, S. H., Sheffield, J., & Sawyer, M. G. (2011). A prospective study of the effects of optimism on adolescent health risks. *Pediatrics*, 127(2), 308–316. https://doi.org/10.1542/peds.2010-0748
- Pearce, A., Dundas, R., Whitehead, M., & Taylor-Robinson, D. (2019). Pathways to inequalities in child health. *Archives of Disease in Childhood*, 104(10), 998–1003. https://doi.org/10.1136/archdischild-2018-314808
- Pepper, G. V., & Nettle, D. (2017). The behavioural constellation of deprivation: Causes and consequences. *Behavioral and Brain Sciences*, 40(e314), 1–66. https://doi.org/10.1017/S0140525X1600234X
- Phillips, N. L., Adams, G., & Salter, P. S. (2015). Beyond adaptation: Decolonizing approaches to coping with oppression. *Journal of Social and Political Psychology*, 3(1), Article 1. https://doi.org/10.5964/jspp.v3i1.310
- Piff, P. K., Kraus, M. W., & Keltner, D. (2017). Unpacking the inequality paradox: The psychological roots of inequality and social class. In

J. M. Olson (Ed.), Advances in experimental social psychology (Vol. 57, pp. 53–124). Academic Press. https://doi.org/10.1016/bs.aesp.2017.10.002

- Piko, B. F., Luszczynska, A., & Fitzpatrick, K. M. (2013). Social inequalities in adolescent depression: The role of parental social support and optimism. *International Journal of Social Psychiatry*, 59(5), 474–481. https://doi.org/ 10.1177/0020764012440788
- Pollak, S. D., & Smith, K. E. (2021). Thinking clearly about biology and childhood adversity: Next steps for continued progress. *Perspectives on Psychological Science*, 16(6), 1473–1477. https://doi.org/10.1177/17456916211031539
- **Prinstein, M. J.** (2017). Popular: The power of likability in a status-obsessed world. Viking.
- Quon, E. C., & McGrath, J. J. (2014). Subjective socioeconomic status and adolescent health: A meta-analysis. *Health Psychology*, 33(5), 433–447. https://doi.org/10.1037/a0033716
- R Core Team (2020). R: A language and environment for statistical computing.

 R Foundation for Statistical Computing. https://www.R-project.org/
- Rahal, D., Huynh, V., Cole, S., Seeman, T., & Fuligni, A. (2020). Subjective social status and health during high school and young adulthood. *Developmental Psychology*, 56(6), 1220–1232. https://doi.org/10.1037/dev0000919
- Reiss, F. (2013). Socioeconomic inequalities and mental health problems in children and adolescents: A systematic review. Social Science & Medicine, 90, 24–31. https://doi.org/10.1016/j.socscimed.2013.04.026
- Robins, R. W., Hendin, H. M., & Trzesniewski, K. H. (2001). Measuring global self-esteem: Construct validation of a single-item measure and the Rosenberg Self-Esteem Scale. *Personality and Social Psychology Bulletin*, 27(2), 151–161. https://doi.org/10.1177/0146167201272002
- Rosenberg, M., & Pearlin, L. I. (1978). Social class and self-esteem among children and adults. American Journal of Sociology, 84(1), 53–77. https://doi.org/10.1086/226740
- Ross, L. (1977). The intuitive psychologist and his shortcomings: Distortions in the attribution process. In L. Berkowitz (Ed.), *Advances in experimental social psychology* (Vol. *10*, pp. 173–220). Elsevier.
- Rosseel, Y. (2012). Lavaan: An R package for structural equation modeling and more. Version 0.5-12 (BETA). *Journal of Statistical Software*, 48(2), 1–36. https://doi.org/10.18637/jss.v048.i02
- Schoon, I., & Lyons-Amos, M. (2017). A socio-ecological model of agency: The role of psycho-social and socioeconomic resources in shaping education and employment transitions in England. *Longitudinal and Life Course Studies*, 8(1), 35–56. https://doi.org/10.14301/llcs.v8i1.404
- Sheehy-Skeffington, J. (2020). The effects of low socioeconomic status on decision-making processes. *Current Opinion in Psychology*, 33, 183–188. https://doi.org/10.1016/j.copsyc.2019.07.043
- Shifrer, D. (2019). The contributions of parental, academic, school, and peer factors to differences by socioeconomic status in adolescents' locus of control. Society and Mental Health, 9(1), 74–94. https://doi.org/10.1177/ 2156869318754321
- Singh-Manoux, A., Marmot, M. G., & Adler, N. E. (2005). Does subjective social status predict health and change in health status better than objective status? *Psychosomatic Medicine*, 67(6), 855–861. https://doi.org/10.1097/01.psy.0000188434.52941.a0
- Statistics Netherlands, CBS (2020). Migration background. CBS. https://www.cbs.nl/en-gb/about-us/innovation/project/cbs-experimenting-with-dot-maps/migration-background
- Statistics Netherlands, CBS (2022). Population; sex, age, generation and migration background, 1 January [filters: Age (15-20); Period (2019)]. CBS. https://opendata.cbs.nl/statline/#/CBS/en/dataset/37325eng/table?dl=6FAAF

- Stephens, N. M., Markus, H. R., & Phillips, L. T. (2014). Social class culture cycles: How three gateway contexts shape selves and fuel inequality. *Annual Review of Psychology*, 65(1), 611–634. https://doi.org/10.1146/annurev-psych-010213-115143
- Stevens, G. W. J. M., Buyukcan-Tetik, A., Maes, M., Weinberg, D., Vermeulen, S., Visser, K., & Finkenauer, C. (2022). Examining socioeconomic disparities in changes in adolescent mental health before and during different phases of the COVID-19 pandemic. Stress and Health, 39(1), 169–181. https://doi.org/10.1002/smi.3179
- Sullivan, S. A., Thompson, A., Kounali, D., Lewis, G., & Zammit, S. (2017). The longitudinal association between external locus of control, social cognition and adolescent psychopathology. Social Psychiatry and Psychiatric Epidemiology, 52(6), 643–655. https://doi.org/10.1007/s00127-017-1359-z
- **Taylor, S. E., & Brown, J. D.** (1988). Illusion and well-being: A social psychological perspective on mental health. *Psychological Bulletin*, 103(2), 193–210. https://doi.org/10.1037/0033-2909.103.2.193
- Torsheim, T., Cavallo, F., Levin, K. A., Schnohr, C., Mazur, J., Niclasen, B., Currie, C., & The FAS Development Study Group (2016). Psychometric validation of the revised Family Affluence Scale: A latent variable approach. *Child Indicators Research*, 9(3), 771–784. https://doi.org/10.1007/s12187-015-9339-x
- Twenge, J. M., & Campbell, W. K. (2002). Self-esteem and socioeconomic status: A meta-analytic review. *Personality and Social Psychology Review*, 6(1), 59–71. https://doi.org/10.1207/S15327957PSPR0601_3
- Vigo, D., Thornicroft, G., & Atun, R. (2016). Estimating the true global burden of mental illness. The Lancet Psychiatry, 3(2), 171–178. https://doi.org/10.1016/S2215-0366(15)00505-2
- Weinberg, D., Stevens, G. W. J. M., Duinhof, E. L., & Finkenauer, C. (2019). Adolescent socioeconomic status and mental health inequalities in the Netherlands, 2001-2017. *International Journal of Environmental Research and Public Health*, 16(19), 3605. https://doi.org/10.3390/ijerph16193605
- Wheaton, B. (1980). The sociogenesis of psychological disorder: An attributional theory. *Journal of Health and Social Behavior*, 21(2), 100–124. https://doi.org/10.2307/2136730
- Whitehead, M., Pennington, A., Orton, L., Nayak, S., Petticrew, M., Sowden, A., & White, M. (2016). How could differences in control over destiny lead to socio-economic inequalities in health? A synthesis of theories and pathways in the living environment. *Health & Place*, 39, 51–61. https://doi.org/10.1016/j.healthplace.2016.02.002
- Yan, W., Yang, K., Wang, Q., You, X., & Kong, F. (2020). Subjective family socioeconomic status and life satisfaction in Chinese adolescents: The mediating role of self-esteem and social support. Youth & Society, 53(7), 1–19. https://doi.org/10.1177/0044118X20941344
- Yeager, D. S., Dahl, R. E., & Dweck, C. S. (2018). Why interventions to influence adolescent behavior often fail but could succeed. *Perspectives* on *Psychological Science*, 13(1), 101–122. https://doi.org/10.1177/ 1745691617722620
- Yosso, T. J. (2005). Whose culture has capital? A critical race theory discussion of community cultural wealth. *Race Ethnicity and Education*, 8(1), 69–91. https://doi.org/10.1080/1361332052000341006
- Zou, R., Xu, X., Hong, X., & Yuan, J. (2020). Higher socioeconomic status predicts less risk of depression in adolescence: Serial mediating roles of social support and optimism. *Frontiers in Psychology*, 11, 1955. https://doi.org/10.3389/fpsyg.2020.01955