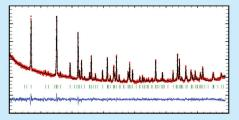
Powder Diffraction PDJ Journal of Materials Characterization





16th European Powder Diffraction Conference

1 - 4 July 2018 John McIntyre Conference Centre University of Edinburgh, Edinburgh, UK

BRIDGE



PRESS Volume 34 / Supplement 1 / September 2019





https://doi.org/10.1017/S088571561900068X Published online by Cambridge University Press

Powder Diffraction

An International Journal of Materials Characterization

CODEN: PODIE2 ISSN: 0885-7156

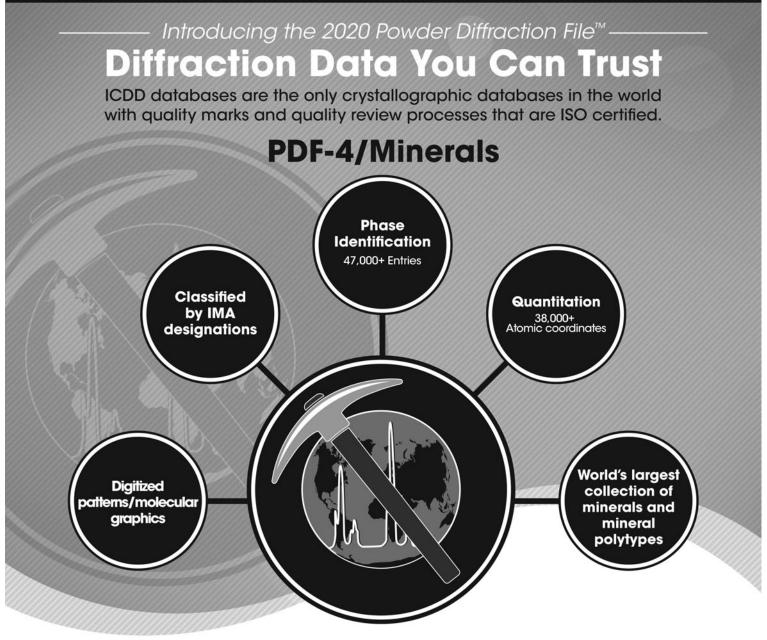
EDITORIAL

Michela Brunelli, Bob Cernik and	Proceedings of the 16th European powder diffraction conference	S 1
Paolo Scardi		

TECHNICAL ARTICLES

Anthony M. T. Bell and C. Michael B. Henderson	A study of possible extra-framework cation ordering in <i>Pbca</i> leucite structures with stoichiometry $RbCsX^{2+}Si_5O_{12}$ (<i>X</i> = Mg, Ni, Cd)	S2
T. Konya, Y. Shiramata and T. Nakamura	Operando XRD study of $LiMn_{1.5}Ni_{0.5}O_4$ high-voltage cathode under high-rate charge-discharge reaction	S 8
A. D. Ryanskaya, D. V. Kiseleva, O. P. Shilovsky and E. S. Shagalov	XRD study of the Permian fossil bone tissue	S14
P. Mikula, M. Vrana, J. Saroun, J. Stammers and V. Em	Dispersive double bent crystal monochromators $Si(111) + Si(311)$ and $Si(111) + Si(400)$ with a strongly asymmetric diffraction geometry of the analyzer for powder diffractometry	S18
Z. L. Dong and T. J. White	Crystal structure of calcium vanadate-phosphate fluoride	S23
E. Yu. Filatov, A. V. Zadesenets,S. V. Komogortsev, P. E. Plyusnin,A. A. Chepurov and S. V. Korenev	Study of $Co_x Pt_{1-x}$ nanoalloy formation mechanism via single-source precursors	S27
Robert Von Dreele	Protein refinement with GSAS-II	S32
Robert Von Dreele M. Bortolotti, L. Lutterotti, E. Borovin and D. Martorelli	Protein refinement with GSAS-II Combined XRD-XRF cluster analysis for automatic chemical and crystallographic surface mappings	S32 S36
M. Bortolotti, L. Lutterotti,	Combined XRD-XRF cluster analysis for automatic chemical and	
M. Bortolotti, L. Lutterotti, E. Borovin and D. Martorelli	Combined XRD-XRF cluster analysis for automatic chemical and crystallographic surface mappings Nanostructured kesterite (Cu_2ZnSnS_4) for applications in thermoelectric	S36
M. Bortolotti, L. Lutterotti,E. Borovin and D. MartorelliE. Isotta, N. M. Pugno and P. ScardiA. Zaraq, B. Orayech, J. M. Igartua	Combined XRD-XRF cluster analysis for automatic chemical and crystallographic surface mappings Nanostructured kesterite (Cu ₂ ZnSnS ₄) for applications in thermoelectric devices Synthesis, crystal structure, and vibrational studies of the monoclinically	S36 S42

INTERNATIONAL CENTRE FOR DIFFRACTION DATA



Standardized Data More Coverage All Data Sets Evaluated For Quality Reviewed, Edited and Corrected Prior To Publication Targeted For Material Identification and Characterization





www.icdd.com | marketing@icdd.com

ICDD, the ICDD logo and PDF are registered in the U.S. Patent and Trademark Office. Powder Diffraction File is a trademark of JCPDS – International Centre for Diffraction Data ©2019 JCPDS–International Centre for Diffraction Data – 08/19

Powder Diffraction

An International Journal of Materials Characterization

Editor-in-Chief

Camden Hubbard Applied Diffraction Services, U.S.A. camden.hubbard@me.com

Managing Editor

Nicole M. Ernst Boris International Centre for Diffraction Data, U.S.A. boris@icdd.com

Production Editor

Kayla Riddleberger Cambridge University Press, U.S.A. kriddleberger@cambridge.org

Editors for New Diffraction Data

Soorya Kabekkodu International Centre for Diffraction Data, U.S.A. kabekkodu@icdd.com

Stacy Gates-Rector International Centre for Diffraction Data, U.S.A. gates-rector@icdd.com

Associate Editor for New Diffraction Data

Frank J. Rotella Argonne National Laboratory (Retired), U.S.A. firotella1949@gmail.com

Editors

Xiaolong Chen Institute of Physics, Chinese Academy of Sciences, China xlchen@iphy.ac.cn

José Miguel Delgado Universidad de Los Andes, Venezuela migueld@ula.ve

Norberto Masciocchi Universitá dell'Insubria, Italy norberto.masciocchi@uninsubria.it

Editors for Crystallography Education

James Kaduk Poly Crystallography Inc., U.S.A. Kaduk@polycrystallography.com

Brian H. Toby Argonne National Laboratory, U.S.A. brian.toby@anl.gov

International Reports Editor

Winnie Wong-Ng National Institute of Standards and Technology, U.S.A. winnie.wong-ng@nist.gov

Calendar of Meetings and Workshops Editor Gang Wang

Gang Wang Institute of Physics, Chinese Academy of Sciences, China gangwang@iphy.ac.cn

The Advisory Board is served by the International Centre for Diffraction Data's Regional Co-Chairs and representatives from Cambridge University Press.

Advisory Board

Mark Rodriguez	Sandia National Labs, U.S.A
Takashi Ida	Nagoya Institute of Technology, Japan
Matteo Leoni	University of Trento, Italy
T.N. Guru Row	Indian Institute of Science, India
Vanessa Peterson	Australian Nuclear Science and Technology
	Organisation, Australia
Evgeny Antipov	Moscow State University, Russa
Xiaolong Chen	Chinese Academy of Sciences, People's
	Republic of China
Jose Miguel Delgado	University de Los Andes, Venezuela
Steve Hillier	The James Hutton Institute, Scotland, UK
Aaron Johnson	Cambridge University Press, U.S.A.

On the Cover: Images from John McIntyre Conference Centre University of Edinburgh, Edinburgh, UK.

Powder Diffraction is a journal of practical technique, publishing articles relating to the widest range of application—from materials analysis to epitactic growth of thin films and to the latest advances in software. Although practice will be emphasized, theory will not be neglected, especially as its discussion will relate to better understanding of technique.

Submit manuscripts online at http://mc.manuscriptcentral.com/pdj. See the instructions on submitting your manuscript linked on that page. The editors will consider all manuscripts received, but assume no responsibility regarding them. There is no publication charge.

Most proofs are handled via email at kriddleberger@cambridge.org. Please include the job number in all correspondence.

For advertising rates and schedules contact M.J. Mrvica Associates, 2 West Taunton Avenue, Berlin, NJ 08009; Phone: 856-768-9360; Fax: 856-753-0064; Email: mjmrvica@mrvica.com

Subscription Prices 2019

	Print & Online	Online
Individual (U.S. & Canada)	\$248	\$175
Individual (outside U.S. & Canada)	£192	£135
Student	N/A	\$38
Institutional or Library	\$496	\$300

Subscription rates to Eastern Hemisphere include air freight service.

Back-Number Prices. 2018 single copies: \$136.

Subscription, renewals, and address changes should be addressed to Subscription Fulfillment, *Powder Diffraction*, Cambridge University Press, One Liberty Plaza, 20th floor New York, NY 10006-1435 (for U.S.A., Canada, and Mexico); or Cambridge University Press, The Edinburgh Building, Shaftsbury Road, Cambridge, CB2 8RU, Cambridge, England (for UK and elsewhere). Allow at least six weeks advance notice. For address changes please send both old and new addresses and, if possible, include a mailing label from the wrapper of a recent issue.

Claims, Single Copy Replacement, Back Volumes, and Reprints: Missing issue requests will be honored only if received within six months of publication date (nine months for Australia and Asia). Single copies of a journal may be ordered and back volumes are available in print or microform. Individual subscribers please contact Subscription Fulfillment, *Powder Diffraction*, One Liberty Plaza, 20th floor New York, NY 10006-1435. Phone: 845-353-7500; Toll free: 800-872-7423; Fax: 845-353-4141. Email: subscriptions_newyork@cambridge.org.

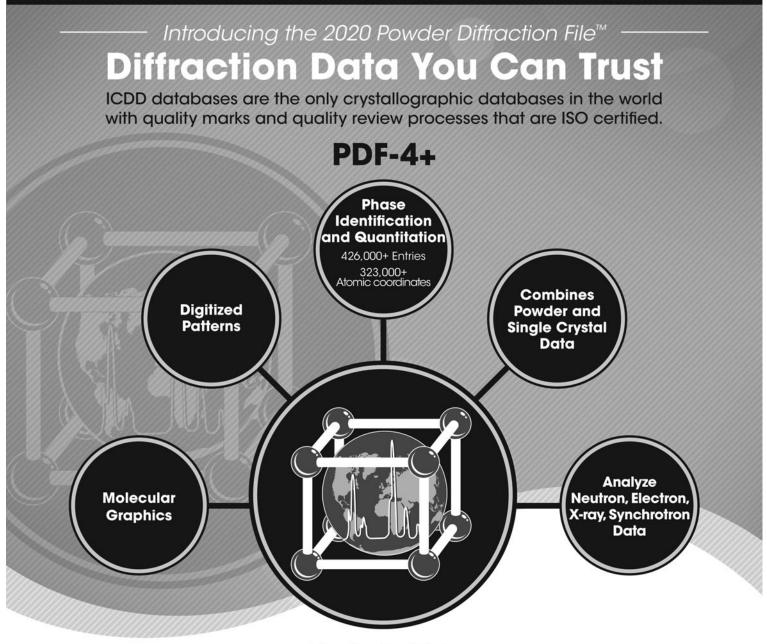
Powder Diffraction (ISSN: 0885-7156) is published quarterly (4X annually) by the JCPDS-International Centre for Diffraction Data through Cambridge University Press, One Liberty Plaza, 20th floor, New York, NY 10006. Periodicals postage rate paid at New York, NY, and at additional mailing offices. POSTMASTER: Send address changes in the USA, Canada, and Mexico to: Powder Diffraction, Cambridge University Press, Journals Fulfillment Department, One Liberty Plaza, 20th floor, New York, NY 10006. Send address changes elsewhere to Powder Diffraction, Cambridge University Press, Journals Fulfillment Department, UPH, Shaftesbury Road, Cambridge CB2 8BS, England.

Permission for Other Use: Permission is granted to quote from the journal with the customary acknowledgment of the source. To reprint a figure, table, or other excerpt requires the consent of one of the authors and notification to Cambridge University Press.

Requests for Permission: No part of this publication may be reproduced in any forms or by any means, electronic, photocopying, or otherwise, without permission in writing from Cambridge University Press. Policies, request forms, and contacts are available at: http://www.cambridge.org/about-us/rights-permissions/. Permission to copy (for users in the U.S.A.) is available from Copyright Clearance Center: http://www.copyright.com. Email: info@copyright.com.

Document Delivery and Online Availability: Abstracts of journal articles published by Cambridge University Press are available from Cambridge Core (https://www.cambridge.org/pdj).

Copyright © 2019 JCPDS- International Centre for Diffraction Data, 12 Campus Blvd., Newtown Square, PA 19073-3273, U.S.A. All rights reserved. www.icdd. com/products/journals.htm



Standardized Data More Coverage All Data Sets Evaluated For Quality Reviewed, Edited and Corrected Prior To Publication Targeted For Material Identification and Characterization



(F)
(B)
(in)
(in