RESEARCH ARTICLE



Public sector innovation outcome-driven sustainable development in Bangladesh: applying the dynamic autoregressive distributed lag simulations and Kernel-based regularised least square machine learning algorithm approaches

Md. Monirul Islam^{1,2*}^(b) and Mohammad Tareque³

¹Graduate School of Economics and Management (GSEM), Ural Federal University (UrFU), Yekaterinburg, Russian Federation, ²Governance and Public Policy (GPP), Bangladesh Institute of Governance and Management (BIGM), University of Dhaka (Affiliated), Dhaka 1207, Bangladesh Institute of Governance and Management (BIGM), University of Dhaka (Affiliated), Dhaka 1207, Bangladesh *Corresponding author. E-mails: monirul.islam@bigm.edu.bd, mdmonirul.islam@urfu.ru

(Received 13 December 2021; revised 10 October 2022; accepted 19 October 2022; first published online 12 December 2022)

Abstract

This research investigates the role of public sector innovation outcomes, e.g. trademark innovation, information and communication technology (ICT), renewable energy, and governance, in the sustainable development of Bangladesh during 1980–2019. Utilising the dynamic autoregressive distributed lag (DARDL) simulation approach, this study divulges a favourable long-term influencing profile of public sector innovation outcomes, i.e. trademark innovation, ICT, and renewable energy on sustainable development, while governance has a heterogeneous impact. Besides, the findings from the DARDL simulations area plots display 10% counterfactual shocks to the public sector innovation outcomes on sustainable development. Furthermore, the Kernel-based regularised least square machine learning algorithm approach used in the study examines the marginal effects of the public sector innovation outcomes on sustainable development for robust findings. Therefore, the policy suggestions are solely concerned with the public sector's adoption of more innovation dynamics through appropriate policy formulation.

Key words: Bangladesh; governance; ICT; public sector innovation outcome; renewable energy; trademark innovation

JEL Codes: C53; D73; O31; Q20; Q01

Introduction

Public sector innovation and innovation outcomes are crucial for improving the effectiveness of resource utilisation and public service quality and addressing

© The Author(s), 2022. Published by Cambridge University Press

socio-economic problems like population burden, traffic jams, climate change, and income inequality (Torfing and Ansell 2017). Innovation grows from a small incremental development (Bugge and Bloch 2016; Fuglsang 2010) to a transformative pattern to change and supplant the process or services (Osborne and Brown 2011). It is a novel, improved or transformed product or process (or a combination thereof) made available to potential users (Eurostat 2018). This transformative innovation in the public sector leads to sustainable development, encompassing the optimal use of resources to meet society's current needs without compromising futuristic essentials (Güney 2019). Even sustainable development goals (SDGs) require a vibrant public service for their (goals) fruitful implementation. Moreover, the 231 indicators of SDGs mandate the provision of public goods and services or the enactment of public sector policies that rely on the capacity of the public sector to manage, facilitate, and directly serve. Therefore, public sector innovation and its future-oriented mindset can improve its outcomes to achieve sustainable development or SDGs (UNDP 2020).

In the global age, the public sector's most significant innovation is to adopt and exploit information and communication technology (ICT) for delivering faster service and applying the ICT approach to the economic, business, and management sectors. Converging trademark applications with company/business operations has become critical in advancing a country's governmental innovation pursuits (Seip et al. 2018). Notably, mobile or web-based app development for accelerating business activities is also instrumental in ICT innovation emanating from public policy inventiveness. In this regard, recent scholarly investigations attempt to discover how the public sector utilises ICT innovations to handle the socio-technical hurdles (Goh and Arenas 2020). Their findings commonly establish that diverse public sector bodies at the country level adopt state-of-the-art IT innovations to accelerate productivity and cross-sectional cooperation and deliver individualistic e-services for respective organisations and people (Benbunan-Fich et al. 2020).

The outcome of public sector innovation depends on the policy decisions of the government's relevant ministries and agencies they implement for public goods (Hollanders et al. 2013). In this case, "push, nurture, and facilitate" are the three types of global innovation schemes that come into force within the public policy framework of the government. More specifically, the public sector's spending on clean or green energy innovation is recently required to protect the natural environment for sustainable development. In this regard, the public sector takes the initiative to widen international cooperation for energy innovation (e.g. renewable energy generation and electrification expansion) in developing renovated and modern energy systems for sustainable development (IRENA 2018).

The public sector innovation strategies, policies, and their implementations largely depend on governance parameters as this issue exerts a significant influence on the operation of innovation outcomes of the public sector. Although the public sector (itself) is the regulatory authority to handle the governance phenomenon, this sector suffers from detrimental effects due to its poor institutional mechanism and quality. Thus, governance issues, including people's voice, governmental accountability, stable political atmosphere, effective government, the rule of law, regulatory quality, and corruption, constrain the innovation agenda of the public sector (Poniatowicz et al. 2020). More importantly, the genesis of the UN's SDGs is mainly

the outcome of the modernisation of innovation governance to handle the intricacy of technology usage concerning its security, integrity, and standards that the current governance systems strive to address (WEF 2019). But sometimes, the stream of modernisation movement renders challenges for contemporary governance, mainly its regulatory functions. Besides, the governance matter also faces difficulty keeping up with the expediting flow of innovations. Overall, public sector regulations often become a hurdle to the commercialisation of positive thinking in supporting the proper application of innovative technologies (Soeteman-Hernández et al. 2021).

As a newly graduated developing country in South Asia, Bangladesh's public sector is more prone to adopting an innovative approach for its (public sector) internal expedition and external outcome to continue the impressive growth trajectory. As a result, this economy has witnessed a more than 6% growth rate over the previous decade (Islam et al. 2021; Islam and Islam 2021b). As part of the public sector innovation outcome, Bangladesh adopted a medium-term budget framework for sustainable resource utilisation and financial accountability, mobile financial services and e-commerce for proper market function, online trademark application mechanisms for magnetising businesses and entrepreneurship and digitisation process in the manufacturing sector for promoting international trade (Abrar, 2020). Thus, these innovation schemes accelerate technology diffusion for easier and faster services. Recently, public sector innovation in this country has strengthened renewable energy use for environmental safety (Alińska et al. 2018). For example, Bangladesh started 42 renewable energy projects under relevant public agencies. Notably, this economy has successfully implemented the solar home system (SHS) approach across its different parts (Hossain 2018). Finally, Bangladesh's GOV indicators - corruption, the rule of law, bureaucratic quality - depending on the public sector's performance (Arundel et al. 2019; Torfing and Ansell 2017) have become instrumental in keeping pace in economic as well as sustainable development.

This research examines how the public sector innovation outcomes, including trademark innovation, ICT development, renewable energy and governance, promote sustainable development in Bangladesh using time series data from 1980 to 2019. To this end, this study uses the dynamic autoregressive distributed lag (DARDL) simulation approach (Jordan and Philips 2018) to investigate the co-integrating relationship among the variables with the counterfactual shocks to independent variables and their (shocks) impacts on the dependent variable. Besides, this research also attempts to uncover the pointwise marginal effects of the independent variables on the dependent variable using the Kernel-based regularised least square (KRLS) machine learning algorithm approach (Hainmueller and Hazlett 2014) for robust findings in the context of Bangladesh.

The contribution of this study to the existing literature is manifold. *First*, this study utilises the adjusted net savings as a percentage of gross national income (GNI) as the proxy of sustainable development motivated by Güney (2019), who stated that adjusted net savings are free from inequality deviated from the conventional GDP growth. Furthermore, Stiglitz (2015) developed the rising tide hypothesis that corroborates this inequality phenomenon in traditional income growth. From this point of view, this is the first study that includes the adjusted net savings proxied by sustainable development to explore this development factor's response to

the public sector innovation outcomes in the context of Bangladesh. Moreover, this study highlights economic parameters' (adjusted net savings) sustainability essence promoted by the public sector's innovation outcomes, including trademark innovation, renewable energy, ICT, and GOV, which is a fresh insight into the prevailing pieces of the sustainability literature. Second, deviating from the previous studies, this research considers trademark innovation, ICT, renewable energy and GOV factors as the public sector innovation outcomes that have a significant role in fostering sustainable development. Third, this study also regards the GOV phenomenon as the outcome of the public sector that influences sustainable development, which is also scanty in the existing works of literature. Fourth, from the methodological standpoint, this study utilises the DARDL simulation approach to check the short-run and long-run relationships between public sector innovation outcomes and sustainable development. Our analysis also employs the DARDL-based counterfactual shock to the public sector innovation outcomes (independent variables) and their effects on sustainable development (dependent variable). More importantly, this research uses the KRLS machine learning algorithm to detect the pointwise marginal impacts of the public sector innovation outcomes on sustainable development in Bangladesh. Earlier studies hardly utilised these two robust econometric techniques together for the same purpose. Finally, this is the maiden study in the case of Bangladesh to investigate the dynamic association between public sector innovation outcomes and sustainable development using a quantified model approach from 1980 to 2019.

The findings from the up-to-date methodological techniques establish the significantly positive role of the public sector innovation outcomes, including trademark innovation, ICT and renewable energy, in sustainable development. At the same time, GOV encounters a heterogeneous impact on this development phenomenon. Therefore, this study's findings can shed light on the policymaking domain of Bangladesh concerning the performance of the public sector in the country's journey to sustainable development. Moreover, these findings can also help Bangladesh's policymakers to formulate pragmatic policies to materialise the SDGs by 2030 by strengthening the innovation-stimulating dynamism of the public sector.

Review of literature

Public sector innovation is reflected in a country's development trajectory through its outcomes. As a public sector innovation outcome, trademark innovation promotes economic development by creating a brand value of the commodity that allures consumers to purchase. Usually, consumers' query about the trademark is closely associated with "who made this product" (Kiser 2017). Trademark-laden goodwill spurs both production growth and environmental sustainability or sustainable development. Chon (2018) argued that trademark goodwill is a key to establishing an interactive public function and plays a crucial role as public goods for crossborder trade of environmentally sustainable goods and services. Moreover, trademarks or brand values determine the distinguished entity of goods and services in the business process (Greer 1979).

In the age of digitisation, the trademark has rapidly been an essential element for businesses to determine brand and reputation. It increases the asset value to the customers and tourists, enhancing income, and economic growth (Landes and Posner 1987). Moulin and Boniface (2001) and Stathopoulou et al. (2004) found that cultural tourism and the trademark potential for capitalisation stimulate rural innovation development. In the context of Romania, Stefan et al. (2021) found a significant contribution of trademark potential and cultural tourism that accelerate innovative local hub progress. Besides, some researchers, such as Khan et al. (2019); Dechezleprêtre et al. (2019); Burchart-Korol et al. (2016); Jordaan et al. (2017), and Lee and Min (2015), considered trademark as the technology innovation to investigate its role in the sustainable environment or environmental quality in developing countries. These researchers found a negative effect of technology innovation (trademark) on carbon emissions; hence, the trademark helps reduce environmental degradation to keep up environmental sustainability or sustainable development. Khan et al. (2019) and Islam et al. (2021a) also explored trademark innovation's significantly positive influence on sustainable environment or development in Pakistan and Bangladesh, respectively.

The significant innovation outcome of the public sector is highly concerned with the employment of ICT in the social, economic, business, and management sectors. The view of ICT concerning sustainable development has a three-pillar approach, including "ICT impacts; the claim of human, social, and ecological compatibility of ICT and the plain use of ICT for development" (Hilty and Hercheui 2010). Suryawanshi and Narkhede (2015) studied how green ICT use impacts the sustainable education system and found some obstacles to utilising green ICT that require policymakers' intervention. Utilising the generalised method of moment, Latif et al. (2017) analysed the role of ICT in the sustainable development of South Asian economies during 2005–2015. The study output identified the favourable contribution of ICT to spur environmentally sustainable development in this region.

The study by Kendall & Dearden (2020) adopted an approach to co-design ICT for sustainable development, meaning resilience, adaptability, and autonomy. Then, this study also drew an ongoing participatory project to narrate how co-design projects can be outlined in addition to political preferences to stimulate sustainable development. Paul and Uhomoibhi (2012) examined the possible benefits of solar power generation for ICT for attaining sustainable development in emerging countries. The study findings explored a potential challenge in using ICT for solar-based energy generation schemes. This is because of the lack of qualified solar technicians and people's knowledge about solar power plant implementation in these emerging countries. Kostoska and Kocarev (2019) developed a novel ICT framework of three modules, including data, sustainability, and GOV modules, to quest for these modules' impacts on sustainable development. The study results found that this framework recognises long and short-run SDGs and permits horizontal and vertical connections among stakeholders and their roles in the ruling structures executed at functional, joint, and constitutional levels. Using the dataset of 80 countries and a Seemingly Unrelated Regression Estimation method, Jayaprakash and Pillai (2021) attempted to explore the nexus between ICT and the three dimensions of sustainable development. The mediation analysis-based findings depict that ICT exerts a significantly positive influence on the sustainable development of these countries.

Public sector organisations meet up diverse needs by innovatively providing services. The innovative approach to the public sector harnesses renewable energy resources to provide cleaner, affordable, and more factual technology to the people so that countries can avoid fossil fuels and the energy crisis. Besides, the innovation strategy of a government can ultimately save the country from environmental decay caused by soil and coal depletions (Agolla and Lill 2013; Juma and Yee-Cheong 2005). So, renewable energy for ecological sustainability – a significant criterion of sustainable development – has become a powerful instrument of the public sector innovation agenda.

Some qualitative studies, including Bugaje (2006) on Africa, Comakli et al. (2008) on Turkey, Sathaye et al. (2011) and Mondol and Koumpetsos (2013) on Greece, Ahmed et al. (2014) on Bangladesh, Buonocore et al. (2019), Lee (2019), and Østergaard et al. (2020) on different developing and developed countries, investigated the influence of renewable energy sources on sustainable development. The most recent study by Gunnarsdóttir et al. (2020) explored 57 indicators of sustainable energy development for different economies. From the quantitative perspective, Güney (2019) aggregately employed renewable energy, nonrenewable energy and sustainable development variables to investigate the effects of renewable and nonrenewable energies on sustainable development in the context of 73 developing and 40 advanced countries from 1990 to 2014. This study found a significantly positive influence of renewable and nonrenewable energies on sustainable development in development in development in development in the context of renewable and nonrenewable energies on sustainable development in the context of 73 development influence of renewable and nonrenewable energies on sustainable development in the context of 73 development influence of renewable and nonrenewable energies on sustainable development in the context of 73 development influence of renewable and nonrenewable energies on sustainable development in the context of 73 development influence of renewable and nonrenewable energies on sustainable development in the context of 73 development in development influence of renewable and nonrenewable energies on sustainable development in development in development in the context of 73 development in dev

Generally, GOV seems to be an outer phenomenon deviating from the spectrum of the public sector. However, in another way, this is the capacity of the public sector (government) to frame and implement rules and provide delivery services, whether the government is democratic or not (Fukuyama, 2013; Islam, 2019). Even the GOV mechanism of the public sector plays a pivotal role in resource mobilisation and utilisation, the critical prerequisites of sustainable development. It also underscores that the resource management process depends on the performance of authorised public institutions charged with implementing policies under their jurisdictional and cultural structures (Canh et al., 2019). Hostile administrators or weak institutional frameworks are often responsible for shifting from productive to unproductive resources through rent-seeking practices (Iqbal and Daly, 2014).

The role of GOV in the sustainable development of diverse economies is investigated by many researchers from theoretical perspectives (Jordan, 2008; Kemp et al., 2005; Mc Lennan and Ngoma, 2004; Meadowcroft, 2007; Monkelbaan, 2019; van Zeijl-Rozema et al., 2008). Specifically, Mombeuil (2020) scrutinised the influence of GOV mechanism as institutional quality on UN SDGs in various countries and found its (GOV) mixed effects. Van Zanten and Van Tulder (2021) performed a systematic review of 876 studies that appeared in different journals from 2005 to 2019 to examine the relationship between individual economic performance, sustainable development, and SDGs. This systematic review mainly depicts that research on industrial, agricultural, and manufacturing activities is found to have adverse effects on environmental sustainability. In contrast, studies on servicerelated activities underscore social and economic contributions. Most economic functions are assumed to positively affect innovation (SDG 9), infrastructure, and industrialisation. Abhayawansa et al. (2021) aimed to construct a theory concerning the national government's role in creating value for society and the economy by adopting the approach to the UN's SDGs in the context of Australia. The study findings divulged the significance of openness and the participation of stakeholders in the public sector's accountability mechanism. They emphasised involving all segments of society, including civil society, businesses, and investors, in developing critical coordination with the office of the Prime Minister and Cabinet.

The literature above underscores that public sector innovation outcomes, such as trademark innovation, ICT, renewable energy, and GOV, significantly influence sustainable development. However, previous researchers separately utilised all these outcomes of public sector innovation in their studies and hardly considered these phenomena as the outcome of the public sector. In addition, no previous research considered the GOV phenomenon as a public sector innovation. Thus, our study deviates from the earlier studies in adding value to the existing works of the policy-relevant literature.

Theoretical and empirical methods

Theoretical underpinning

The theoretical background of this study encompasses the public sector innovation process and the hypothesised association between public sector innovation outcomes, i.e. trademark innovation, renewable energy consumption, ICT and GOV, and sustainable development.

Public sector innovation process

Innovation is generally an assumption of a novel idea and product associated with the outcome of an organisation or entity. Innovation shows a better circumstance than an organisation's previous processes or products. Besides, it also means a substantial change in the activities and outputs of an institution compared to earlier arrangements. Moreover, the Oslo Manual's conceptualisation of public sector innovation includes the whole array of innovations covering a wide-ranging scenario of outcomes (Arundel et al. 2019).

Public sector innovation is of three principles: process, support, and outcome. An innovation process is an approach to innovation in development; innovation support is the measures taken by an organisation to sustain its innovativeness or produce effects; and innovation *outcome* is an actual attempt to provide the goods and service productions (Nählinder and Eriksson 2019). In terms of the innovation process, support, and outcome, GOV becomes a catalyst for succeeding public sector's goals. However, on the other hand, GOV is also the outcome of public sector innovation. In this regard, Briggs (2007) opined that GOV in the public sector means "the set of responsibilities, practices, policies, and procedures, exercised by an agency's executive, to provide strategic direction, ensure objectives achieved, manage risks, and use resources responsibly and with accountability." Moreover, public sector innovation is a developmental spectrum of goods and services delivery, considering GOV issues in its (public sector) entire innovation process, support, and outcome that promotes sustainable development. Hence, the public sector innovation-led sustainable development (Figure 1) sketched out is as follows:

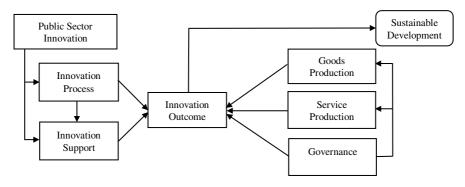


Figure 1. Public sector innovation-driven sustainable development. *Sources:* Author's modified framework emanated from the ideas of Briggs (2007); Nählinder and Eriksson (2019) and Arundel et al. (2019).

Public sector innovation's value addition or omission relates to this sector's outcome metrics. More specifically, the value added is determined by changes in the production process or the potential (subjective and objective) of services provided by this sector in its intervention area. Moreover, users consider the public sector innovation outcome vibrant while observing "simpler administrative processes, faster delivery of services, improved user experience or access to information and products, and improvements to service quality" (Arundeld et al. 2019).

Hypothesised relationship between public sector innovation outcomes and sustainable development

The public sector innovation-driven sustainable development is an outcome of the bundle of phenomenal interaction. This interface mainly depends on the public sector's pushing capacity to deal with the country's business model, making them service-oriented to serve the people's interests. Specifically, the public policy mechanism helps develop a commercial practice in which entrepreneurs provide people with quality products, thereby creating brand value or trademarks of the respective business firms. In this aspect, Kiser (2017) opined that trademark innovation elevates economic expansion by creating a brand value for the goods, influencing consumers' buying intentions. Besides, the firms that produce organic or ecologically sustainable goods help achieve their brand image to the customers. Conscious consumers' inclination to purchase environment-friendly goods is the product of the public sector's interaction process with the public through propagation and regulations. This public policy procedure promotes cross-border trade of environmentally sustainable goods and services. The entity of goods and services and their proliferation mostly rely on the trademark they achieve in their business operation (Chon 2018; Greer 1979). Thus, we formulate our hypothesis as follows:

H1: Trademark innovation promotes sustainable development.

In recent years, ICT has heightened human development in all spheres of life. The three-pillar approach to ICT concerning development includes human, social, and ecological compatibility of ICT that comprehensively accelerates the way to sustainable development (Hilty and Hercheui 2010). The central ICT management process for societal development is public policy-oriented, which helps facilitate private entrepreneurs and other ICT users from the centre to grassroots levels. Private firms and other enterprises enjoy the fruits of ICT due to public policy decisionrelated results. However, even green ICT adoption for native and foreign companies depends on the respective governments' policies (Suryawanshi and Narkhede 2015). Besides, governmental ICT usage makes the sustainable development process resilient, adaptive and autonomous within a state's co-benefitting framework where government and the public are the key participants in the developmental process (Kendall and Dearden, 2020). Therefore, we develop the following hypothesis:

H2: ICT innovation promotes sustainable development.

Recently, the sustainability paradigm-laden economic development banks on the renewables or renewable energy usage and proliferation in an economy. The innovative governmental method harnesses renewable energy resources to provide people with cleaner, more accessible, and more authentic technology, avoiding the need for fossil fuels and the energy crisis. Renewable energy-centred technology deployment in the country's production method spurs sustainable economic development by reducing emissions and climate vulnerability (Islam et al. 2022). Besides, the public sector's budgeting for renewable technology purchases and project instalments can ease environmental hazards caused mainly by soil and coal depletion (Agolla and Lill 2013; Juma and Yee-Cheong 2005). As a result, renewable energy employment for environmental and economic sustainability has risen to the top of the government's innovation agenda. Hence, our hypothesis includes the following:

H3: Renewable energy innovation promotes sustainable development.

In terms of cooperation and connectivity, GOV is of three meanings: a) "international cooperation through nonsovereign bodies outside the state system," b) "GOV as a synonym for public administration, that is, effective implementation of state policy," and c) "the regulation of social behaviour through networks and other nonhierarchical mechanisms" (Fukuyama 2016). In practice, whether the state is democratic or not depends on the ability of the public sector (government) to enforce regulations for proper service delivery (Fukuyama, 2013; Islam, 2019). The GOV mechanism of the public sector promotes the resource mobilisation process for sustainable development. The public sector's regulatory quality helps determine the policies for sustainable resource distribution (Canh et al. 2019). The potent GOV connectivity addresses inequalities in resource distribution and externalities or transaction costs to promote sustainable growth (Iqbal and Daly 2014). Thus, we formulate the following hypothesis:

H4: GOV promotes sustainable development.

Based on our above four hypotheses, we can develop a hypothesised model to be tested under robust econometric methods as follows:

The abovementioned hypothesised paradigm is suitable for the current setting of Bangladesh. Despite geopolitical and environmental concerns, Bangladesh made significant progress towards the MDGs (Datta and Rabbany 2016). Bangladesh, like other countries, accepted the SDGs. According to the SDG Index, Bangladesh is better positioned than other South Asian nations (Sachs et al. 2021). The lack of transformation and internalisation in business emerges at the implementation level under the SDGs framework. However, in the case of the trademarks of goods and services, this country has brought about significant improvement in the "upstream" than in the "downstream" business cycle (Khatun et al. 2020). The critical encumbrance for Bangladesh's public sector is to deal with natural disasters and climate change with supportive and effective GOV. Instead of it, Bangladesh's performance is satisfactory so that different global forums appreciate Bangladesh's climate adaptation and resilience approaches (Rahman 2021). The SDG-12 surpasses anticipations in terms of waste and emissions per capita (Sachs et al. 2021). Renewable energy production and consumption rates rise from rural to urban areas. Besides, Bangladesh's ICT and digitisation processes appear to escalate in many innovative projects undertaken by governments. Few studies identified bureaucratic complexities in attaining the SDGs, including corruption, partisanship, polarisation, inefficiency, and dominant conduct (Khatun et al. 2020; Sarker et al. 2017). Therefore, resource mobilisation will be affected by weak institutional capacity, inadequate GOV, and policy incoherence (Sabbih 2018). Overall, empirical evaluation of institutional attempts to achieve SDG targets has become essential.

Data specifications

This study considers adjusted net savings as the % of GNI (World Bank 2022) proxy for sustainable development (dependent variable). According to the rising tide hypothesis, traditional GDP growth creates inequality by favouring wealthy people (Stiglitz 2015). In contrast, adjusted net savings are free of inequality, making it a reasonable measure of long-term sustainability. Besides, the World Bank (1998) described adjusted net savings as a "comprehensive measure of a country's saving rate after accounting for investments in human capital, depreciation of produced assets, and depletion and degradation of the environment." Significantly, consumption expenditures related to education, research, and health care facilitate human capital development. Therefore, these expenditures can also be called investments (Arrow et al., 2004; Bolt et al., 2002; Hamilton and Clemens, 1999). Therefore, their inclusion is essential for a full-fledged composition of adjusted net savings and, thus, sustainable development.

Some other environmental reasons exist behind considering adjusted net savings as the sustainability parameter. The *first* is to calculate the cost of global warming. Here, supposing that the average social cost of one ton of carbon is USA\$30, estimations of the social cost of carbon dioxide emissions are produced and subtracted from national savings. The *second* is to examine the consequences of the local environmental cataclysm. *Third*, the World Bank assesses the health losses from urban air pollution (particulate emissions) and deduces these from national savings. *Finally*, the fourth modification of the adjusted net savings echoes the investment recovery or the investment in the economy's productive base, which is connected with environmental factors. In this consideration, the energy sources, minerals, and net forest residuals used for production are not part of the net national savings. In this way, the relevant sources' rents are calculated and subtracted. Therefore, the environmental and social damages of CO_2 emissions are also included in the rectified net savings (Güney 2019). Therefore, adjusted net savings are a better measure of sustainable development than GDP.

The public sector innovation outcomes are the independent variables, including trademark innovation, ICT, renewable energy consumption, and GOV. Specifically, trademark innovation is the number of patent applications dropped by residential and nonresidential citizens to the national office of Bangladesh. These are also called international patent applications filed by a national patent office or through the Patent Cooperation Treaty method for sole rights to a creation – an outcome or procedure that delivers a new technological resolution to a problem. A patent secures an innovation for the patent proprietor for 20 years (World Bank 2022).

ICT comprises Bangladesh's Internet, fixed land phone users, and mobile phone subscriptions. Individuals who have utilised the Internet in the last three months (from any location) are considered Internet users. In addition, we regard the % of users who have access to the computer, mobile phones, personal digital assistants, gaming machines, or digital television, among other Internet devices. The fixed land phone/telephone subscriptions refer to the total number of active analogue fixed telephone lines, voice-over-IP subscriptions, fixed wireless local loop subscriptions, integrated services digital networks (ISDN) voice-channel equivalents, and fixed public payphones. Subscriptions to a public mobile telephone service that uses cellular technology to give access to the public switched telephone network (PSTN) are known as mobile cellular telephone subscriptions. The number of postpaid subscriptions and active prepaid accounts are included in this manifestation (i.e. those used during the last three months). This study transforms these ICT components into a single variable using the principal component analysis (PCA) for estimation. In addition, renewable energy consumption denotes the renewable energy share in Bangladesh's total final energy usage.

Finally, the governance (GOV) indicator consists of 12 indicators of the international country risk guide, including "government stability (0–12), socio-economic conditions (0–12), investment profile (0–12), internal conflict (0–12), external conflict 0–12), corruption (0–6), military in politics (0–6), religious tensions (0–6), law and order (0–6), ethnic tensions (0–6), democratic accountability (0–6), and Bureaucratic Quality (0–4)" (PRS Group, 2019). This study devises all these indexes as single variables using the PCA technique. The detailed information on variables and their measures is displayed in Table 1.

All the data except for GOV are taken in natural logarithmic form for empirical analysis. The more negative PCA computed values of GOV do not require transmuting it into the form of a natural logarithm. The dataset ranges from 1980 to 2018 due to its availability.

Empirical model

Based on empirical evidence and our core hypothesis, this study utilises sustainable development as the dependent variable, and the public sector innovation outcomes

| Variable | Description of Variables | Measurement | Source |
|----------|--|---|---------------------|
| | | | |
| Depende | nt variable | | |
| LnSD | Sustainable Development | Adjusted net savings as % of gross national income (GNI) | World Bank, 2020 |
| Independ | dent variables | | |
| LnINV | Trademark Innovation | Total applications of trademark | |
| LnICT | Information and Communication Technology | Individuals using the Internet (% of population), fixed telephone subscriptions (per 100 people), and mobile cellular subscriptions (per 100 people), which are transmuted into a single variable using the principal component analysis (PCA) technique. | |
| LnREN | Renewable Energy | Renewable energy consumption (% of total final energy consumption) | |
| GOV | Governance | The international country risk guide (ICRG) index encompasses 12 indicators that are transformed into a single variable, i.e. GOV using the PCA. | PRS Group, 2019 |

Table 1. Descriptions of variables

Note: Ln denotes the natural logarithm.

are the independent variables. The initial empirical model developed to notice the influence of the public sector innovation outcomes on sustainable development is delineated as follows:

$$SD = f(TDK, ICT, REN, GOV)$$
 (1)

where SD is sustainable development; TDK is trademark innovation; ICT is information and communication technology; REN is renewable energy consumption, and GOV is governance.

Empirical procedure

The empirical procedure of this study includes the details of the pre-estimation technique, the ARDL and DARDL-based co-integration procedures, and the KRLS-based machine learning algorithm approach.

Pre-estimation technique

It is substantial to choose suitable methods for the study's model and execute several pretests to make estimation consistent and authentic for policy implications. Therefore, as the necessary pretest technique, this study implements two unit root tests – ADF (Augmented Dickey–Fuller) and PP (Phillips–Perron) to check whether the data belongs to the stationarity problem.

ARDL co-integration test using bounds testing procedure

1

Confirming co-integrating association among the variables requires the ARDLbased bounds test. The measured *F*-statistic value at the 5% significance level assures the long-term co-integrating association between the variables. On the other hand, the calculated *F*-statistic value above the critical value of the upper bound ascertains the null hypothesis of no co-integrating linkage among the variables (Pesaran, Shin, and Smith 2001). Now, we can write the following equation:

$$H_0 = \varphi_1 = \varphi_2 = \varphi_3 = \varphi_4 = \varphi_5 = 0$$

$$H_1 = \varphi_1 \neq \varphi_2 \neq \varphi_3 \neq \varphi_4 \neq \varphi_5 \neq 0$$

The bound testing equation for Model 1 and Model 2 can be specified in the following way:

$$\Delta LnSD_t = \alpha_0 + \varphi_1 LnSD_{t-i} + \varphi_2 LnTDK_{t-i} + \varphi_3 LnICT_{t-i} + \varphi_4 LnREN_{t-i}$$
$$+ \varphi_5 GOV_{t-i} + \varphi_6 + \sum_{i=1}^r \beta_1 LnINV_{t-i} + \sum_{i=1}^r \beta_2 LnICT_{t-i}$$
$$+ \sum_{i=1}^r \beta_3 LnREN_{t-i} + \sum_{i=1}^r \beta_4 GOV_{t-i} + \varepsilon_t$$
(2)

where Δ marks out the change instrument; t - i shows the optimal lag choosing criteria that is Akaike information criterion (AIC) and Schwarz criterion (SIC)based. The instruments $\varphi_1 - \varphi_5$ and $\beta_1 - \beta_4$ are computed. The co-integrating connection among the variables is a precondition for performing the ARDL procedure for exploring the variables' short- and long-run coefficients.

ARDL procedure for co-integrated regression

The ARDL (autoregressive distributed lag) procedure is adopted for co-integrating analysis. In comparison with previous co-integration approaches, such as Engle and Granger (Engle and Granger 1987), Johansen (Johansen 1988), and Johansen and Juselius (Johansen and Juselius, 1990), the ARDL co-integration approach has several significant advantages. First, we can utilise the ARDL approach to cointegration whether the regressors' integrating order is I(0) or I(1), e.g. mixed order (Pesaran et al. 2001). This statement implies that this technique avoids classifying variables into I(0) or I(1) and eliminates the unit root as a pretesting prerequisite. Second, the Johansen co-integration procedure requires large-scale data for estimation validity. At the same time, the ARDL technique provides a more robust and statistically significant output for determining the co-integration relationship in a small sample size. Third, the ARDL approach allows variables' varied lag lengths for optimality validation, which is barely possible with traditional co-integration methods. Fourth, the ARDL approach requires a single-pared form equation, whereas conventional co-integration procedures estimate long-run relationships using system equations. Finally, this technique shows the dynamic linkage between variables for shorter and longer periods deviated from the previous regression procedures. For long-run estimation, the ARDL bounds test equation is written as follows:

$$LnSD_{t} = \varphi_{0} + \sum_{i=1}^{h} \sigma_{1}LnTDK_{t-i} + \sum_{i=1}^{h} \sigma_{2}LnICT_{t-i} + \sum_{i=1}^{h} \sigma_{3}LnREN_{t-i}$$
$$+ \sum_{i=1}^{h} \sigma_{4}GOV_{t-i} + \varepsilon_{t}$$
(3)

The long-term connection among the variables is determined by these instruments of $\sigma_1 - \sigma_6$ mentioned in the above equation. The following shows the error correction model:

$$LnSD_{t} = \varphi_{0} + \sum_{i=1}^{h} \sigma_{1}LnTDK_{t-i} + \sum_{i=1}^{h} \sigma_{2}LnICT_{t-i} + \sum_{i=1}^{h} \sigma_{3}LnREN_{t-i}$$
$$+ \sum_{i=1}^{h} \sigma_{4}GOV_{t-i} + \gamma ECT_{t-i} + \varepsilon_{t}$$
(4)

The short-run connection among the variables is denoted by these instruments of $\varphi_1 - \varphi_4$ mentioned in above equation. ECT means the error correction term that illustrates adjustment speed from shorter-period disability to longer-term stability.

The postestimation tests are the Breusch–Godfrey Lagrange multiplier (LM) test, Breusch–Pagan–Godfrey: ARCH test, and Ramsey RESET test used for checking autocorrelation issue, heteroscedasticity issue and fitted values' nonlinear combination issue, respectively. In addition, the CUSUM and CUSUM square tests are employed to analyse whether the investigated model is stable.

The DARDL simulation approach

Avoiding some drawbacks of the traditional ARDL procedure, Jordan and Philips (2018) coined a novel estimation technique – the DARDL simulation approach. Apart from the existing ARDL model, this technique can be utilised to calculate, simulate, and sketch out graphs and area plots, representing the positive and negative shocks to the regressors that impact the dependent variable if *ceteris paribus*. The mixed order of integration among the variables is maintained while applying the DARDL simulation procedure. The error correction terms (ECT) for the DARDL bounds test can be specified as follows:

$$\Delta (LnSD)_{t} = \varphi_{0} + \theta_{0}LnSD_{t-1} + \beta_{1}\Delta LnTDK_{t} + \theta_{1}LnTDK_{t-1} + \beta_{2}\Delta LnICT_{t} + \theta_{2}LnICT_{t-1} + \beta_{3}\Delta LnREN_{t} + \theta_{3}LnREN_{t-1} + \beta_{4}\Delta GOV_{t} + \theta_{4}GOV_{t-1} + \gamma ECT_{t-i} + \varepsilon_{t}$$
(5)

In estimating the error correction mechanism in the DARDL model, the 5,000 vectors for simulations are applied for checking multivariate normal distributions among the variables.

KRLS machine learning algorithm approach

This research executes the Kernel-based ordinary least squares (KRLS) machine learning algorithm technique to graphically represent the marginal effect of the

| Statistics | SD | TDK | ICT | REN | GOV |
|------------|---------|--------|---------|--------|---------|
| Mean | 2.8378 | 8.4758 | 0.6784 | 4.0284 | -0.4403 |
| Median | 2.9410 | 8.5922 | -0.6658 | 4.0857 | 0.4823 |
| Maximum | 3.3680 | 9.4796 | 4.6106 | 4.4873 | 2.4445 |
| Minimum | -1.2392 | 7.0396 | -2.0438 | 3.4538 | -3.8387 |
| Std. Dev. | 0.7243 | 0.7657 | 2.6295 | 0.3189 | 1.9869 |

Table 2. Summary statistics of dataset

Note: SD = Sustainable development; TDK = Trademark innovation; ICT = Information and communication technology; REN = Renewable energy; and GOV = Governance.

predictors at each data point on the dependent variable (Hainmueller and Hazlett, 2014). It exhibits closed-form measures for the pointwise partial derivatives in covariate space. The KRLS method serves to confirm the robust findings. This method contains a mixture of models through which we can determine the marginal effects of the independent variables. It also allows for statistical inference with closed-form expressions and has favourable statistical features under weak assumptions. Using this method, we can directly interpret the model, likewise linear regression, while allowing for more complex interpretations (Sarkodie and Owusu 2020). Finally, this estimator can produce the pointwise partial derivative estimates for each data point in the covariate space, describing the marginal effects of the independent variable, the sustainable development. Therefore, we utilise this machine learning algorithm to check the robustness of the findings obtained from the DARDL simulation approach.

Empirical findings and discussions

Table 1 shows the summary statistics of the data properties. Sustainable development has a mean value of 2.8378 and a standard deviation of 0.7243, delineating a more elevated efficiency level with less fluctuation over time. The average value and standard deviation of trademark innovation and renewable energy consumption (REN) are 8.4758, 4.0284 and 0.7657, 0.3189, respectively, indicating that the efficiency of these variables is higher with slight changeability over the time horizons. The standard deviation of renewable energy consumption (REN) is 0.0563, meaning renewable energy use is more invariant throughout the sample countries. Furthermore, the average values of ICT and GOV are 0.6784 and -0.4403, respectively, indicating that these factors have a higher efficacy level than TDK and REN. However, the standard deviations of ICT and GOV are 2.6295 and 1.9869, respectively, indicating less fluctuation during the study period. Overall, standard deviations appear to be marginal for all the variables, showing the normal distribution of the dataset in Table 2.

After confirming the normal distribution of the dataset, unit root tests using ADF and PP are applied to know the integrating order of the variables (Table 3). The examined outcomes establish a mixed order of integration among the variables, indicating that variables are stationary at both the level and the first difference.

| | Constant and Trend | Constant and Trend PP test (At level) | | |
|-----------|--------------------------------|--|--|--|
| Variables | ADF test (At level) | | | |
| LnSD | -13.784*** | -9.335*** | | |
| LnTDK | -1.564 | -1.807 | | |
| LnICT | 0.967 | 0.284 | | |
| LnREN | 1.383 | 1.830 | | |
| GOV | -0.962 | -1.183 | | |
| | ADF test (At first difference) | PP test (At first difference | | |
| LnSD | -27.748*** | -42.144*** | | |
| LnTDK | -6.855*** | -6.878*** | | |
| LnICT | -2.053** | -2.067** | | |
| LnREN | -5.933*** | -5.946*** | | |
| GOV | -3.966*** | -3.928*** | | |

Table 3. Unit-root analysis

Note: *** and ** indicate 1% and 5% level of significance; Ln indicates natural logarithm.

| Test Statistic | Value | Regressor | No. |
|--------------------------------------|------------|------------|-----|
| F-statistic Critical bounds value | 10.83751 | К | 4 |
| Significance | /(0) Bound | /(1) Bound | |
| 10% | 2.20 | 3.09 | |
| 5% | 2.56 | 3.49 | |
| 2.5% | 2.88 | 3.87 | |
| 1% | 3.29 | 4.37 | |

Table 4. ARDL bounds test with F-statistic

These findings underscore the point of orientation that variables used in both models have a co-integrating relationship. In addition, mixed integrating order among the variables leads to utilising the ARDL bounds testing approach to co-integration.

Before implementing the ARDL-based simulations model, it is required to check the ARDL bounds testing approach to co-integration. The bound testing outcome depends on the computed *F*-statistic value. Table 4 indicates that the calculated *F*statistic value lies above the critical value of the upper bound, which demonstrates the state of the null hypothesis of no co-integrating relationship among the variables. Therefore, it implies that study variables are co-integrated, allowing the DARDL simulations model to estimate short and long-run connections among them.

The empirical findings obtained from the DARDL simulation approach depict that a 1% change in trademark innovation contributes to augmenting sustainable development by 16%, as there is a positive influence of trademark innovation on sustainable development in the long run and a significantly positive impact in the short run (Table 5). Recently, consumers are aware of environmental concerns, and many are willing to purchase environmentally friendly products. The public sector's initiative of integrating the trademark phenomenon has been instrumental in developing buyers' faith in their consumed goods with definite standards. Trademark-induced logos mainly inform buyers of the certification of the products as provided by the authorised organisation, which is primarily acquainted with "certification marks, collective marks, or guarantee marks" (WIPO 2020). These

342 Md. Monirul Islam and Mohammad Tareque

| Variables | Coefficient | Std. Err. | <i>t</i> -statistic | Prob. |
|-------------------------|-------------|-----------|---------------------|-------|
| LnTDK t—1 | 0.1642 | 0.2118 | 0.78 | 0.444 |
| ∆LnTDK | 0.1620* | 0.0945 | 1.71 | 0.097 |
| LnICT t-1 | 0.2777*** | 0.0971 | 2.86 | 0.008 |
| ∆LnICT | 0.0887** | 0.0346 | 2.56 | 0.016 |
| LnREN t-1 | 0.8643 | 0.9675 | 0.89 | 0.379 |
| ΔLnREN | 0.3581* | 0.1847 | 1.94 | 0.062 |
| GOV t-1 | -0.0664* | 0.0389 | -1.71 | 0.098 |
| ΔGOV | 0.01337 | 0.0259 | 0.52 | 0.610 |
| ECT (—1) | -0.98140 | 0.0366 | -26.78 | 0.000 |
| R ² | 0.973 | | | |
| Adjusted R ² | 0.966 | | | |
| No. observations | 39 | | | |
| Simulations | 5000 | | | |
| Prob (F-statistic) | 0.000 | | | |
| DW statistic | 1.895 | | | |

Table 5. The dynamic ARDL simulations analysis

Note: ***, ** and *denote the 1%, 5% and 10% significance levels. The dependent variable is sustainable development (LnSD) and the regressors are trademark innovation (LnTDK), information and communication technology (LnICT), renewable energy (LnREN) and Governance (GOV).

certification symbols are closely associated with the issue of sustainability in production. Thus, public sector innovation has become an ever more focal issue for maintaining the trademark of firms and international economies (Mendonça et al. 2004).

Bangladesh, a country of 165 million people (Islam and Islam, 2021a), has a substantial market for business. This market mechanism has become more operational when the functionality of the market has come under the framework of intellectual property rights (IPR). The common notion is that the IPR instruments, especially trademarks, have significantly changed the Bangladesh market in producing and selling sustainable and environmentally friendly commodities. The public agency, the Department of Patents, Designs and Trademarks (DPDT), provides trademark registration for seven years from the date of application (Somrat, 2018). As one of the public sector's technological innovations, trademarks help people consume sustainable products and save money by purchasing commodities at affordable prices. The study findings are more or less consistent with the earlier studies by Mensah et al. (2019); Sagar and Holdren (2002); Sun et al. (2008); Chuzhi and Xianjin (2008); Fisher-Vanden et al. (2006); Xu et al. (2006) and Islam et al. (2021). These authors highlighted the role of technology innovation (e.g. trademark), which is instrumental to curbing emissions and hence environmental sustainability – the part of sustainable development. Besides, Opoku & Boachie (2020) opined that trademark innovation is the precondition for the sustainable development of any economy. Despite earlier major studies' findings on behalf of this study, a single research done by Wu et al. (2005) found an adverse impact of trademark innovation on environmental sustainability or sustainable development.

The results in Table 5 also show that a 1% change in ICT helps augment sustainable development by 27% and 8% in the long and short run, respectively. Generally, ICT, as a significant innovation outcome of the public sector, is utilised for development in all spheres of the state. It can contribute to innovating business activities and incorporating innovative machinery into business processes. Furthermore, considering sustainability issues, the ICT-based innovation outcome of the public sector helps deal with climatic hazards, environmental decay, cyber-security threats, and other global risks that accelerate prosperity and economic growth on a sustainable basis (Marolla 2018).

The recent aspiration of the Bangladesh government to be an advanced economy by 2041 has emphasised the development of technological and digital sectors. Attaching people with developmental works through technical apparatus is reflected in the public sector's innovation agenda (Islam and Islam, 2021). The country's government intends to bring public sector bodies, organisations, and policy frameworks towards ICT-enabled renovation. They have also incorporated ICT's transformative potentials into "payments, tax collections, procurement, training, human resources, programme design, public deliberation, information management, analytics, legislative drafting, even voting." Besides, the ICT Division has been providing broadband connectivity, ICT training for all pertinent government professionals and service providers, ICT-based healthcare, educational, and infrastructural delivery service, and the Internet of Things (remote sensing and control of connected devices) for the government establishment and environmental management, Public-Private Partnerships (PPPs) for ICT-enabled systems and arrangement of an ICT-based SDG info system (Kalam 2018). These ICT-related innovation outcomes in Bangladesh are conducive to accelerating sustainable development. ICT innovation's significantly positive contribution to the sustainable development of Bangladesh depicted in the study findings is in line with Paul and Uhomoibhi (2012); Latif et al. (2017); Kendall and Dearden (2020); Kostoska and Kocarev (2019) and Jayaprakash and Pillai (2021). These studies explored a substantial nexus between ICT and sustainable development in different countries. Deviated slightly from these studies, Rothe (2020) found both the positive and negative impacts of ICT on sustainable development's social, economic and environmental dimensions.

This study's outcome also illustrates that renewable energy consumption positively impacts the sustainable development of Bangladesh in the long term and the short term. Specifically, a 1% change in renewable energy consumption raises sustainable development by 86% and 35% in the long and short runs, respectively (Table 5). The public policy agenda of different developing countries' governments smoothens the investment employment for local private enterprises and MNCs financing mainly for renewable energy generation. As a result, SHS, biogas, and small hydropower systems have risen in these economies to provide electricity services for rural households at lower costs. Efforts to exploit renewable energy potentials in agriculture, small and medium enterprises (SMEs) and social services are also increasing. However, handling renewable technologies requires experts, new business models, credit facilities for rural enterprises and households, finance for privately owned energy producers, market facilitation to extend sustainable markets and special subsidies to ensure socio-economic benefits (Martinot et al. 2002).

Public policy-relevant decisions are more prone to ensure sustainable energy production and supply for every people in Bangladesh (Karim et al. 2019). The power and energy sector of the country adopted substantial programmes to fulfil the 10% energy demand of the people by generating REs by 2020 (Hasan et al. 2015). This agendum of the public sector has become a reality as the country has contributed 10% of renewable energy to power generation (Islam et al. 2021; Islam and Islam 2021a). Moreover, energy diversification has been an exceptional dimension of Bangladesh's public policy innovation in supplying sufficient electricity and sustaining economic growth. The government has completed the recent fuel diversification process by enlarging its renewable energy industry and satisfying increasing electricity demand. The concerned Ministry's decision in 2008 is welcoming as it took a significant initiative of encouraging public-private investment as part of renewable energy policy. Now, the RE enterprises have replaced fossil fuel-based energy production with renewables-laden energy generation, contributing to the national grid (Khan and Halder 2016). Apart from this, the government of Bangladesh has started a new solar-based energy generation project, the "500 MW Solar Power Mission" to mitigate the augmented demand for energy (Sharif et al. 2018). Thus, renewable energies in Bangladesh have become instrumental in promoting sustainable development, as per our study result. This study's finding is consistent with previous studies by Comakli et al. (2008), Güney (2019), Klepacka (2019), Lee (2019) and Ahmed and Shimada (2019). They established renewable energy resources as a potential element to achieve sustainable development and meet societies' current needs while avoiding heavy dependence on fossil fuels and the depletion of resources for future generations. However, our results contradict Bozkurt and Destek (2015) and Gyamfi et al. (2018). They emphasised the cost of renewables as a significant barrier to achieving the desired level of operation and success of RE technologies for ensuring sustainable development.

The investigated results in Table 5 illustrate that a 1% change in the GOV of Bangladesh helps reduce sustainable development by 6% in the long run and accelerate by 13% in the short run. This finding entails that the long-run effect of GOV is not favourable for Bangladesh's sustainable development, but the GOV stimulates sustainable development for a shorter time. Bangladesh's GOV practice reproduces a changing association among contending interest groups, mainly the controllers of the country's political, economic, administrative, legislative, and regulatory power. These five pillars of public GOV have severely constrained developing and restructuring key institutions, processes and management strategies to direct the country towards a sustainable development path. This incapacity of Bangladesh's public sector leads to hampering the rule of law, property rights and open and accountable provision of public goods, increasing rent-seeking, corruption and risk appropriations (Alam and Teicher 2012).

Also, the precondition for sustainable development is associated with environmental conservation. Bangladesh intends to ensure sustainable development by adopting appropriate policies, systematic procedures, and environmental GOV processes. However, the challenges emanate from public institutions, including "the weak enforcement of rules and regulations, the lack of organisational coordination, responsiveness and responsibility, and the shortfalls in the mobilisation of required resources" (Ahmed 2019), and these kinds of roadblocks cause the adverse effect of GOV mechanism on Bangladesh's sustainable development. The study findings align with Gani (2011) and Stojanović et al. (2016), who established an adverse consequence of the public sector's GOV mechanism on sustainable development. However, the study result is inconsistent with Güney (2019), Boţa-Avram et al. (2018) and Omri and Mabrouk (2020), who explored a

| Tests | p-value | Decision |
|----------------------------------|---------|--|
| Normality test: Jarque-Bera | 0.4284 | Normal distribution of residuals used in the model |
| Serial correlation: LM test | 0.1085 | Absence of autocorrelation issue |
| Breusch–Pagan–Godfrey: ARCH test | 0.5818 | Homoscedastic residuals |
| Ramsey reset test | 0.1574 | Proper specification of the model |

 Table 6. Model diagnostic statistics

favourable impact of GOV in stimulating sustainable development. Many other studies (Ali et al. 2019; Farhani and Ozturk 2015; Hunjra et al. 2020; Ibrahim and Law 2016; Lau et al. 2014; Wawrzyniak and Doryń 2020) considered the performance of GOV as the public sector's institutional quality that hampers environmental sustainability – the dimension of sustainable development. This finding is coherent with our study's findings and incoherent with Salman et al. (2019) and Godil et al. (2020).

The examined results in Table 5 also illustrate that the coefficients of ECT exhibit negative at a 1% significance level as anticipated. The calculated ECT values imply the adjustment speed from short-term uncertainty to long-term stability, 98% in a year. Besides, the calculated R^2 and Adjusted R^2 values express that the study's predictors can interpret the variation of the predicted variable by 99% for this study model. The computed p-values assure the model's goodness of fit as the *F*-statistic value lies at a 1% significance level. Furthermore, the Durbin Watson statistic values include 1.89, i.e. closer to 2, indicating that the study model is autocorrelation-free (Table 5).

The diagnostic tests' outputs are put in Table 6. The Jarque–Bera test checks residuals' normal distribution, demonstrated accordingly in the finding. The LM test shows an expected outcome of the model's autocorrelation-free status. Breusch–Pegan Godfrey: the ARCH test ensures homoscedastic residuals. The DARDL model is rightly identified and confirmed using the Ramsey reset test results. The CUSUM and CUSUM square tests make the stability of the model. The results in Figure 2 confirm the study model's stability as the blue lines denoted by residuals' values and the red lines meant by confidence levels stay within the confidence area at a 5% level of significance (Appendix 1). This circumstance also indicates the ARDL model's stability.

The DARDL simulation plots

The DARDL simulation area plots depict the exact shock of predictors influencing the predicted variables. This study checks 10% positive and negative shocks to regressors (trademark innovation, ICT, renewable energy and GOV) and their influences on the dependent variable, the sustainable development in Bangladesh. The simulation graphs represent the 75%, 90%, and 95% confidence intervals to measure the magnitudes of shocks emanating from the independent variables to the dependent variables at different time horizons. The shocks to public sector innovation outcomes are shown through the DARDL simulations area graphs below:

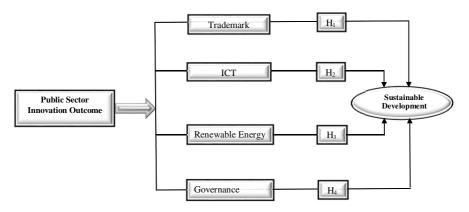


Figure 2 Hypothesised empirical framework for public sector innovation-driven sustainable development.

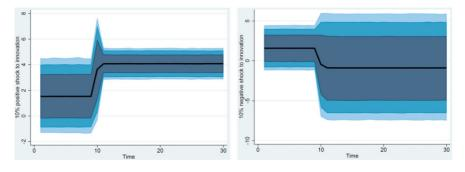


Figure 3 10% (\pm) shock to trademark innovation (LnTDK) on sustainable development (LnSD) produced using the dynamic ARDL simulations area plot. The black line indicates the average predicted value and the blue area from darkest to lightest depicts the 75%, 90%, and 95% confidence intervals.

Figure 3 shows that due to a 10% positive shock to trademark innovation (LnTDK) over the 10 years, sustainable development (LnSD) decreases. Still, it increases over the remaining 20 years, resulting in the positive influence of trademark innovation from 10 to 30 years. On the other hand, the 10% negative shock to trademark innovation (LnTDK) causes to decrease the sustainable development (LnSD) throughout the 30 years in Bangladesh.

Figure 4 depicts that in the initial 10-year period, a 10% positive shock to ICT (LnICT) decreases sustainable development (LnSD). This trend continues but remains reduced and goes towards positive over the rest of the 20 years. On the other hand, a 10% negative ICT shock decreases sustainable development during 30 years, but the decreasing level increases after the 10th-year period.

Figure 5 illuminates that renewable energy (LnREN) with a 10% positive shock almost positively influences sustainable development (LnSD). Contrarily, sustainable development is negatively impacted due to a 10% negative shock to renewable energy, though it remains nearly in the positive zone up to the 10th-year period.

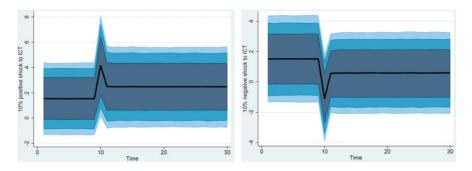


Figure 4 10% (\pm) shock to information and communication technology (LnICT) on sustainable development (LnSD) produced using the dynamic ARDL simulations area plot. The black line indicates the average predicted value and the blue area from darkest to lightest depicts the 75%, 90%, and 95% confidence intervals.

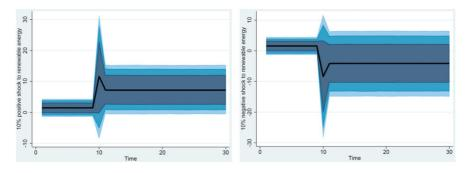


Figure 5 10% (\pm) shock to renewable energy (LnREN) on sustainable development (LnSD) produced using the dynamic ARDL simulations area plot. The black line indicates the average predicted value, and the blue area from darkest to lightest depicts the 75%, 90%, and 95% confidence intervals.

The produced area plot (Figure 6) discloses that 10% of positive and negative shocks to GOV adversely impact sustainable development (LnSD) during the whole forecasted period (30 years) in Bangladesh.

Results of KRLS machine learning algorithm approach

Having documented the results of the DARDL simulation approach, we then analyse the marginal effect of individual regressors (trademark innovation, ICT, renewable energy and GOV) on the predicted indicator, namely sustainable development. This is done by utilising the Kernel-based regularised ordinary least squares (KRLS) machine learning algorithm (Hainmueller and Hazlett 2014; Sarkodie and Owusu 2020). KRLS performs the pointwise derivatives to investigate the causal-effect association between the variables.

Table 7 shows the pointwise derivatives found from the KRLS technique. In this model, public sector innovation outcomes, such as trademark innovation, ICT and renewable energy, positively impact sustainable development at the 1% and 5% levels of significance, respectively. Still, the effect of GOV on sustainable development is insignificant but negative. These findings are similar to the results obtained from

| lnSD | Avg. | SE | t | $P{>} t $ | P-25 | P-50 | P-75 |
|-------------|---------|---------|---------|----------------|---------|---------|--------|
| lnTDK | 0.1379 | 0.0350 | 03.937 | 0.000 | 0.0089 | 0.1263 | 0.2792 |
| lnICT | 0.0171 | 0.0072 | 02.376 | 0.023 | 0.0001 | 0.0196 | 0.0357 |
| lnREN | 0.2167 | 0.0924 | 02.344 | 0.025 | 0.4084 | 0.3141 | 0.0515 |
| GOV | -0.0199 | 0.0188 | -01.057 | 0.298 | -0.0558 | -0.0047 | 0.0053 |
| Diagnostics | | | | | | | |
| Lambda | 3.277 | Sigma | 4.00 | R ² | 0.8698 | Obs. | 40 |
| Tolerance | .04 | Eff. Df | 3.339 | Looloss | 22.52 | | |

Table 7. KRLS using pointwise derivatives

Note: Avg. denotes the average marginal effect; SE outlines standard error; while P-25 shows the first quartile, P-50 denotes the second quartile, and P-75 expresses the third quartile.

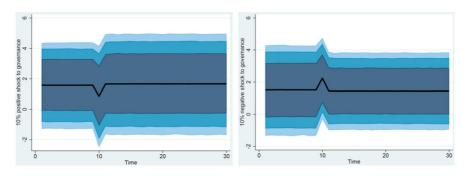


Figure 6 10% (\pm) shock to governance (GOV) on sustainable development (LnSD) produced using the dynamic ARDL simulations area plot. The black line indicates the average predicted value, and the blue area from darkest to lightest depicts the 75%, 90%, and 95% confidence intervals.

the DARDL simulation approach. The model's predictive power value implies that the regressors can explain 86.98% of the variation. The 25th, 50th, and 75th percentiles are noted in the findings to assess the pointwise marginal effects of the regressors on sustainable development utilising derivatives. The marginal effects of trademark innovation, ICT, and renewable energy are 13%, 1.7%, and 21%, respectively, and GOV has an insignificant and negative marginal effect (-1.9%), as per the outcomes found in KRLS (Table 7). The long-term marginal effects of independent variables and how these influence the dependent variable are depicted in Figures 7–10.

Figure 7 depicts that the positive marginal effect of trademark innovation on sustainable development is initially negative. Still, later on, both the positive and negative marginal effects of trademark innovation positively affect sustainable development in Bangladesh.

Figure 8 delineates that ICT's positive marginal effect is shown to be primarily negative on sustainable development. Subsequently, both positive and negative impacts of ICT promote sustainable development in Bangladesh.

Figure 9 shows that renewable energy's negative marginal effect causes sustainable development negatively. However, after the primary level, the sustainable

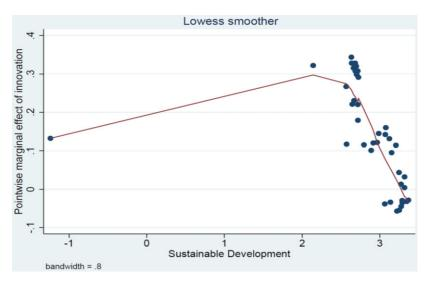


Figure 7 Pointwise marginal effect of trademark innovation.

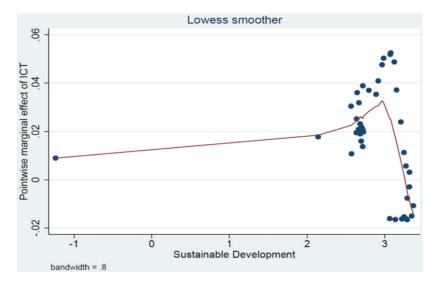


Figure 8 Pointwise marginal effect of ICT.

development of Bangladesh is positively impacted by both the negative and positive marginal effects of renewable energy.

Figure 10 illustrates that the negative marginal effect of GOV is primarily negative on sustainable development. However, the GOV parameter does not hamper Bangladesh's sustainable development over all time horizons based on its positive marginal effect after a certain period.

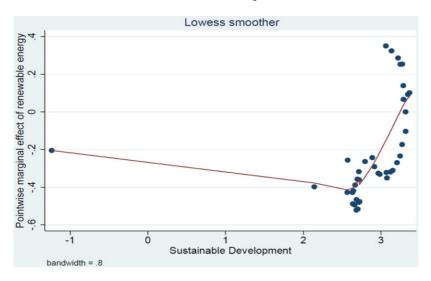


Figure 9 Pointwise marginal effect of renewable energy.

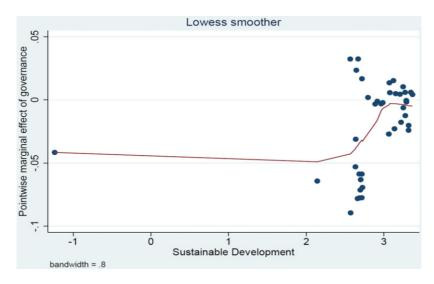


Figure 10 Pointwise marginal effect of governance.

Conclusion and policy implications

Public sector innovation is of no importance if it is not outcome-based in tackling socio-economic problems concerning public health, education, transportation, consumption, and so on (Pratama 2019). Moreover, citizen-friendly public sector policy formulation and implementation ensure sustainability in all spheres of society. Given this, our research scrutinises the role of public sector innovation outcomes, such as trademark innovation, ICT, renewable energy and GOV in the sustainable development of Bangladesh from 1980 to 2019. This research utilises the DARDL simulations, and the KRLS machine learning algorithm approaches to analyse the influencing profiles of public sector innovation outcomes on sustainable development. The findings from the DARDL simulation approach divulge a favourable role of the public sector innovation outcomes except for the GOV phenomenon that adversely affects sustainable development. For robust findings, this study utilises the DARDL simulations area plots and KRLS machine learning technique that establish similar results as found from the DARDL simulations method.

The favourable influencing profiles of public sector innovation outcomes on sustainable development of Bangladesh are primarily associated with the public sector's different development-oriented policy innovations. The 8th Five Year Plan of the Bangladesh government emphasised supporting public institutions and GOV to satisfy the target of SDGs. Besides, the public sector's initiative of "Digital Bangladesh" in 2009 has strengthened the digital transformation of public services. In addition, introducing a "national portal" has been significant innovation in Bangladesh's public sector, whereas e-Service centres have been installed at the District level (WGI 2020). Furthermore, for environmental sustainability, the public sector's renewable energy project output, especially SHS, has been widespread all over the country. Low-income people even consume renewable energy projects' fruits (Karim et al. 2019). Besides, since 2016, Prime Minister's Office adopted a2i Project, including the social innovation cluster, which is still working in its "i-lab" on 250 ideas on innovation technology. Among these 250 innovation ideas, 27 have successfully been executed commercially (Islam et al. 2021).

Although there is a positive role of public sector innovation outcomes in the sustainable development of Bangladesh, strengthening the quality delivery of service based on the strong cooperation between public agencies and stakeholders is required. Besides, it is necessary to transform the monolithic and hierarchical structure of the public sector into a managerially autonomous unit to bring innovation outcomes to the public's doors properly. Thus, public sector innovations might be the catalyst to expedite sustainable development in Bangladesh.

The critical innovation criteria of Bangladesh's public sector include GOV performance. However, unfortunately, Bangladesh's comparative rank in GOV has only moderately improved in three indicators (e.g. control of corruption, the rule of law and political stability and absence of violence/terrorism) – whereas remaining less than par in other focal indicators (e.g. voice and accountability, government effectiveness and regulatory quality) (WGI 2020). Therefore, it is imperative to tackle the GOV issue to place the fruits of the public sector's innovation outcomes to the people's occupation. In this regard, the public sector of Bangladesh needs to develop a strong base of quality institutions that will help strengthen the public sector's inner incremental development and outcome-based service delivery for the people's sake. Overall, the public sector's prudent adoption and implementation of the innovation agenda and cautious dealing with GOV issues under quality institutions are vital to achieving sustainable development in Bangladesh.

Data availability statement. Replication materials are available in the Journal of Public Policy Dataverse at https://doi.org/10.7910/DVN/KNM2GB

Acknowledgements. The authors acknowledge the Bangladesh Institute of Governance and Management (BIGM), Bangladesh, for its support in doing this research work.

Conflict of interest. The authors confirm that the article involves no conflict of interest.

References

- Abhayawansa S, Carol AA, and Cristina N (2021) Accountability and Governance in Pursuit of Sustainable Development Goals: Conceptualising How Governments Create Value. Accounting, Auditing & Accountability Journal, 34(4): 923–945.
- Abrar HS (2020) Adaptability of Technology, Digitisation in Bangladesh's RMG Sector. *The Financial Express*, https://thefinancialexpress.com.bd/views/views/adaptability-of-technology-digitisation-in-bangladeshsrmg-sector-1609425899.
- Agolla JE and Van Lill JB (2013) Public Sector Innovation Drivers: A Process Model. Journal of Social Sciences, 34(2): 165–176.
- Ahmed B (2019) Environmental Governance and Sustainable Development in Bangladesh: Millennium Development Goals and Sustainable Development Goals. Asia Pacific Journal of Public Administration, 41(4): 237–245.
- Ahmed MM and Koji S (2019) The Effect of Renewable Energy Consumption on Sustainable Economic Development: Evidence from Emerging and Developing Economies. *Energies*, 12(15): 2954.
- Ahmed S, Tasbirul MI, Karim MA and Karim NM (2014) Exploitation of Renewable Energy for Sustainable Development and Overcoming Power Crisis in Bangladesh. *Renewable Energy*, 72: 223–235.
- Alam Q and Teicher J (2012) The State of Governance in Bangladesh: The Capture of State Institutions. South Asia: Journal of South Asian Studies, 35(4): 858–884.
- Ali HS, Zeqiraj V, Lin WL, Law SH, Yusop Z, Bare UAA and Chin L (2019) Does Quality Institutions Promote Environmental Quality? Environmental Science and Pollution Research, 26(11): 10446–10456.
- Alińska A, Beata ZF and Aneta K (2018) The Importance of the Public Sector in Sustainable Development in Poland. *Sustainability*, **10**(9): 3278.
- Arrow K, Dasgupta P, Goulder L, Daily G, Ehrlich P, Heal G, Levin S, Mäler KG, Schneider S, Starrett D and Walker B (2004). Are we consuming too much? *Journal of Economic Perspectives*, 18(3): 147–172.
- Arundel A, Carter B and Barry F (2019) Advancing Innovation in the Public Sector: Aligning Innovation Measurement with Policy Goals. *Research Policy*, 48(3): 789–798.
- Benbunan-Fich R, Kevin CD and Kim NA (2020) IT-Enabled Innovation in the Public Sector: Introduction to the Special Issue. European Journal of Information Systems, 29(4): 323–328.
- Bolt K, Mampite M and Michael C (2002) Manual for Calculating Adjusted Net Savings. *Environment Department, World Bank*, 1: 1–23. https://documents.worldbank.org/en/publication/documents-reports/documentdetail/436351468320071776/manual-for-calculating-adjusted-net-savings
- Boţa-Avram C, Adrian G, Paula-Ramona R and Marius DG (2018) The Bidirectional Causality between Country-Level Governance, Economic Growth and Sustainable Development: A Cross-Country Data Analysis. Sustainability, 10(2): 502.
- **Bozkurt C and Akif MD** (2015) Renewable Energy and Sustainable Development Nexus in Selected OECD Countries. *International Journal of Energy Economics and Policy*, **5**(2): 507–514.
- Briggs L (2007) Tackling Wicked Problems: A Public Policy Perspective. Canberra: Australian Government, Commonwealth of Australia.
- **Bugaje IM** (2006) Renewable Energy for Sustainable Development in Africa: A Review. *Renewable and Sustainable Energy Reviews*, **10**(6): 603–612.
- Bugge MM and Carter W (2016) Between Bricolage and Breakthroughs—Framing the Many Faces of Public Sector Innovation. Public Money & Management, 36(4): 281–288.
- Buonocore JJ, Choma E, Villavicencio AH, Spengler JD, Koehler DA, Evans JS, Lelieveld J, Klop P and Sanchez-Pina R (2019) Metrics for the sustainable development goals: renewable energy and transportation. *Palgrave Communications*, 5(1): 1–14.
- Burchart-Korol D, Magdalena P and Kruczek M (2016). Innovative Technologies for Greenhouse Gas Emission Reduction in Steel Production. *Metalurgija*, 55(1): 119–122.

- Canh NP, Christophe S and Su DT (2019) Do Economic Openness and Institutional Quality Influence Patents? Evidence from GMM Systems Estimates. *International Economics*, **157**: 134–169.
- Chon M (2018) Trademark Goodwill and Green Global Value Networks. In Rimmer M. (ed.), Intellectual Property and Clean Energy. Switzerland: Springer, 275–299.
- Chuzhi H and Huang X (2008) Characteristics of Carbon Emission in China and Analysis on Its Cause. China Population, Resources and Environment, 18(3): 38–42.
- **Comakli K, Mehmet K and Bayram S** (2008) Renewable Energy Sources for Sustainable Development in Turkey. *Energy Exploration & Exploitation*, **26**(2): 83–110.
- **Datta SK and Siamul HR** (2016) Sustainable Development Goals and Bangladesh: The Role of Parliament. *International Journal of Development Research*, **6**(7): 8599–8606.
- Dechezleprêtre A, Ralf M and Samuela B (2019) Climate Change Policy, Innovation and Growth. In Fouquet R. (ed.), *Handbook on Green Growth*. Northampton: Edward Elgar Publishing, 217–239.
- **Engle RF and Granger CW** (1987) Co-Integration and Error Correction: Representation, Estimation, and Testing. *Econometrica: Journal of the Econometric Society*, **55**: 251–276.
- Eurostat O (2018) Oslo Manual 2018: Guidelines for Colleting, Reporting and Using Data on Innovation. Organisation for Economic Co-Operation and Development, & Statistical Office of the European Communities. OECD Publishing. Importance of New Technologies, 51: 256.
- Farhani S and Ozturk I (2015) Causal Relationship between CO₂ Emissions, Real GDP, Energy Consumption, Financial Development, Trade Openness, and Urbanization in Tunisia. *Environmental Science and Pollution Research*, 22(20): 15663–15676.
- Fisher-Vanden K, Gary HJ, Ma J and Xu J (2006) Technology Development and Energy Productivity in China. Energy Economics, 28(5–6): 690–705.
- Fuglsang L (2010) Bricolage and Invisible Innovation in Public Service Innovation. Journal of Innovation Economics Management, 1: 67–87.
- Fukuyama F (2013) What Is Governance? Governance, 26(3): 347-368.
- Fukuyama F (2016) Governance: What Do We Know, and How Do We Know It? Annual Review of Political Science, 19: 89–105.
- Gani A (2011) Governance and Growth in Developing Countries. Journal of Economic Issues 45(1): 19-40.
- **Godil DI, Arshian S, Hina A and Kittisak J** (2020) The Dynamic Nonlinear Influence of ICT, Financial Development, and Institutional Quality on CO₂ Emission in Pakistan: New Insights from QARDL Approach. *Environmental Science and Pollution Research*, **27**(19): 24190–24200.
- Goh JM and Alvaro EA (2020) IT Value Creation in Public Sector: How IT-Enabled Capabilities Mitigate Tradeoffs in Public Organisations. *European Journal of Information Systems*, **29**(1): 25–43.
- Greer DF (1979) The Economic Benefits and Costs of Trademarks: Lessons for the Developing Countries. World Development, 7(7): 683–704.
- Güney T (2019) Renewable Energy, Non-Renewable Energy and Sustainable Development. International Journal of Sustainable Development & World Ecology, 26(5): 389–397.
- Gunnarsdóttir I, Brynhildur D, Worrell E and Sigurbjörg S (2020) Review of Indicators for Sustainable Energy Development. *Renewable and Sustainable Energy Reviews*, 133: 110294.
- Gyamfi S, Nana SA, Derkyi E, Asuamah Y, Israel J, Aduako A (2018) Renewable Energy and Sustainable Development. In Kabo-Bah A. and Diji C. J. (eds.), *Sustainable Hydropower in West Africa*. London: Elsevier, 75–94.
- Hainmueller J and Chad H (2014) Kernel Regularized Least Squares: Reducing Misspecification Bias with a Flexible and Interpretable Machine Learning Approach. *Political Analysis*, **22**(2): 143–168.
- Hamilton K and Clemens M (1999) Genuine Savings Rates in Developing Countries. *The World Bank Economic Review*, 13(2): 333–356.
- Hasan M, Aman AT, Shahnewaz S and Ahmed Z (2015) Efficient Hybrid Renewable Energy System for Industrial Sector with On-Grid Time Management. In 2015 3rd International Conference on Green Energy and Technology (ICGET). Dhaka, Bangladesh: IEEE, 1–6.
- Hilty LM and Magda DH (2010) ICT and Sustainable Development. In Berleur J., Hercheui M. D. and Hilty L. M. (eds.), What Kind of Information Society? Governance, Virtuality, Surveillance, Sustainability, Resilience, Vol. 328. Berlin, Heidelberg: Springer, 227–235.
- Hollanders H, Arundel A, Buligescu B, Peter V, Roman L, Simmonds P and Es-Sadki N (2013) European Public Sector Innovation Scoreboard 2013, https://europa.eu.

- Hossain M (2018) Green Finance in Bangladesh: Policies, Institutions, and Challenges. ADBI Working Paper Series (No. 892).
- Hunjra AI, Tayachi T, Chani MI, Verhoeven P and Mehmood A (2020) The Moderating Effect of Institutional Quality on the Financial Development and Environmental Quality Nexus. *Sustainability*, 12(9): 3805.
- **Ibrahim MH and Siong HL** (2016) Institutional Quality and CO₂ Emission–Trade Relations: Evidence from Sub-Saharan Africa. *South African Journal of Economics*, **84**(2): 323–340.
- Iqbal N and Vince D (2014) Rent Seeking Opportunities and Economic Growth in Transitional Economies. Economic Modelling, 37: 16–22.
- IRENA (2018) Innovation Priorities to Transform the Energy System. Abu Dhabi, https://www.irena.org
- Islam MM (2019) Does Good Governance Affect Globalization? A Case of Bangladesh. Journal of Governance, 4(2): 102–123.
- Islam MM, Ali M, Ceh B, Singh S, Khan MK and Dagar V (2022) Renewable and Non-Renewable Energy Consumption Driven Sustainable Development in ASEAN Countries: Do Financial Development and Institutional Quality Matter? *Environmental Science and Pollution Research*, 29(23): 34231–34247.
- Islam MM and Islam MS (2021a) Energy Consumption-Economic Growth Nexus within the Purview of Exogenous and Endogenous Dynamics: Evidence from Bangladesh. OPEC Energy Review, 44(5): 12195.
- Islam MM and Islam MS (2021b) Globalization and Politico-Administrative Factor-Driven Energy-Growth Nexus: A Case of South Asian Economies. *Journal of Public Affairs*, https://onlinelibrary.wiley.com/doi/ 10.1002/pa.2736.
- Islam MM, Islam MM, Ahmed F and Rumana AS (2021) Creative Social Media Use for Covid-19 Prevention in Bangladesh: A Structural Equation Modeling Approach. Social Network Analysis and Mining, 11(1): 1–14.
- Jayaprakash P and Pillai RR (2021) The Role of ICT for Sustainable Development: A Cross-Country Analysis. *The European Journal of Development Research*, **34**(1): 225–247.
- Johansen S (1988) Statistical Analysis of Cointegration Vectors. *Journal of Economic Dynamics and Control*, 12(2–3): 231–254.
- Johansen S and Katarina J (1990) Maximum Likelihood Estimation and Inference on Cointegration—With Applications to the Demand for Money. Oxford Bulletin of Economics and Statistics, 52(2): 169–210.
- Jordan A (2008) The Governance of Sustainable Development: Taking Stock and Looking Forwards. Environment and Planning C: Government and Policy, 26(1): 17–33.
- Jordan S and Philips AQ (2018) Cointegration Testing and Dynamic Simulations of Autoregressive Distributed Lag Models. *The Stata Journal*, **18**(4): 1–22.
- Jordaan SM, Romo-Rabago E, McLeary R, Reidy L, Nazari J and Herremans IM (2017) The Role of Energy Technology Innovation in Reducing Greenhouse Gas Emissions: A Case Study of Canada. *Renewable and Sustainable Energy Reviews*, 78: 1397–1409.
- Juma C and Lee Y (2005) Innovation: Applying Knowledge in Development. London: Earthscan.
- Kalam MA (2018) ICT and the Sustainable Development Goals. *The Independent*, https://m. theindependentbd.com/post/169565.
- Karim ME, Karim R, Islam MT, Muhammad-Sukki F, Bani NA and Muhtazaruddin MN (2019) Renewable Energy for Sustainable Growth and Development: An Evaluation of Law and Policy of Bangladesh. Sustainability, 11(20): 5774.
- Kemp R, Parto S and Gibson RB (2005) Governance for Sustainable Development: Moving from Theory to Practice. International Journal of Sustainable Development, 8(1–2): 12–30.
- Kendall L and Dearden A (2020) The Politics of Co-Design in ICT for Sustainable Development. *CoDesign*, 16(1): 81–95.
- Khan I and Halder PK (2016) Electrical Energy Conservation through Human Behavior Change: Perspective in Bangladesh. International Journal of Renewable Energy Research, 6(1): 43–52.
- Khan, MK, Teng J, Khan MI and Khan MO (2019) Impact of Globalization, Economic Factors and Energy Consumption on CO₂ Emissions in Pakistan. *Science of the Total Environment*, **688**: 424–436.
- Khan Z, Sisi Z and Siqun Y (2019) Environmental Regulations an Option: Asymmetry Effect of Environmental Regulations on Carbon Emissions Using Non-Linear ARDL. *Energy Sources, Part A: Recovery, Utilization, and Environmental Effects*, **41**(2): 137–155.

Khatun F, Bhattacharya D, Rahman M, Moazzem KG, Khan TI, Sabbih MA and Saadat SY (2020) Four Years of SDGs in Bangladesh: Measuring Progress and Charting the Path Forward. Dhaka: Centre for Policy Dialogue.

Kiser JM (2017.) Brandright. Arkansas Law Review, 70: 489.

- Klepacka AM (2019) Significance of Renewable Energy Sources in Sustainable Development. *Roczniki* Annals, **3**(8): 1230–1238.
- Kostoska O and Ljupco K (2019) A Novel ICT Framework for Sustainable Development Goals. Sustainability, 11(7): 1961.
- Landes M and Posner AR (1987) Trademark Law: An Economic Perspective. The Journal of Law and Economics, 30(2): 265–309.
- Latif Z (2017) ICT and Sustainable Development in South Asian Countries. Human Systems Management, 36(4): 353–362.
- Lau, L, Choong C and Yoke-Kee E (2014) Carbon Dioxide Emission, Institutional Quality, and Economic Growth: Empirical Evidence in Malaysia. *Renewable Energy*, 68: 276–281.
- Lee K and Byung M (2015) Green R&D for Eco-Innovation and Its Impact on Carbon Emissions and Firm Performance. *Journal of Cleaner Production*, **108**: 534–542.
- Lee R (2019) Renewable Resources and Sustainable Development. In Leal Filho W. (eds.), Encyclopedia of Sustainability in Higher Education. Cham: Springer, 1385–1393.
- Marolla C (2018) Information and Communication Technology for Sustainable Development. Boca Raton: CRC Press.
- Martinot E, Chaurey A, Lew D, Moreira JR and Wamukonya N (2002) Renewable Energy Markets in Developing Countries. *Annual Review of Energy and the Environment*, **27**(1): 309–348.
- Mc Lennan A and Wendy YN (2004) Quality Governance for Sustainable Development? Progress in Development Studies, 4(4): 279–293.
- Meadowcroft J (2007) Who Is in Charge Here? Governance for Sustainable Development in a Complex World. Journal of Environmental Policy & Planning, 9(3-4): 299–314.
- Mendonça S, Tiago SP and Manuel MG (2004) Trademarks as an Indicator of Innovation and Industrial Change. Research Policy, 33(9): 1385–1404.
- Mensah CN, Long X, Dauda L, Boamah KB and Salman M (2019) Innovation and CO₂ Emissions: The Complimentary Role of Eco-Patent and Trademark in the OECD Economies. *Environmental Science and Pollution Research*, 26(22): 22878–22891.
- Mombeuil C (2020) Institutional Conditions, Sustainable Energy, and the UN Sustainable Development Discourse: A Focus on Haiti. *Journal of Cleaner Production*, **254**: 120153.
- Mondol JD and Nikos K (2013) Overview of Challenges, Prospects, Environmental Impacts and Policies for Renewable Energy and Sustainable Development in Greece. *Renewable and Sustainable Energy Reviews*, 23: 431–442.
- Monkelbaan J (2019) Governance for the Sustainable Development Goals. Singapore: Springer.
- Moulin C and Priscilla B (2001) Routeing Heritage for Tourism: Making Heritage and Cultural Tourism Networks for Socio-Economic Development. *International Journal of Heritage Studies*, 7(3): 237–248.
- Nählinder J and Anna FE (2019) Outcome, Process and Support: Analysing Aspects of Innovation in Public Sector Organizations. *Public Money & Management*, **39**(6): 443–449.
- **Omri A and Mabrouk NB** (2020) Good Governance for Sustainable Development Goals: Getting Ahead of the Pack or Falling Behind? *Environmental Impact Assessment Review*, **83**: 106388.
- **Opoku E, Evans, O and Micheal KB** (2020) The Environmental Impact of Industrialization and Foreign Direct Investment. *Energy Policy*, **137**: 111178.
- **Osborne SP and Louise B** (2011) Innovation, Public Policy and Public Services Delivery in the UK. The Word That Would Be King? *Public Administration*, **89**(4): 1335–1350.
- Østergaard PA, Duic N, Noorollahi Y, Mikulcic H and Kalogirou S (2020). Sustainable Development Using Renewable Energy Technology. *Renewable Energy*, 146: 2430–2437.
- Paul DI and James U (2012) Solar Power Generation for ICT and Sustainable Development in Emerging Economies. Campus-Wide Information Systems, 29(4): 213–225.
- Pesaran MH, Shin Y and Smith RJ (2001) Bounds Testing Approaches to the Analysis of Level Relationships. *Journal of Applied Econometrics*, 16(3): 289–326.

- Poniatowicz M, Dziemianowicz R and Kargol-Wasilu A (2020) Good Governance and Institutional Quality of Public Sector: Theoretical and Empirical Implications. *European Research Studies Journal*, 1(2): 529–556.
- Pratama AB (2019) The Landscape of Public Service Innovation in Indonesia: A Comprehensive Analysis of Its Characteristic and Trend. Innovation & Management Review, 17(1): 25–40.
- Rahman MM (2021) Achieving Sustainable Development Goals of Agenda 2030 in Bangladesh: The Crossroad of the Governance and Performance. *Public Administration and Policy*, 24(2): 195–211.
- Rothe F (2020) Rethinking Positive and Negative Impacts of 'ICT for Development' through the Holistic Lens of the Sustainable Development Goals. *Information Technology for Development*, **26**(4): 653–669.
- Sabbih MA (2018) Implementation Challenges of SDGs Country Study: Bangladesh. In Research-Policy Meeting on Interpreting SDGs for South Asia: In Search of a Regional Framework, Dhaka, Bangladesh, 20 November.
- Sachs J, Kroll C, Lafortune G, Fuller G and Woelm F (2021) Sustainable Development Report 2021. Cambridge: Cambridge University Press.
- Sagar AD and Holdren JP (2002) Assessing the Global Energy Innovation System: Some Key Issues. Energy Policy, 30(6): 465–469.
- Salman M, Xingle L, Lamini D and Claudia NM (2019) The Impact of Institutional Quality on Economic Growth and Carbon Emissions: Evidence from Indonesia, South Korea and Thailand. *Journal of Cleaner Production*, 241: 118331.
- Sarker NI, Yan B, Arifin S and Prodhan AS (2017) Problems and Challenges of Public Administration in Bangladesh: Pathway to Sustainable Development. *International Journal of Public Administration and Policy Research*, 2(1): 8–15.
- Sarkodie SA and Phebe AO (2020) How to Apply the Novel Dynamic ARDL Simulations (Dynardl) and Kernel-Based Regularized Least Squares (Krls). *MethodsX*, 7: 101160.
- Sathaye J, Lucon O, Rahman A, Christensen J, Denton F, Fujino J, Heath G, Mirza M, Rudnick H, Schlaepfer A and Shmakin A (2011). *IPCC Special Report on Renewable Energy Sources and Climate Change Mitigation*. Cambridge: Cambridge University Press.
- Seip M, Carolina C, Meindert F and Ard-Pieter DM (2018) The Timing of Trademark Application in Innovation Processes. *Technovation*, 72: 34–45.
- Sharif SI, Anik AR, Al-Amin M and Bakr SA (2018) The Prospect of Renewable Energy Resources in Bangladesh: A Study to Achieve the National Power Demand. *Energy and Power*, 8(1): 1–6.
- Soeteman-Hernández LG, Sutcliffe HR, Sluijters T, van Geuns J, Noorlander CW and Sips AJ (2021) Modernizing Innovation Governance to Meet Policy Ambitions through Trusted Environments. *NanoImpact*, **21**: 100301.
- Somrat SA (2018) Trademark Governance in Bangladesh. In Farazmand A (ed.), Global Encyclopedia of Public Administration, Public Policy, and Governance. Cham: Springer, 1–19.
- Stathopoulou S, Demetrios P and Dimitris S (2004). Rural Entrepreneurship in Europe: A Research Framework and Agenda. International Journal of Entrepreneurial Behavior & Research, 10(6): 404–425.
- Stefan D, Vasile V, Popa MA, Cristea A, Bunduchi E, Sigmirean C ... and Ciucan-Rus L (2021) Trademark Potential Increase and Entrepreneurship Rural Development: A Case Study of Southern Transylvania, Romania. *PloS One*, **16**(1): e0245044.
- Stiglitz JE (2015) Inequality and Economic Growth. The Political Quarterly, 86: 134-155.
- Stojanović I, Jovo A and Stevan RS (2016) Good Governance as a Tool of Sustainable Development. European Journal of Sustainable Development, 5(4): 558–558.
- Sun Y, Lu Y, Wang T, Ma H and He G (2008) Pattern of Patent-Based Environmental Technology Innovation in China. *Technological Forecasting and Social Change*, 75(7): 1032–1042.
- Suryawanshi K and Narkhede S (2015) Green ICT for Sustainable Development: A Higher Education Perspective. Procedia Computer Science, 70: 701–707.
- Torfing J and Ansell C (2017) Strengthening Political Leadership and Policy Innovation through the Expansion of Collaborative Forms of Governance. *Public Management Review*, **19**(1): 37–54.
- **UNDP** (2020) SDG Implementation Framework: Effective Public Service for SDG Implementation, www. local2030.org.
- Van Z, Jan A and Rob T (2021) Towards Nexus-Based Governance: Defining Interactions between Economic Activities and Sustainable Development Goals (SDGs). *International Journal of Sustainable Development & World Ecology*, 28(3): 210–226.

- Van Zeijl-Rozema A, Cörvers R, Kemp R and Martens P (2008) Governance for Sustainable Development: A Framework. Sustainable Development, 16(6): 410–421.
- Wawrzyniak D and Doryń W (2020) Does the Quality of Institutions Modify the Economic Growth-Carbon Dioxide Emissions Nexus? Evidence from a Group of Emerging and Developing Countries. Economic Research-Ekonomska Istraživanja, 33(1): 124–144.
- WEF (2019) World Economic Forum (WEF): White Paper, Global Technology Governance: A Multi-Stakeholder Approach, www3.weforum.org.
- WGI (2020) Worldwide Governance Indicators: World Bank Publications, https://info.worldbank.org/ governance/wgi/.
- WIPO (2020) World Intellectual Property Day 2020 Innovate for a Green Future: How Trademarks Can Promote Sustainability: World Intellectural Property Organization, https://www.wipo.int/ip-outreach/ en/ipday/2020/articles/sustainable_trademark.html (August 27, 2021).

World Bank (1998) World Development Indicators, 1998. Washington, DC: World Bank.

World Bank (2022) World Development Indicators, https://data.worldbank.org/products/wdi.

- Wu L, Kaneko S and Matsuoka S (2005) Driving Forces behind the Stagnancy of China's Energy-Related CO₂ Emissions from 1996 to 1999: The Relative Importance of Structural Change, Intensity Change and Scale Change. *Energy Policy*, **33**(3): 319–335.
- Xu GQ, Liu Z and Jiang ZH (2006) Decomposition Model and Empirical Study of Carbon Emissions for China, 1995–2004. China Population, Resources and Environment, 16(6): 158–161.

Appendix 1

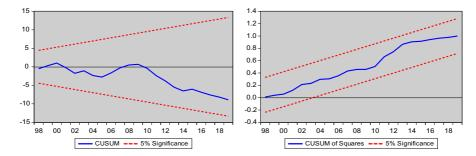


Figure A1. CUSUM and CUSUM squares tests.

Cite this article: Islam MM and Tareque M (2023). Public sector innovation outcome-driven sustainable development in Bangladesh: applying the dynamic autoregressive distributed lag simulations and Kernel-based regularised least square machine learning algorithm approaches. *Journal of Public Policy* **43**, 326–357. https://doi.org/10.1017/S0143814X22000368