
February 1995

The Journal of Laryngology and Otology





Founded in 1887 by Morell Mackenzie & Norris Wolfenden

Edited by NEIL WEIR

Assistant Editors CAROL WENGRAF, RICHARD RAMSDEN, PETER RHŶS EVANS, DAVID PROOPS, VALERIE LUND, HENRY GRANT, ANDREW JONES, GUY KENYON & MICHAEL ROTHERA

Emeritus Advisor in Pathology IMRICH FRIEDMANN

Advisors in Pathology BRIAN MANNERS, CHRISTOPHER MILROY & LESLEY SMALLMAN

Advisor in Audiology LINDA LUXON

Advisors in Radiology GLYN LLOYD & PETER PHELPS

Advisors in Statistics ANTHONY HUGHES & PETER KELLY

Production Editors GILLIAN GOLDFARB & INGA McKENZIE

Vol 109 No 2

The Journal of Laryngology and Otology

(Founded in 1887 by MORELL MACKENZIE and NORRIS WOLFENDEN)

Edited by NEIL WEIR

Assistant Editors CAROL WENGRAF, RICHARD RAMSDEN, PETER RHŶS EVANS, DAVID PROOPS, VALERIE LUND, HENRY GRANT, ANDREW JONES, GUY KENYON & MICHAEL ROTHERA

Production Editors GILLIAN GOLDFARB & INGA McKENZIE

INSTRUCTIONS FOR AUTHORS

1. Original articles which have not been published elsewhere are invited and should be sent to the Editor. They are considered for publication on the understanding that they are contributed to this Journal solely. Reproduction elsewhere, in whole or in part, is not permitted without the previous written consent of the Author and Editor and the customary acknowledgement must be made. Normally an original main article should not exceed 7500 words.

Longer articles or theses will be considered for publication as Supplements, at the expense of the authors or their employing authorities.

2. Manuscripts should be typewritten in duplicate on one side of the paper only (A4 297×210 mm) and double spaced, with wide margins.

Begin each component on a new page in the following sequence: title page, abstract, text, acknowledgements, references, tables and legends

(a) Abstract—This should contain not more than 150 words and include a statement of the problem, the method of study, results and conclusions; a 'summary' section should not be included in the main manuscript.

(b) Key Words—only those appearing as Medical Subject Headings (MeSH) in the supplement to the Index Medicus may be used; where no appropriate word(s) are listed those dictated by common sense/usage should be supplied.

(c) Text—Suggested outline—(1) introduction, (2) materials and methods, (3) results, (4) discussion, (5) conclusion.

(d) Tables are adjuncts to the text and should not repeat material already presented.

(e) Illustrations—Two sets of illustrations, one with each copy of the manuscript, must be submitted and all authors should remember that the single column width is 80mm. One set of illustrations should, therefore, not exceed this width and they should ensure that the essential features are illustrated within this dimension.

Coloured illustrations will be charged to authors, unless a special grant is authorized by the Editor.

Written permission from the publisher must be provided to the Journal in order to republish material with copyright elsewhere and also from the senior author where necessary.

(f) Measurements must be in metric units, with Système Internationale (SI) equivalents given in parentheses.

(g) References—For Journal articles, The Harvard system of recording references should be used, e.g. Green, C. and

Brown, D. (1951) The tonsil problem. *Journal of Laryngology and Otology* **65**: 33–38. A paper written by more than two authors should be abbreviated in the text, e.g. Green *et al.* (1951), but *all* the authors should be given in the list of references. The titles of all Journals should be given without abbreviation. References should be listed in alphabetical order; use of the

Vancouver system will **not** be accepted.

For single-author books, the following style should be used: Green, C. (1951) *The tonsil problem*, 2nd Edition, vol. 1, Headley Brothers Ltd., Ashford, Kent, pp 33–38.

For papers in multi-author books with one or more editors, the reference should include the title of the chapter and the names of the editors, together with the number of the edition as eg: Brown, D. (1951) Examination of the ear. In *Diseases of the* Ear, Nose and Throat. 2nd Edition. (White, A., Black, B., eds.), Headley Brothers Ltd, Ashford, Kent, pp 33-38.

It is most important that authors should verify personally the accuracy of every reference before submitting a paper for publication. The names of authors cited in the References should be given in alphabetical order.

(h) Drugs—The proper names of drugs must be used. One reference can be made to the brand name if it is felt to be impor-

tant to the study.

(i) Meetings—If the manuscript was presented at a meeting, the place where it was held, and the date on which it was read must be included and should appear at the foot of the title page.

(j) Financial disclosures—In the submission letter to the Editor, the authors must list all affiliations with or financial involvement in, organizations or entities with a direct financial interest in the subject matter or material of the research discussed in the manuscript.

(k) Declaration. Each manuscript must be accompanied by a letter of declaration to be signed by each author to confirm that they have seen, read and approve the contribution bearing their name.

(I) Rejections—All manuscripts which are rejected will no longer be returned to the authors. Those submitting papers should, therefore, ensure that they retain at least one copy and the reference numbers, if any, of the illustrations. The only exception to this will be those manuscripts with colour illustrations which will be returned automatically by Surface Mail.

(m) Facsimile (FAX). All authors should send a Facsimile number whenever possible to speed communication; this particularly applies to those outside the United Kingdom. Manuscripts with no visual illustrations (X-rays/pathology) may be sent by

- 3. Page proofs are sent to authors for corrections, which should be kept to a minimum; they must be clearly marked, and no extra matter added. Proofs should be returned within 5 days.
 - 4. Orders for reprints must be sent when returning page proofs, and for this purpose special forms are supplied.
- 5. Editorial communications may be addressed to The Editor, Journal of Laryngology and Otology, c/o Headley Brothers Ltd., The Invicta Press, Ashford, Kent TN24 8HH or sent by FAX (0483 451874).
- 6. The annual subscription is £95.00 Institutions & Libraries US\$190.00; £85.00 Individuals US\$170.00; £45.00 Registrars, Residents and Interns. (Those in training should submit a certificate from The Head of the Department giving details of their appointment; those who qualify must supply their home address for mailing direct). Claims to be made for missing issues within 6 months of each publication date.
 - 7. Single copies of current or back numbers (when available) will be on sale at £12.00 each (including postage).
 - 8. SUPPLEMENTS published at 'irregular' intervals with subscription, available separately on request.
 - 9. All subscriptions, advertising and business communications should be sent to the publishers, or subscription agents.

HEADLEY BROTHERS LTD,

THE INVICTA PRESS, ASHFORD, KENT. © Journal of Laryngology and Otology Ltd., 1995 ISSN 0022-2151

Second class postage paid Rahway, N.J.

Postmaster: Send address corrections to The Journal of Laryngology and Otology, c/o Mercury

Airfreight International Ltd. Inc., 2323 Randolph Avenue, Avenel, N.J. 07001. Frequency of Publication: Monthly.

For Advertisement Rates and Space in this Journal apply to

> The Advertisement Manager

THE JOURNAL OF LARYNGOLOGY AND OTOLOGY

Headley Brothers Limited The Invicta Press Ashford Kent TN24 8HH Tel: (0233) 623131

Fax: (0233) 612345, 641471, 622704

INTERNATIONAL COURSE RECONSTRUCTION OF THE MIDDLE EAR WITH HYDROXYAPATITE IMPLANTS

May 18 & 19 September 14 & 15 **November 23 & 24** 1995

UNIVERSITY HOSPITAL LEIDEN THE NETHERLANDS **ENT-Department**

Course director: Prof.dr. J.J. Grote

This course will deal with the eradication of chronic otitis media and reconstruction of the middle ear with hydroxyapatite implants, live surgery and temporal bone laboratory.

The amount of participants will be limited to 10.

Course fee: fl. 1100,-

Details from: Mrs. M.H. Philippo, University Hospital Leiden, ENT-Department, Building 1H, P.O. Box 9600, 2300 RC LEIDEN, THE NETHERLANDS. Tel: 71-262456/FAX: 71-248124

THE MINTH BRITISH ACADEMIC CONFERENCE IN OTOLARYNGOLOGY

Manchester 9 – 14th July 1995

Master: Mr Andrew W Morrison, FRCS



The next conference will be held in the University of Manchester Institute of Science and Technology. Distinguished invited international contributors will present and discuss recent developments in otolaryngology, head and neck surgery. Main topic sessions will include:

- Sensorineural deafness
- Skull base surgery
- Chronic rhinosinusitis
- Phoniatrics and voice surgery Carcinoma of the larynx
- Controversies in Head and Neck Surgery
- Controversies in Otology
- · Facial plastic surgery

- Otitis media with effusion
- ORS main topic session
- Controversies in Rhinology
- Facial palsy

Instructional Sessions will be held in small seminar groups, and there will be six Mini-Symposia:

Allergy


- Cochlear and osseointegrated implants
- Education and training in ENT Swallowing, aspiration and dysphagia
- Molecular biology and ENT
- Electrophysiology in ENT

There will be temporal bone dissection demonstrations, a continuous programme of video films, and both Scientific and Trade Exhibitions, together with a full social programme for delegates and spouses. Further details and a copy of the Preliminary Notes may be obtained from the Conference Secretary:

Ms Barbara Komoniewska

British Association of Otolaryngologists

The Royal College of Surgeons of England, 35 – 43 Lincoln's Inn Fields, London WC2A 3PN, England Telephone: 071 404 8373 Facsimile: 071 405 0318



MONTHLY ISSUES • SUPPLEMENTS
 PEER REVIEWED • CLINICAL AND RESEARCH
 IMAGING CASE STUDIES • PATHOLOGY CONSULTATIONS
 LETTERS TO THE EDITOR • BOOK REVIEWS

INVEST IN YOURSELF

OFFICIAL JOURNAL OF THE
AMERICAN LARYNGOLOGICAL ASSOCIATION
AMERICAN BRONCHO-ESOPHAGOLOGICAL ASSOCIATION

1995 ANNUAL SUBSCRIPTION RATES

US \bigcirc \$54.00 \bigcirc \$105.00 \bigcirc \$155.00 FOREIGN \bigcirc \$67.00 \bigcirc \$125.00 \bigcirc \$175.00

*Individual, resident, and student subscriptions must be in the individual's name and must be billed to and paid for by the individual.

NEW SUBSCRIBERS RECEIVE 2 ISSUES FREE WITH PAID SUBSCRIPTION



Mail to or call:
ANNALS PUBLISHING CO
4507 LACLEDE AVENUE
ST LOUIS, MISSOURI 63108
(314) 367-4987
FAX (314) 367-4988



Month after Month, Cover to Cover The BEST in Otolaryngology

Laryngoscope FOUNDED IN 1896

J. Gershon Spector, M.D. Editor

10 So. Broadway ● Suite 1401 St. Louis, MO 63102



U.S. \$110.00 per year Outside U.S. \$135.00 per year Institutional Rate: U.S. \$150.00 per year • Outside U.S. \$175.00 per year

J.L.O. (1984) LIMITED Company limited by Guarantee Reg No: 1865175 England

In 1984, The Journal ceased to become a Limited Company with shareholders and instead became a registered charity under the Companies Act, limited by guarantee and without having a share capital. A Memorandum of Association was drawn up and the Association acquired the assets of the Journal of Laryngology and Otology Limited. Former shareholders were invited to become members of the Association and all those who undertook to do so, gave a Guarantee that should the association need to be wound up, they would contribute a sum not exceeding £20.

Annual General Meeting. This is normally held each year in early November, and it is to the Members of the Association that invitations are issued. Any individual paying a full subscription who would like to become a member of the Association is asked to write to the Editor, c/o Headley Brothers, confirming that he or she will make such a guarantee of £20 if the occasion were to arise. Applications for membership may be made at any time. It is hoped that more full subscribers will take up this offer and attend the Annual General Meeting so that there can be a more lively exchange of views between them, and the Editorial staff and publishers.

The Journal of Laryngology and Otology

An international journal founded in 1887.

A leading international journal, published monthly, and containing original scientific articles and clinical records in all fields of Otology, Rhinology and Laryngology.

Distributed by subscription to Surgeons, Consultants and Students throughout the United Kingdom and to many overseas countries.

Note to Advertisers:


Trimmed size: 297×210 mm Type area: 250×170 mm Half-tone screen: 133

For further details please contact:

The Advertisement Manager
The Journal of Laryngology and Otology
Headley Brothers Limited
The Invicta Press
Ashford Kent TN24 8HH
Telephone: 0233 623131

Fax: 0233 612345, 641471 and 622704

VERTIGO CONTROL



NON-SEDATIVE CONTROL

"Aantaa E. Acta Otolaryngol (Slockh) 1991; Suppl.479: 44-47. Presentation A white, flat round tablet imprinted "657" on one face, "DUPHAR" on the reverse, each tablet containing 16mg betahistine dihydrochloride. Available in packs of 84 tablets. Basic NHS price £18.03. PL0512/0088.

Indications Vertigo, tinnitus and hearing loss associated with

Ménière's syndrome Dosage and Administration Adults (including the elderly), s 16/10/6/901.org/10.101 (finding one fable) inner dually, taken preferably with means Maintenance dose: 24-48mg daily. Children: No dosage

recommendations are made for children.

Contra-indications, Warnings, etc. Contra-indications:

Phaeochromocytoma. Precautions: Caution is advised in the treatment of patients with a history of peptic ulcer. Clinical intolerance to Serc in bronchial asthma patients has been shown in a relatively few patients and therefore caution should be exercised when administering betahistine to patients with brevchial asthma. The usual precautions should be observed when

Serc-16

VERTIG

due to Ménière's syndrom

auministering Serc to patients in pregnancy. Side-effects: Relablifew side-effects have been reported, they include gastro-intest upset, (including dyspepsia), headache, skin rash and pruril Legal Category POM.

Further information is available from the Product Licence Holi Duphar Laboratories Limited, Gaters Hill, West End, Southamp So18 3JD. Tel: 0703 472281

A member of the Solvay Group.

Pate of pregnation: header 1904.

Date of preparation: August 1994